

## Meteor

Part No: FW.24.SMA.M

### **Description:**

Meteor 2.4GHz Flexible Whip Monopole Antenna

#### **Features:**

External 2.4GHz Monopole Antenna

Rugged Design for Outdoor Use

Over 70% Efficiency\*

Over 4dBi Peak Gain\*

Robust Inner Steel Core

Antenna height 316mm

SMA(M) Straight Connector

IP65 dust and water-resistant

\*Tested on 30\*30cm Ground Plane

ROHS Compliant



1.	Introduction	3
2.	Specifications	4
3.	Antenna Characteristics	5
4.	Radiation Patterns	8
5.	Mechanical Drawing	11
6.	Packaging	12
	Changelog	13

Taoglas makes no warranties based on the accuracy or completeness of the contents of this document and reserves the right to make changes to specifications and product descriptions at any time without notice. Taoglas reserves all rights to this document and the information contained herein. Reproduction, use or disclosure to third parties without express permission is strictly prohibited.















The FW.24 is a flexible 2.4GHz whip antenna with a SMA(M) connector for outdoor use. It features excellent efficiency (>75%) and high peak gain (>4 dBi) between 2400-2500MHz on a 30\*30cm ground plane.

The antenna was specifically developed for applications such as weather monitoring systems, motion/vibration sensors, pollution monitoring, and border guard monitoring systems.

The FW.24 works in the 2.4 GHz Wi-Fi/Bluetooth/ISM band with high efficiency, meaning that it allows your radio to consume less power than with a lower efficiency antenna when transferring data. The antenna performs at its best while attached to a ground plane with dimensions of at least 30\*30cm.

The whip is made of a flexible inner steel core covered by PE so it is extremely resistant to abrasion and maintains its original shape and RF performance. This rugged design and IP65 rating has been tested by customers to withstand environmental stress and moderate physical shock in the field.

The FW.24.SMA.M 2.4GHz antenna provides a simple solution to any outdoor devices where the FW.24 antenna's rugged design and high efficiency can provide the best value to the application. For example, a module manufacturer may state that the antenna must have less than 2dBi peak gain, but you don't need to select an embedded antenna that has a peak gain of less than 2dBi in free-space. This will give you a less optimized solution. It is better to go for a slightly higher free-space peak gain of 3dBi or more if available. Once that antenna gets integrated into your device, performance will degrade below this 2dBi peak gain due to the effects of GND plane, surrounding components, and device housing. If you want to be absolutely sure, contact Taoglas and we will test. Choosing a Taoglas antenna with a higher peak gain than what is specified by the module manufacturer and enlisting our help will ensure you are getting the best performance possible without exceeding the peak gain limits.

Other connector options are available or custom versions can be made subject to NRE and MOQ. Contact your regional Taoglas office for details.

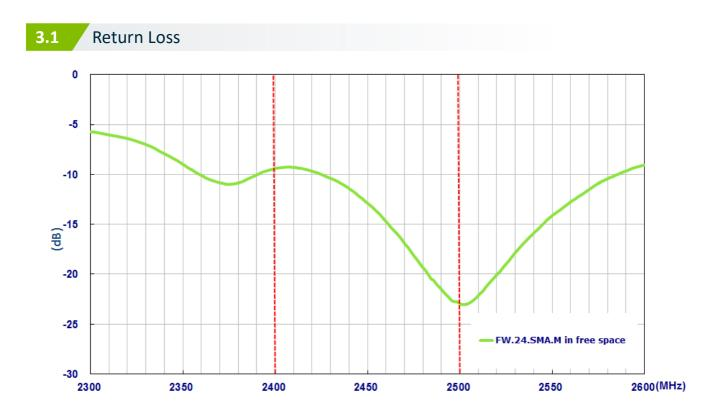


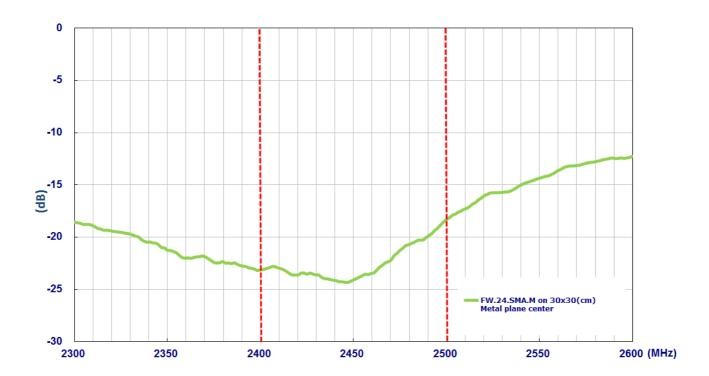
# 2. Specifications

	2.4GHz Wi-Fi		
Frequency	2400~2	<sup>2</sup> 500MHz	
	In free space	On 30x30cm ground	
Efficiency	64.5%	79.3%	
Peak Gain	4.26dBi	4.48dBi	
Return loss	<-6dB	<-10dB	
VSWR	≤3:1	≤ 2:1	
Impedance	5	0Ω	
Polarization	Lin	near	
Radiation Pattern	Omni-D	irectional	
Input Power	2	2 W	
Total Power	10	10 W	
	Mechanical		
Dimensions	Height 3	307 ± 6 mm	
Base Diameter	16 ± 0	0.8 mm	
Whip Diameter	6.2 ±	0.6 mm	
Casing	A	ABS	
Connector	SMA Ma	le Straight	
Weight	46	16.6 g	
Dust and Water Resistance	IF	IP65	
	Environmental		
Temperature Range	nge -40°C to 85°C		
Humidity	Humidity Non-condensing 65°C 95% RH		



# 3. Antenna Characteristics







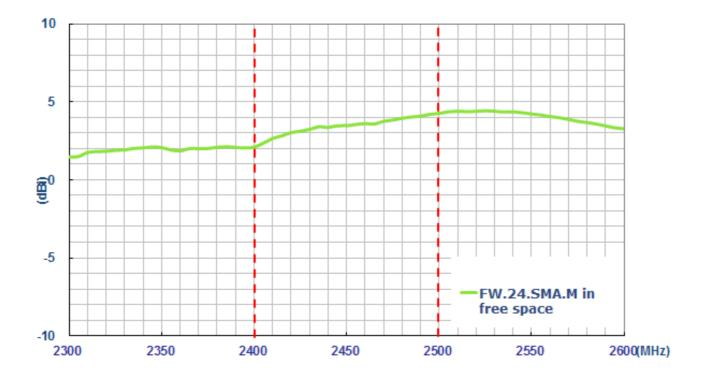
## 3.2 Efficiency

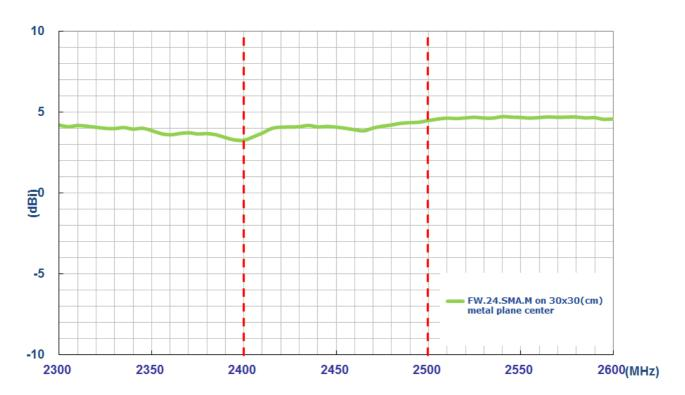






## 3.3 Peak Gain









# 4. Radiation Patterns

## 4.1 Test Setup



Free space

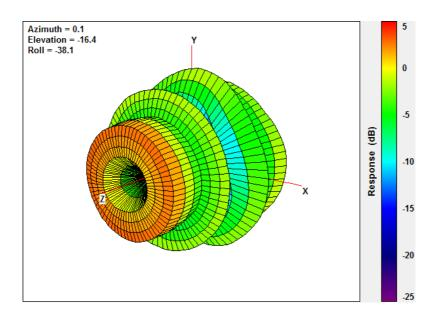


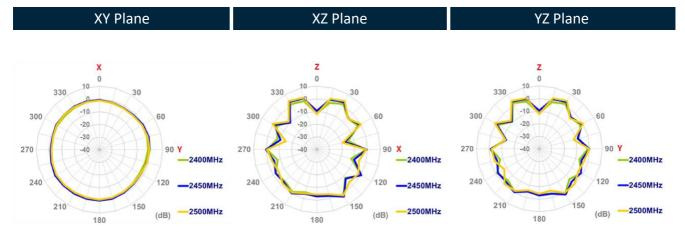
On 30x30 cm ground plane



## 4.2 3D and 2D Radiation Patterns

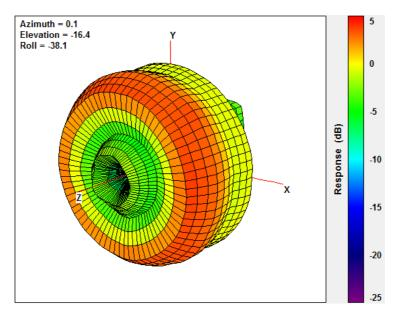
### 3-D Radiation Pattern in free space @2450MHz

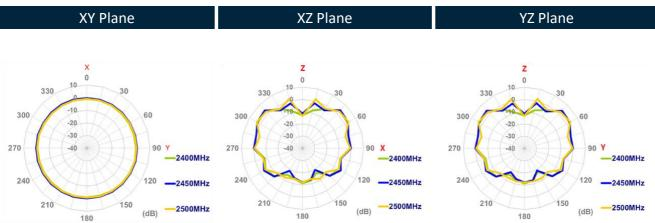






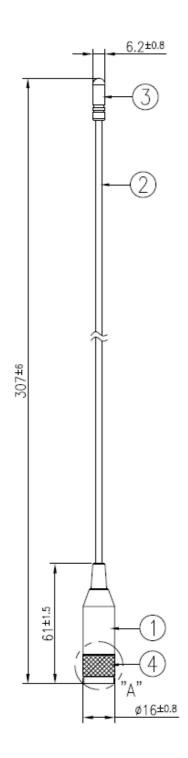
#### 3-D Radiation Pattern on 30cm\*30cm Ground Plane @2450MHz

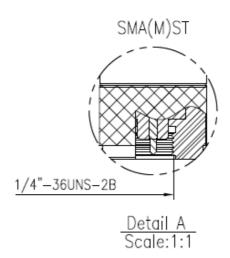






# 5. Mechanical Drawing (Units: mm)





	Name	P/N	Material	Finish	QTY
1	Housing	000116J060000A	ABS	Black	1
2	Flexible Whip	001116J000000A	Steel+PE Jacket	Black	1
3	Cap	000716J000000A	РОМ	Black	1
4	SMA(M)ST	210216J000002A	Brass	Black	1



# 6. Packaging


1pcs FW.24.SMA.M per PE Bag Bag Dimensions - 420\*50mm Weight - 41g

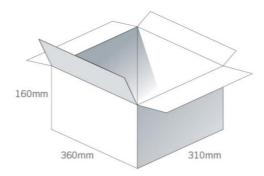
50pcs FW.24.SMA.M per Large PE Bag Bag Dimensions - 520\*370mm Weight - 2.2Kg

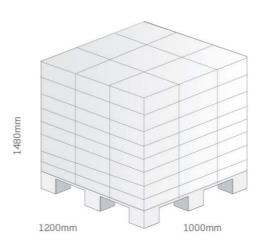
200pcs FW.24.SMA.M per Carton Carton Dimensions - 360\*310\*150mm Weight - 8.4Kg

Pallet Dimensions: 1200\*1000\*1480mm 72 Cartons Per Pallet 9 Cartons Per Layer 8 Layers











#### Changelog for the datasheet

## SPE-17-8-003 - FW.24.SMA.M

Revision: C	
Date:	2019-08-16
Changes:	Updated to new format
Changes Made by:	Dan Cantwell

#### **Previous Revisions**

Revision: B (Current Version)		
Date:	2017-10-19	
Changes:	Changed IP Rating to IP65	
Changes Made by:	Carol Faughnan	
Revision: A (Origina		
Date:	2017-06-01	
Notes:		
Author:	Andrew Wei	



www.taoglas.com

