

Noise suppression filter For power line (Radiation noise suppression) MDF series (for automotive)











# MDF2016 type













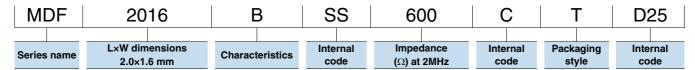
### **FEATURES**

- This product is suitable for radiation noise suppression (30 to 300MHz) for power lines.
- ODC superposition characteristics of good impedance were realized.
- Ocontributes to clearing the requirements of the in-vehicle noise countermeasure standard CISPR25.
- Operating temperature range: -40 to 125°C

#### APPLICATION

O LED lighting, LED headlight, Turn signal, wiper, Motor, Camera module

#### PART NUMBER CONSTRUCTION



## **CHARACTERISTICS SPECIFICATION TABLE**

Impedance [2MHz]		DC resistar	nce	Rated current	Part No.
( $\Omega$ )Typ.	( $\Omega$ )min.	<b>(</b> Ω <b>)</b>	( $\Omega$ )max.	(mA) max.	
12	8	0.12	0.16	1200	MDF2016BSS120CTD25
18	12	0.15	0.20	1100	MDF2016BSS180CTD25
27	18	0.17	0.22	1000	MDF2016BSS270CTD25
42	27	0.23	0.30	850	MDF2016BSS420CTD25
60	39	0.25	0.33	850	MDF2016BSS600CTD25

#### Measurement equipment

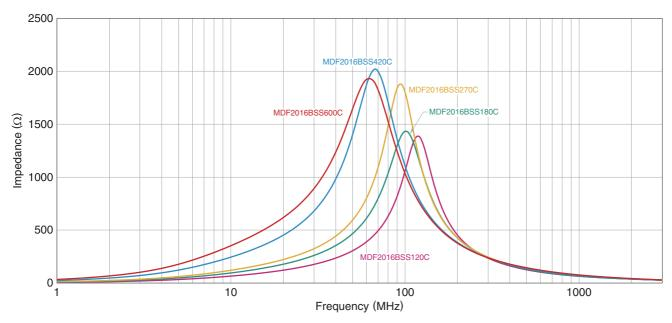
Measurement item	Product No.	Manufacturer
Impedance	E4991A+16192A	Keysight Technologies
DC resistance	Type-7561	Yokogawa

<sup>\*</sup> Equivalent measurement equipment may be used.



# MDF2016 type

#### **Z FREQUENCY CHARACTERISTICS**

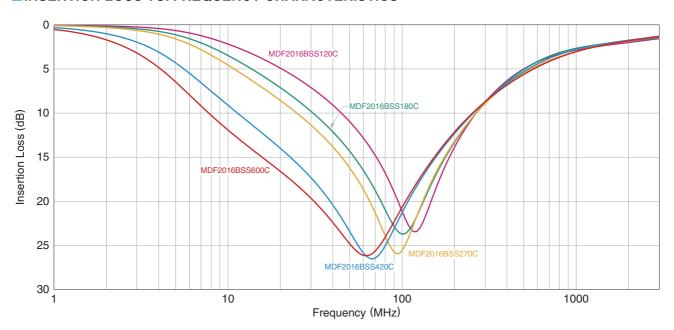


#### Measurement equipment

Product No.	Manufacturer
E4991A+16192A	Kevsight Technologies

<sup>\*</sup> Equivalent measurement equipment may be used.

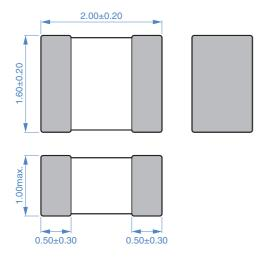
### ■INSERTION LOSS VS. FREQUENCY CHARACTERISTICS





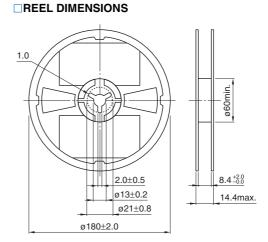
# MDF2016 type

#### **SHAPE & DIMENSIONS**



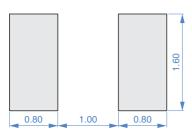
Dimensions in mm

# ■ PACKAGING STYLE



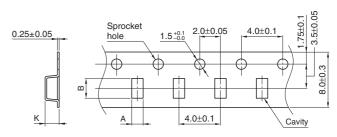
Dimensions in mm

### ■ RECOMMENDED LAND PATTERN



Dimensions in mm

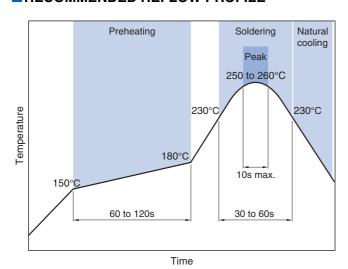
#### **TAPE DIMENSIONS**



Dimensions in mm

Туре	Α	В	K
MDF2016	2.25±0.10	1.85±0.10	1.10±0.10

#### ■ RECOMMENDED REFLOW PROFILE



Taping 200min.

Taping 200min.

Drawing direction 300min.

Dimensions in mm

#### **□PACKAGE QUANTITY**

Package quantity	3,000 pcs/reel

### ■TEMPERATURE RANGE, INDIVIDUAL WEIGHT

Operating temperature range	Storage temperature range*	Individual weight
-40 to +125°C	−40 to +125°C	12 mg

<sup>\*</sup> The storage temperature range is for after the assembly.

# REMINDERS FOR USING THESE PRODUCTS

Before using these products, be sure to request the delivery specifications.

## SAFETY REMINDERS

Please pay sufficient attention to the warnings for safe designing when using this products.

# **⚠** REMINDERS The storage period is less than 12 months. Be sure to follow the storage conditions (temperature: 5 to 40°C, humidity: 10 to 75% RH or less). If the storage period elapses, the soldering of the terminal electrodes may deteriorate. On not use or store in locations where there are conditions such as gas corrosion (salt, acid, alkali, etc.). OBefore soldering, be sure to preheat components. The preheating temperature should be set so that the temperature difference between the solder temperature and chip temperature does not exceed 150°C. Soldering corrections after mounting should be within the range of the conditions determined in the specifications. If overheated, a short circuit, performance deterioration, or lifespan shortening may occur. OWhen embedding a printed circuit board where a chip is mounted to a set, be sure that residual stress is not given to the chip due to the overall distortion of the printed circuit board and partial distortion such as at screw tightening portions. Oself heating (temperature increase) occurs when the power is turned ON, so the tolerance should be sufficient for the set thermal OCarefully lay out the coil for the circuit board design of the non-magnetic shield type. A malfunction may occur due to magnetic interference. Use a wrist band to discharge static electricity in your body through the grounding wire. On not expose the products to magnets or magnetic fields. O Do not use for a purpose outside of the contents regulated in the delivery specifications.

The products described in this catalog are intended to be installed in automobiles or automotive electronic equipment (AV equipment, telecommunications equipment, home appliances, amusement equipment, computer equipment, personal equipment, office equipment, measurement equipment, industrial robots) and to be used in automobiles (including the case where the said automotive product is mounted in a vehicle) or standard applications as general electronic equipment in automotive applications or standard applications as general electronic equipment in automotive applications in accordance with the scope and conditions described in this specification, while the said automotive or general electronic equipment including the said product is intended to be used in the usual operation and usage methods, respectively. Other than automotive or automotive products are not designed or warranted to meet the requirements of the applications listed below, whose performance and/or quality requires a more stringent level of safety or reliability, or whose failure, malfunction or defect could cause serious damage to society, person or property.

Please understand that we are not responsible for any damage or liability caused by use of the products in any of the applications below or for any other use exceeding the range or conditions set forth in this specification sheet.

If you intend to use the products in the applications listed below or if you have special requirements exceeding the range or conditions set forth in this specification, please contact us.

- (1) Aerospace/aviation equipment
- (2) Transportation equipment (electric trains, ships, etc.)
- (3) Medical equipment
- (4) Power-generation control equipment
- (5) Atomic energy-related equipment
- (6) Seabed equipment
- (7) Transportation control equipment

- (8) Public information-processing equipment
- (9) Military equipment
- (10) Electric heating apparatus, burning equipment
- (11) Disaster prevention/crime prevention equipment
- (12) Safety equipment
- (13) Other applications that are not considered general-purpose applications

When designing your equipment even for general-purpose applications, you are kindly requested to take into consideration securing protection circuit/device or providing backup circuits in your equipment.