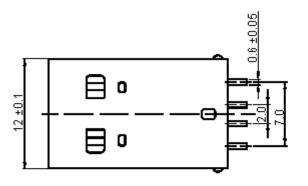
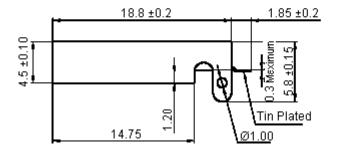


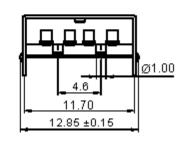
PART NO.

MC32605

REVISIONS								
ECN#	REV	DESCRIPTION	DRAWN	DATE	CHECKD	DATE	APPRVD	DATE
-	Α	RELEASED	Veena	26/02/09	Suresh	26/02/09	Farnell	12/03/09







Dimensions: Millimetres

Specifications:

 $\begin{array}{lll} \text{Current rating} & : 1.0 \text{A ac/dc.} \\ \text{Voltage rating} & : 30 \text{V ac/dc.} \\ \text{Maximum contact resistance} & : 20 \text{m}\Omega. \\ \text{Minimum insulation resistance} & : 1000 \text{M}\Omega. \\ \end{array}$

Withstanding voltage : 750V ac for one minute.

Operating temperature range : -40°C to +105°C.

Materials:

Insulator : High temperature plastic nylon 6T.

Insulator colour : Black.
Contact : Brass.

Plating : Gold plated on contact area tin

plated on solder tails.

RoHS Compliant

Shell : Nickel plating.

Mechanical characteristics:

Insertion force rating : 1.0 to 2.0kg/pc. Withdrawal force rating : 0.8 to 2.0kg/pc.

This data sheet and its contents (the "Information") belong to the Premier Farnell Group (the "Group") or are licensed to it. No licence is granted for the use of it other than for
information purposes in connection with the products to which it relates. No licence
of any intellectual property rights is granted. The Information is subject to change with-
out notice and replaces all data sheets previously supplied. The Information supplied is
believed to be accurate but the Group assumes no responsibility for its accuracy or
completeness, any error in or omission from it or for any use made of it. Users of this
data sheet should check for themselves the Information and the suitability of the prod-
ucts for their purpose and not make any assumptions based on information included or
omitted. Liability for loss or damage resulting from any reliance on the Information or
use of it (including liability resulting from negligence or where the Group was aware of
the possibility of such loss or damage arising) is excluded. This will not operate to limit
or restrict the Group's liability for death or personal injury resulting from its negligence.
SPC MULTICOMP is the registered trademark of the Group. © Premier Farnell plc 2009.

TOLERANCES:	DRAWN BY:	DATE:	
UNLESS OTHERWISE	Veena	26/02/09	
SPECIFIED,	CHECKED BY:	DATE:	
DIMENSIONS ARE FOR REFERENCE	Suresh	26/02/09	
PURPOSES ONLY.	APPROVED BY:	DATE:	
	Farnell	12/03/09	

:	DRAWI	NG TITLE:					
,	USB Plug - Type A, Straight, SMT						
:	SIZE	DWG NO.		M10001947	ELEC	REV	
	Α			10110001947	1696	546-TDS_DWG	Α
:	SCALE: NTS			U.O.M.: mm		SHEET: 1 OF	- 2

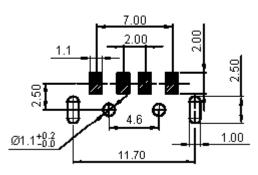


PART NO.

MC32605

REVISIONS								
ECN	# REV	DESCRIPTION	DRAWN	DATE	CHECKD	DATE	APPRVD	DATE
-	А	RELEASED	Veena	26/02/09	Suresh	26/02/09	Farnell	12/03/09

PCB Layout



Dimensions: Millimetres

Part Number Table

Description	Part Number			
Plug, USB, Type A, SMT	MC32605			

http://www.farnell.com

http://www.newark.com

http://www.cpc.co.uk

SHEET: 2 OF 2

This data sheet and its contents (the "Information") belong to the Premier Farnell Group (the "Group") or are licensed to it. No licence is granted for the use of it other than for information purposes in connection with the products to which it relates. No licence of any intellectual property rights is granted. The Information is subject to change without notice and replaces all data sheets previously supplied. The Information supplied is believed to be accurate but the Group assumes no responsibility for its accuracy or completeness, any error in or omission from it or for any use made of it. Users of this data checked by the Chickense of the Information supplied is the lateral to the Chickense of the Information supplied is the Chickense of the Information supplied in the Chickense of the Information supplied is the Chickense of the Information supplied in the Information supplied is the Information supplied in the Information supplied in the Information supplied is the Information supplied in the Information supplied i data sheet should check for themselves the Information and the suitability of the proddata sneet should check for themselves the information and the Sultability of the prod-ucts for their purpose and not make any assumptions based on information included or omitted. Liability for loss or damage resulting from any reliance on the Information or use of it (including liability resulting from negligence or where the Group was aware of the possibility of such loss or damage arising) is excluded. This will not operate to limit or restrict the Group's liability for death or personal injury resulting from its negligence. SPC MULTICOMP is the registered trademark of the Group. © Premier Farnell pic 2009.

UNLESS OTHERWISE SPECIFIED, DIMENSIONS ARE FOR REFERENCE PURPOSES ONLY.

DRAWN BY:	DATE:
Veena	26/02/09
CHECKED BY:	DATE:
Suresh	26/02/09
APPROVED BY:	DATE:
Farnell	12/03/09

SCALE: NTS

DRAW	ING TITLE:					
		USB Plug - Type A, Straight, SMT				
SIZE A	DWG NO.	M10001947		TRONIC FILE 546-TDS_DWG	RE'	

U.O.M.: mm