

Micro Relay K (THT – THR)

- Small power relay
- Limiting continuous current 20A at 85°C
- Low weight
- **■** Low noise operation
- Wave (THT) and reflow (THR/pin-in-paste) solderable versions
- For double version refer to Double Micro Relay K





Typical applications

Door lock, heated front/rear screen, interior lights, seat control, sun roof, window lifter, wiper control.

Contact Data	la di rativa la a d	Minor lood	Decistive find yethyo lead
Typical load	Inductive load	Wiper load	Resistive/inductive load
	V23086-*1*01-A403	V23086-*1*02-A803	V23086-*1*01-A402
Contact arrangement	1 form C, 1 CO	1 form C, 1 CO	1 form A, 1 NO
Rated voltage	12VDC	12VDC	12VDC
Maximum switching voltage	16VDC	16VDC	16VDC
	NO/NC	NO/NC	NO
Rated current ¹⁾	30/25A	30/25A	30A
Limiting continuous current ¹⁾			
23°C	30/25A	30/25A	30A
85°C	20/15A	20/15A	20A
105°C	15/10A	15/10A	15A
125°C	on request	on request	on request
Contact material	silver alloy	silver alloy	silver alloy
Min. contact load ²⁾	1A 5VDC	1A 5VDC	1A 5VDC
Initial voltage drop			
NO contact at 10A, typ./max.	30/300mV	30/300mV	30/300mV
NC contact at 10A, typ./max.	30/300mV	30/300mV	
Operate time ³⁾	typ. 3ms	typ. 3ms	typ. 3ms
Release time ³⁾	typ. 1.5ms	typ. 1.5ms	typ. 1.5ms
Mechanical endurance	>5x10 ⁶ ops.	>5x10 ⁶ ops.	>5x10 ⁶ ops.

Electrical Endurance 12VDC Coil								
Load voltage/	Load type				Load current		On / off ratio	Electrical endurance ⁴⁾
coil voltage				1 form A	1 form C			
				NO	NO	NC		endurance ⁻⁷
	resistive		make	20A			0.12s/4.88s	>1x10 ⁵ ops.
	resistive		break	20A				
14VDC ble	Motor reverse	1 -() //mH	make		25A		0.12s/4.88s	>1x10 ⁵ ops.
	blocked		break		25A			
	Wiper	L=1mH	make		25A	20A	0.12s/4.88s	>1x10 ⁶ ops.
	vviper		break		5A	0A		

All tests performed with cyclic temperature -40 to 85°C

¹⁾ Measured on 70x70x1.5mm epoxy PCB FR4 with 25cm² (double layer 105µm) copper area. Connecting cable cross section 6 mm². Boundary conditions: 180°C coil temperature;130°C solder joint.

²⁾ See Definitions for automotive relays https://relays.te.com/definitions/ and chapter Diagnostics of Relays in our Application Notes at https://relays.te.com/appnotes/

³⁾ Measured at nominal voltage without coil suppression unit. A low resistive suppression device in parallel to the relay coil increases the release time and reduces the lifetime caused by increased erosion and/or higher risk of contact tack welding.

⁴⁾ According Weibull

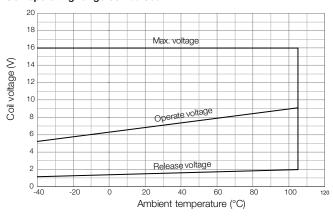


Micro Relay K (THT - THR) (Continued)

Coil Data					
Coil	Rated	Must	Must	Coil	Rated
code	voltage	Operate	Release	resist.	coil
		voltage	voltage	±10%	power
	[VDC]	[VDC]	[VDC]	[Ω]	[W]
001/801	12	6.9	1.50	254	0.57
002/802	12	5.7	1.25	181	0.80

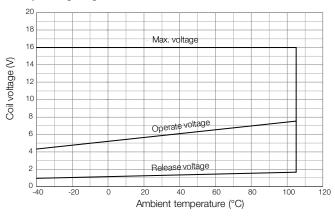
All figures are given for coil without pre-energization, at ambient temperature +23°C.

Coil operating range coil 001/801



Does not take into account the temperature rise due to the contact current

Coil operating range coil 002/802



Does not take into account the temperature rise due to the contact current

Insulation Data	
Initial dielectric strength	
between open contacts	500VAC _{rms}
between contact and coil	500VAC _{rms}
Bottvoori coritact and con	

Other Data					
EU RoHS/ELV compliance	compliant				
Ambient temperature	-40 to +105°C				
Cold storage					
IEC 60068-2-1 (2007-03)	1000h; -40°C				
Dry heat					
IEC 60068-2-2 (2007-07)	1000h; +125°C				
Rapid change of temperature (therr	mal shock),				
IEC 60068-2-14 (2009-01)					
Na	100 cycles, -40°C /+125°C				
Damp heat cyclic,					
IEC 60068-2-30 (1985-08)					
Db, variant 1	6 cycles 25°C/55°C/93%RH				
Category of environmental protection	on				
IEC 61810 (2008-01)	THT: RT III				
	THR: RT II				
Sealing test					
IEC 60068-2-17 (1994-07)	THT: Qc, method 2, 1min, 70°C				
	THR: n.a vented				
Vibration resistance (functional)					
IEC 60068-2-6 (2007-12)	10 to 500Hz, 6g				
sine sweep	No change of switching state >10µs				
Shock resistance (functional) half si	ine				
IEC 60068-2-27 (2008-02)					
open NO contact will not close >	>10µs 6ms, up to 30g ⁵⁾				
Solderability (aging 3: 4h/155°C)					
IEC 60068-2-20 (2008-07)	Ta, method 1, hot dip 5s, 215°C				
Resistance to soldering heat THT	Tb, method 1A, hot dip 10s,				
IEC 60068-2-20 (2008-07)	260°C with thermal screen				
Resistance to soldering heat THR	Tb, method 1A, hot dip 10s,				
IEC 60068-2-58 (2017-07)	260°C; preheating min 130°C				
Terminal type	PCB:THT, THR				
Weight	approx. 4g (0.14oz)				
Storage conditions ⁶⁾	according IEC 60068-1 (2017-07)				
Packaging unit	2000 pcs.				
E) B : : : : : : : : : : : : : : : : : :	1				

⁵⁾ Depending on mounting position: no change in switching state >10µs.

⁶⁾ For general storage and processing recommendations please refer to our Application Notes and especially to Storage in the Definitions or at http://relays.te.com/appnotes/

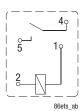


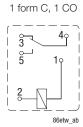
Micro Relay K (THT - THR) (Continued)

Terminal Assignment

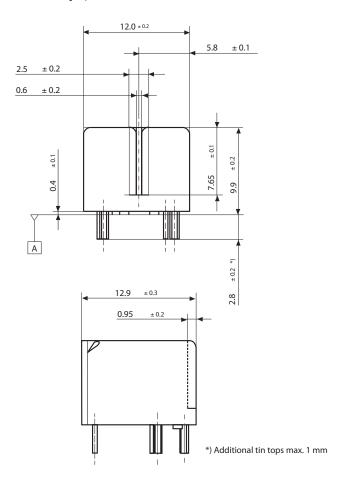
Bottom view on solder pins

1 form A, 1 NO





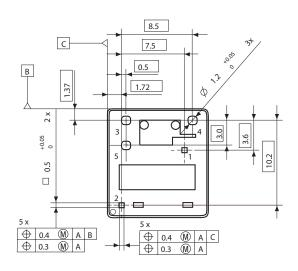
Dimensions Micro Relay K, THT version



*) Additional tin tops max. 1mm

Mounting Hole Layout

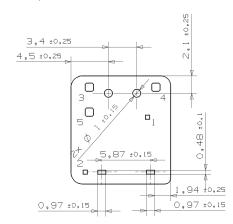
Bottom view on solder pins



Remark: Positional tolerances according to DIN EN ISO 5458

View of Stand-Offs

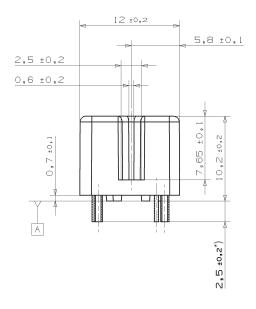
Bottom view on solder pins

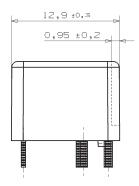




Micro Relay K (THT - THR) (Continued)

Dimensions Micro Relay K, THR version

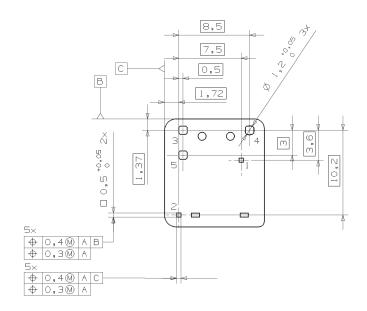




*) Additional tin tops max. 1mm

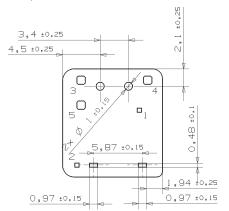
Mounting Hole Layout

Bottom view on solder pins



View of Stand-Offs

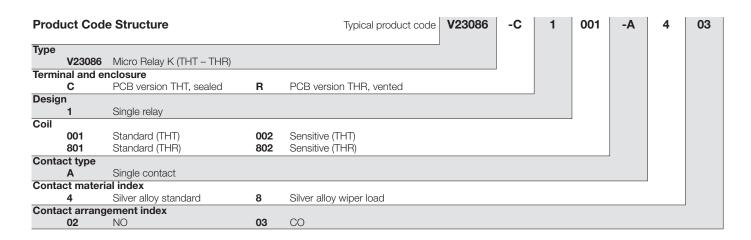
Bottom view on solder pins





Automotive Relays PCB Single Relays

Micro Relay K (THT - THR) (Continued)



Product Code	Version	Design	Coil	Contact	Arrangement	Part Number
V23086-C1001-A402	PCB THT, cleanable	Single	Standard	Single	1 form A, 1 NO	0-1393280-5
V23086-C1001-A403					1 form C, 1 CO	0-1393280-6
V23086-C1002-A803			Sensitive		1 form C, 1 CO	2-1414987-3
V23086-R1801-A402	PCB THR,		Standard		1 form A, 1 NO	2-1904093-2
V23086-R1801-A403	vented				1 form C, 1 CO	6-1414920-0
V23086-R1802-A803			Sensitive		1 form C, 1 CO	7-1414967-8

This list represents the most common types and does not show all variants covered by this datasheet. Other types on request.