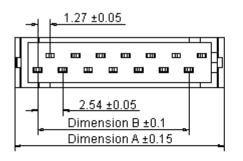
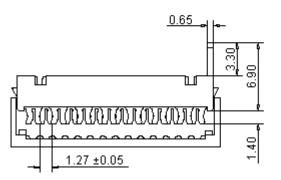


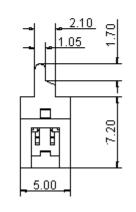
PART NO.

4409A-18

REVISIONS								
ECN #	REV	DESCRIPTION	DRAWN	DATE	CHECKD	DATE	APPRVD	DATE
-	Α	RELEASED	Geetha	24/4/08	Suresh	24/4/08	G. C	09/5/08







Dimensions: Millimetres

## **Specifications:**

Current rating : 1.0A ac/dc. Voltage rating : 30V ac/dc. Maximum contact resistance : 20m ohm. Minimum insulation resistance : 1000M ohm.

Withstanding voltage : 500V ac for one minute. Operating temperature range : -40°C to +105°C.

**Material and Finish** 

Insulator : High tempature plastic.

Contact : Copper alloy. Plating : Selective plated.

### **Engineering Dimension**

Circuits	Dimension A	Dimension B		
18	26.23	20.32		

Dimensions: Millimetres

This data sheet and its contents (the "Information") belong to the Premier Farnell Group (the "Group") or are licensed to it. No licence is granted for the use of it other than for information purposes in connection with the products to which it relates. No licence of any intellectual property rights is granted. The Information is subject to change without notice and replaces all data sheets previously supplied. The Information supplied is believed to be accurate but the Group assumes no responsibility for its accuracy or completeness, any error in or omission from it or for any use made of it. Users of this data sheet should check for themselves the Information and the suitability of the products for their purpose and not make any assumptions based on information included or omitted. Liability for loss or damage resulting from any reliance on the Information or use of it (including liability resulting from negligence or where the Group was aware of the possibility of such loss or damage arising) is excluded. This will not operate to limit or restrict the Group's liability for death or personal injury resulting from its negligence. SPC MULTICOMP is the registered trademark of the Group. @ Premier Farnell plc 2008

**TOLERANCES:** 

UNLESS OTHERWISE SPECIFIED, DIMENSIONS ARE FOR REFERENCE PURPOSES ONLY.

DRAWN BY:	DATE:
Geetha	24/04/08
CHECKED BY:	DATE:
Suresh	24/04/08
APPROVED BY:	DATE:
G.Cook	09/05/08

DRAWING HILE:		NG IIILE:	Male Connector - 18 Way		
	SIZE	DWG NO.	M1000882	ELECTRONIC FILE	

WHU000882 4409\_8\_DWG Α SCALE: NTS U.O.M.: mm SHEET: 1 OF 3

**REV** 

Α

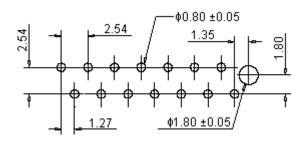


PART NO	PA	RT	NO
---------	----	----	----

4409A-18

REVISIONS				·				
ECN #	REV	DESCRIPTION	DRAWN	DATE	CHECKD	DATE	APPRVD	DATE
-	Α	RELEASED	Geetha	24/4/08	Suresh	24/4/08	G. C	09/5/08

#### **Recommended PCB Layout**




Dimensions: Millimetres

#### **Part Number Table**

Description	Part Number
Connector Male, 18 Way	4409A-18

# **Part Number Explanation:**



This data sheet and its contents (the "Information") belong to the Premier Farnell Group (the "Group") or are licensed to it. No licence is granted for the use of it other than for information purposes in connection with the products to which it relates. No licence of any intellectual property rights is granted. The Information is subject to change without notice and replaces all data sheets previously supplied. The Information supplied is believed to be accurate but the Group assumes no responsibility for its accuracy or completeness, any error in or omission from it or for any use made of it. Users of this data sheet should check for themselves the Information and the suitability of the products for their purpose and not make any assumptions based on information included or omitted. Liability for loss or damage resulting from any reliance on the Information or use of it (including liability resulting from negligence or where the Group was aware of the possibility of such loss or damage arising) is excluded. This will not operate to limit or restrict the Group's liability for death or personal injury resulting from its negligence.

SPC MULTICOMP is the registered trademank of the Group. © Premier Farnell pic 2008.

TOLERANCES:	DRAWN BY:	DATE:
JNLESS OTHERWISE	Geetha	24/04/08
SPECIFIED,	CHECKED BY:	DATE:
DIMENSIONS ARE FOR REFERENCE	Suresh	24/04/08
PURPOSES ONLY.	APPROVED BY:	DATE:
	G.Cook	09/05/08

	DRAWI	NG TITLE:				
	Male Connector - 18 Way				Way	
:	SIZE	DWG NO.	M10000882	ELEC 4409_	REV A	
:	SCAL	E: NTS	U.O.M.: mm		SHEET: 2 OI	= 3