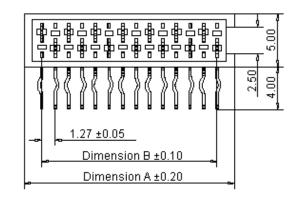
	PART NO.	REVISIONS								
		ECN #	REV	DESCRIPTION	DRAWN	DATE	CHECKD	DATE	APPRVD	DATE
		-	А	RELEASED	Priya	26/4/08	Suresh	26/4/08	G. C	11/5/08



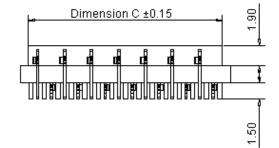
Specifications:

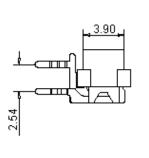
•	
Current rating	: 1.0A ac/dc.
Voltage rating	: 30V ac/dc.
Maximum contact resistance	: 20m ohm.
Minimum insulation resistance	: 1000M ohm.
Withstanding voltage	: 500V ac for one minute.
Operating temperature range	: -40°C to +105°C.
Material and Finish	
Insulator	: High tempature plastic.
Contact	: Copper alloy.
Plating	: Selective plated.

Engineering Dimension

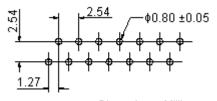
Circuits	Dimension A	Dimension B	Dimension C	
14	19.80	16.51	18.30	

Dimensions : Millimetres





Recommended PCB Layout



Dimensions : Millimetres

Dimensions	5	Millimetres

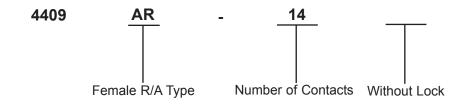
This data sheet and its contents (the "Information") belong to the Premier Farnell Group (the "Group") or are licensed to it. No licence is granted for the use of it other than for	TOLERANCES:	DRAWN BY:	DATE:	DRAWING TITLE:					
information purposes in connection with the products to which it relates. No licence of any intellectual property rights is granted. The Information is subject to change with- out notice and replaces all data sheets previously supplied. The Information supplied is believed to be accurate but the Group assumes no responsibility for its accuracy or completeness, any error in or ornision form it or for any use made of it. Users of this data sheet should check for themselves the Information and the suitability of the prod- ucts for their purpose and not make any assumptions based on information included or	UNLESS OTHERWISE	Priya	26/04/08	Side Entry Socket - 14 Way					
	SPECIFIED, DIMENSIONS ARE FOR REFERENCE	CHECKED BY:	DATE:	SIZE DWG NO.		ELECTRONIC FILE	REV		
		Suresh	26/04/08	Δ	M10000907	4409AP & AR 6 DWG	A		
omitted. Liability for loss or damage resulting from any reliance on the Information or use of it (including liability resulting from negligence or where the Group was aware of the possibility of such loss or damage arising) is excluded. This will not operate to limit	PURPOSES ONLY.	APPROVED BY:	DATE:				<u> </u>		
or restrict the Group's liability for death or personal injury resulting from its negligence. SPC MULTICOMP is the registered trademark of the Group. © Premier Farnell plc 2008.		G.Cook	11/05/08	SCALE: NTS	U.O.M.: mm	SHEET: 1 OF	F 2		

	PART NO.	REVISIONS									
	4409AR-14	ECN #	REV	DESCRIPTION	DRAWN	DATE	CHECKD	DATE	APPRVD	DATE	
		-	А	RELEASED	Priya	26/4/08	Suresh	26/4/08	G. C	11/5/08	

Part Number Table

Description	Part Number
Socket, Side Entry, 14 Way	4409AR-14

Part Number Explanation:



http://www.farnell.com

http://www.newark.com

http://www.cpc.co.uk

Information purposes in connection with the products to which it relates. No licence of any intellectual property rights is granted. The Information is subject to change without notice and replaces all data sheets previously supplied. The Information supplied. The Second Sec	TOLERANCES:	DRAWN BY:	DATE:	DRAWING TITLE:				
	UNLESS OTHERWISE	Priya	26/04/08	Side Entry Socket - 14 Way				
	SPECIFIED, DIMENSIONS ARE FOR REFERENCE PURPOSES ONLY.	CHECKED BY:	DATE:	SIZE DWG NO.		ELECTRONIC FILE	REV	
		Suresh	26/04/08		M10000907	4409AP & AR 6 DWG	Α	
		APPROVED BY:	DATE:					
or restrict the Group's liability for death or personal injury resulting from its negligence. SPC MULTICOMP is the registered trademark of the Group. © Premier Farnell plc 2008.		G.Cook	11/05/08	SCALE: NTS	U.O.M.: mm	SHEET: 2 OF	F 2	