## **─ LCS150 Series**



## 150W CONVECTION COOLED

The LCS series of regulated output convection cooled AC-DC power supplies are designed to provide a cost effective solution for industrial electronics, technology and household applications. Features include output voltage adjustment, a power 'ON' LED, low stand-by power consumption, output short circuit protection, over current and over voltage protection. Applications include auxiliary power sources, security installations, lighting control, smart home or office control systems, ticketing and vending applications.

#### **Features**

- 150W convection cooled
- ITE, industrial & household approvals
- Integrated connector cover
- Class B conducted & radiated emissions
- Input voltage range 85-264VAC
- 300VAC withstand voltage for 5s
- Output voltages from 12V to 48VDC
- Output voltage trim ±10%
- Efficiency to 89%
- Short circuit, overvoltage & overload protection
- Conformal coating option
- -30°C to +70°C operating temperature
- 3 year warranty

#### **Models & Ratings**



### Notes:

- 1. Ripple & noise measured with 20MHz bandwidth and  $47\mu F$  electrolytic capacitor in parallel with  $0.1\mu F$  ceramic capacitor.
- 2. Typical efficiencies measured at 230VAC full load.
- 3. Add suffix -E to model number to specify conformal coating option, MOQ applies, please contact sales.
- 4. Output power rating must not be exceeded.

#### AC-DC POWER SUPPLIES



#### **Applications**









Household Appliances

Industrial Electronics

Robotics

Technology

#### **Dimensions**

6.26" x 3.82" x 1.18" (159.0 x 97.0 x 30.0 mm)

# **Contract Contract** ← LCS150 Series

### Input

Characteristic	Minimum	Typical	Maximum	Units	Notes & Conditions
	85	115/230	264	VAC	Derate output power linearly from 100% at 100VAC to 80% at 85VAC
Input Voltage - Operating	120		370	VDC	Alternative input. Not to be used in addition to AC input. DC input not included in safety approvals, external DC rated fuse required. Derate output power linearly from 100% at 140VDC to 80% at 120VDC
Input Frequency	47	50/60	63	Hz	
Surge Withstand	300VAC for maximum 5s				
Innuit Comment Full Load			4.0	А	115VAC
Input Current - Full Load			2.0		230VAC
No Load Input Power			0.5	W	
Inwish Cumant		30			115VAC cold start at 25°C ambient
Inrush Current		60		А	230VAC cold start at 25°C ambient
Earth Leakage Current			0.75	mA	230VAC/50Hz
Input Protection	T6.3A/250VAC Internal fuse fitted in line				

### Output

Characteristic	Minimum	Typical	Maximum	Units	Notes & Condi	tions
Output Voltage	10.8		52.8	VDC	See Models & I	Ratings table
Initial Set Accuracy		±1		%	Full load	
Voltage Adjustment		±10		%		
Minimum Load	0			А	No minimum lo	pad required
Start Up Delay			200	ms	Full load	
Hald Ha Time		8			115VAC	
Hold Up Time		16		ms	230VAC	
Line Regulation			±0.5	%	100-264VAC, fu	ull load
Load Regulation			±0.5	%	0-100% load	
Transient Response			10	%	Recovery within step	n 1% in less than 5ms for a 50-75% and 75-50% load
Ripple & Noise				mV pk-pk	See Models & I	Ratings table
Over/Undershoot			10	%	Full load, 5ms i	recovery
			16.2	VDC	LCS150US12	
			21.7		LCS150US15	
Overvoltage Protection			33.6		LCS150US24	Cycle input voltage to restart
			48.6		LCS150US36	
			60.0		LCS150US48	
Overload Protection	110		150	%	Nominal outpu	t current, auto recovery
Temperature Coefficient		±0.03		%/°C		
Short Circuit Protection	Continuous	, hiccup with	auto recovery			

# **Contract Contract** ← LCS150 Series

### General

Characteristic	Minimum	Typical	Maximum	Units	Notes & Conditions
Efficiency		88		%	230VAC Full load (see Models & Ratings table)
Isolation: Input to Output	4000			VAC	
Input to Ground	2000			VAC	Class I construction
Output to Ground	1250			VAC	
Switching Frequency		65		kHz	
Power Density			5.5	W/in³	
Mean Time Between Failure	300			khrs	MIL-HDBK-217F, Notice 2 +25°C GB
Weight		0.9 (410)		lb(g)	
Case Material	Aluminium	Aluminium chassis with vented galvanized steel cover			
Conformal Coating Option	Acrylic resi	Acrylic resin, UL94V-0 rated, certified (UL No. E351072), minimum 30µm coating thickness. Add suffix -E to part number			

#### **Environmental**

Characteristic	Minimum	Typical	Maximum	Units	Notes & Conditions
Operating Temperature	-30		+70	°C	See derating curve
Overtemperature Protection	Output disa	abled, auto rec	overy. Tempera	ture measure	ed internally
Storage Temperature	-40		+85	°C	
Cooling	Natural con	Natural convection			
Humidity	5		90	%RH	Non-condensing
Operating Altitude			5000	m	
Shock and Vibration	Tested acco	Tested according to EN60068-2-27, 10 - 500Hz, 5g (1H) for each X,Y and Z plane			

### **EMC: Emissions**

Phenomenon	Standard	Test Level	Notes & Conditions
Conducted	EN55032	Class B	
Radiated	EN55032	Class B	
Harmonic Current	EN61000-3-2	Class A	Less than 80% load

# **Contract Contract** ← LCS150 Series

## **EMC: Immunity**

Phenomenon	Standard	Test Level	Criteria	Notes & Conditions
ESD Immunity	EN61000-4-2	3	Α	Contact ±6kV / Air ±8kV
Radiated Immunity	EN61000-4-3	3	Α	10V/m
EFT	EN61000-4-4	4	Α	±4kV
Surge	EN61000-4-5	Installation class 4	Α	Line to line ±2kV, line to ground ±4kV
Conducted	EN61000-4-6	3	Α	10Vrms
	EN61000-4-11	Dip. 100% (0VAC), 10ms	В	
		Dip. 100% (0VAC), 20ms	В	
Dips		Dip. 60% (88VAC), 200ms	Α	
		Dip. 30% (154VAC), 500ms	Α	
		Dip. 20% (176VAC), 5000ms	Α	
Interruptions		Int. 100% (0VAC), 5000ms	В	

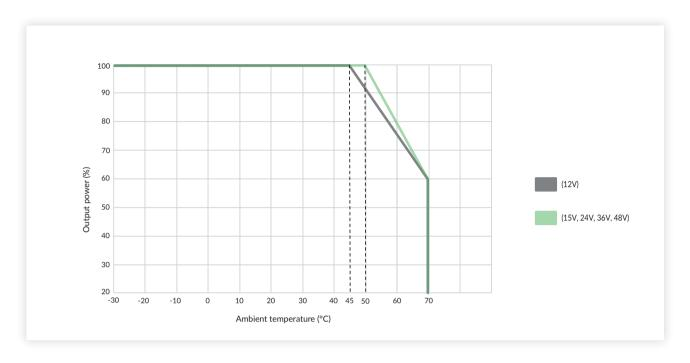
## Safety Approvals

Certification	Standard	Notes & Conditions		
UL	UL62368-1	Information Technology		
EN	EN62368-1, EN60335, EN61558	Information Technology and Household		
CE	Meets all applicable directives			
UKCA	Meets all applicable legislation			

# **─ LCS150 Series**

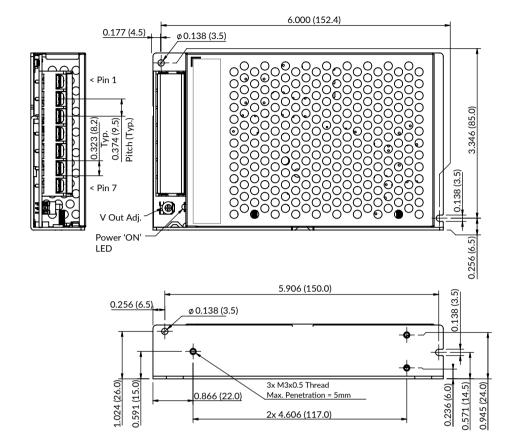
## **Application Notes**

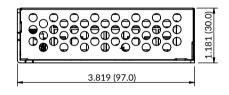
#### **Temperature Derating**

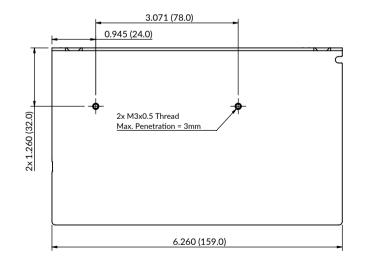


## **─ LCS150 Series**

#### **Mechanical Details**







Pin-Out				
Pin	Function			
1	AC(L)			
2	AC(N)			
3	GND			
4	-Vo			
5	-Vo			
6	+Vo			
7	+Vo			
- /	+Vo			

Connector torque: M4, 0.9Nm

#### Notes:

- 1. All dimensions are in inches (mm).
- 2. Tightening torque: M3, 0.4Nm fixings.
- 3. General tolerances: ±0.039 (±1.00).
- 4. Chassis must be connected to protective earth.