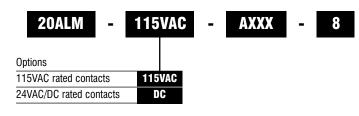
Loop Powered Trip Amplifiers 20ALM



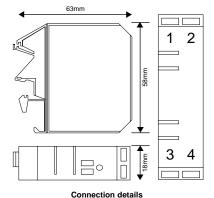
The 20ALM is an input loop powered trip amplifier, deriving its power from the input signal

- High or low alarm option
- Low voltage drop
- Setpoints available on front panel as 0.4 to 2V signal (4 to 20mA)
- LED indication of alarm
- Unique low cost solution

Options and ordering codes



Dimensions (mm)



1. Relay output -ve

2. Relay output +ve

3. Input channel +ve 4. Input channel -ve

Description

The output of the 20ALM is a single pole, normally open, solid state relay which can be configured to close either above or below the adjustable setpoint. The switched output can be connected to any potential within 1kV of the transmitter supply, while transients of 2.5kV can be withstood.

The relay is designed to switch AC or DC.

The trip amplifier is typically used to activate a warning or control system override when a sensor output goes above or below a pre-set limit. Alternatively, the unit can be used for simple on/off control, having a built in switching hysteresis.

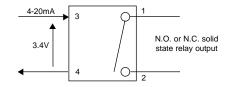
The device is housed in an ultra-compact DIN-Rail mounted enclosure, only 18mm wide.

Recommended operating conditions

Input current	4-20mA	
Relay contact voltage	24Vac/dc or 110Vac	
Relay current (max) 300mA @ 24Vdc – 130mA @ 110Vac		
Output resistance 5Ω (on) 24V type –	24Ω on 110Vac type	

Environmental conditions

Storage temperature	-40-70°C
Operating ambient	0-55°C
Relative humidity	0-90% RH



Specification

Parameter	Min	Тур	Max	Comments
Supply voltage		Loop power		
Supply current	4mA		20mA	
Full scale volt drop		3.4V	3.5V	At 20mA input
Relay type 1 current			315mA	Rated at 24Vdc/ac
Relay type 2 current			130mA	Rated at 110Vac
Output resistance 'ON'			$5\Omega/24\Omega$	24V/110Vac relay type
Setpoint hysteresis		50μA		Other values available
Trip point accuracy			±0.25%	
Temperature coefficient		±100ppm/°C		
Trip point drift		±100ppm/°C		
Relay time response		10ms		
Operating ambient	0°C		55°C	
Relative humidity	0%		90%	
Isolation voltage	1kV			
Surge voltage		2.5kV for 50µS		
Notes	Setpoint is adjusted by 20 t	Setpoint is adjusted by 20 turn potentiometers on the front panel.		

Setpoint can be checked by measuring the 0.4 to 2V (4 to 20mA) voltage on the front panel terminals.

High or low alarm is selectable using internal link.

Closed output contact is indicated by a red LED on the front panel.