

#### AMP-LATCH | AMP-LATCH - NOVO

TE Internal #: 2-215882-0


AMP-LATCH - NOVO, Ribbon Cable Connectors, Wire-to-Board,

20 Position, .1in [2.54mm] Centerline, Insulation Displacement (IDC)

View on TE.com >



Connectors > PCB Connectors > Wire-to-Board Connectors > FFC, FPC & Ribbon Connectors > Ribbon Cable Connectors



Connector System: Wire-to-Board

Number of Positions: 20

Centerline (Pitch): 2.54 mm [ .1 in ]

Termination Method to Wire & Cable: Insulation Displacement (IDC)

Row-to-Row Spacing: 2.54 mm [ .1 in ]

### **Features**

#### Product Type Features

Connector Product Type	Connector Assembly
Connector System	Wire-to-Board
Connector & Housing Type	Receptacle
Connector & Contact Terminates To	Wire & Cable

### **Configuration Features**

Compatible With Wire & Cable Type	Ribbon Cable
Number of Positions	20
Number of Rows	2

#### **Contact Features**

Mating Square Post Dimension	.64 mm[.025 in]
Mating Pin Diameter	.64 mm[.025 in]
Wire Contact Termination Area Plating Thickness	2.54 μm[100 μin]
Wire Contact Termination Area Plating Material	Tin
	30 μin



Contact Mating Area Plating Material	Gold
Contact Current Rating (Max)	1 A

#### **Termination Features**

#### Mechanical Attachment

Mating Alignment Type	Polarization
Mating Retention	Without
Connector Mounting Type	Cable Mount (Free-Hanging)

#### **Housing Features**

Housing Color	Gray
Centerline (Pitch)	2.54 mm[.1 in]

#### **Dimensions**

Row-to-Row Spacing	2.54 mm[.1 in]
--------------------	----------------

## **Usage Conditions**

Operating Temperature Range	-55 – 125 °C[-67 – 257 °F]

### Operation/Application

Circuit Araulication	C: ava a l	
Circuit Application	Signal	

## **Product Compliance**

For compliance documentation, visit the product page on TE.com>

EU RoHS Directive 2011/65/EU	Compliant
EU ELV Directive 2000/53/EC	Compliant
China RoHS 2 Directive MIIT Order No 32, 2016	No Restricted Materials Above Threshold
EU REACH Regulation (EC) No. 1907/2006	Current ECHA Candidate List: JUL 2021 (219) Candidate List Declared Against: JUL 2021 (219) Does not contain REACH SVHC
Halogen Content	Not Low Halogen - contains Br or Cl > 900 ppm.
Solder Process Capability	Not applicable for solder process capability


Product Compliance Disclaimer

This information is provided based on reasonable inquiry of our suppliers and represents our current actual knowledge based on the information they provided. This information is subject to change. The part numbers that TE has identified as




EU RoHS compliant have a maximum concentration of 0.1% by weight in homogenous materials for lead, hexavalent chromium, mercury, PBB, PBDE, DBP, BBP, DEHP, DIBP, and 0.01% for cadmium, or qualify for an exemption to these limits as defined in the Annexes of Directive 2011/65/EU (RoHS2). Finished electrical and electronic equipment products will be CE marked as required by Directive 2011/65/EU. Components may not be CE marked. Additionally, the part numbers that TE has identified as EU ELV compliant have a maximum concentration of 0.1% by weight in homogenous materials for lead, hexavalent chromium, and mercury, and 0.01% for cadmium, or qualify for an exemption to these limits as defined in the Annexes of Directive 2000/53/EC (ELV). Regarding the REACH Regulation, the information TE provides on SVHC in articles for this part number is based on the latest European Chemicals Agency (ECHA) 'Guidance on requirements for substances in articles' posted at this URL: https://echa.europa.eu/guidance-documents/guidance-on-reach

## **Compatible Parts**



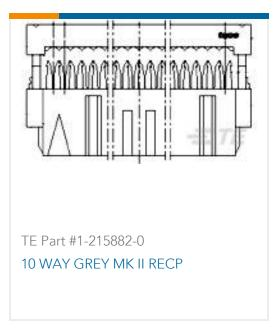
## Also in the Series | AMP-LATCH - NOVO

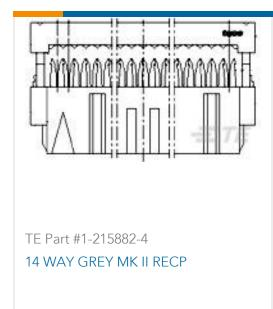


# **Customers Also Bought**

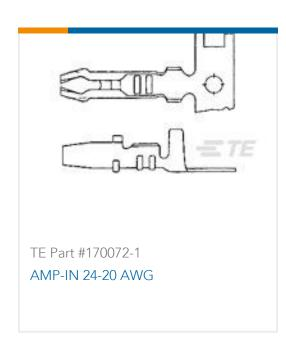


















TE Part #2345573-1 10096646

### **Documents**

### **Product Drawings**

20 WAY GREY MK II RECP

Japanese

#### **CAD Files**

**Customer View Model** 

ENG\_CVM\_CVM\_2-215882-0\_G.2d\_dxf.zip

English

3D PDF

3D

**Customer View Model** 

ENG\_CVM\_CVM\_2-215882-0\_G.3d\_igs.zip

English

**Customer View Model** 

ENG\_CVM\_CVM\_2-215882-0\_G.3d\_stp.zip

English

By downloading the CAD file I accept and agree to the **Terms and Conditions** of use.

## **Product Specifications**

Application of AMP-LATCH, Ribbon Cable Connectors

English

**Application Specification** 

English

**Product Environmental Compliance** 

MD\_2-215882-0\_04022018539\_dmtec

English

AMP-LATCH - NOVO, Ribbon Cable Connectors, Wire-to-Board, 20 Position, .1in [2.54mm] Centerline, Insulation Displacement (IDC)



MD\_2-215882-0\_04022018539\_dmtec

English

Agency Approvals

**UL Report** 

English