		2		V
Y	u	a	e	$\mathbf{\Lambda}$

ı	Р	ı
Р	С	l

10W 5V Snap-in USB Type C Power Supply Receptacle				
Qualtek P/N:				
QKRC-10-05				

1 GENERAL

1.1 Description

- This specification defines the performance characteristics for a class <u>II</u> adapter, single-phase <u>10.0</u> watts. Single output level power supply.
- Simple design philosophy.
- Reliability level of 50K hours MTBF @ 25° C (rated input voltage, and using the BELLCORE SR-332 method).
- DC output voltage must be Safe Extra Low Voltage (SELV) & Limited Power as defined by IEC62368-1.
- The maximum room ambient temperature (T_{mra}), as mentioned in clause B.1.6 and B.2.6 of IEC62368-1, for the external power supply is $\underline{40~^{\circ}C}$.
- Cooling: natural convection.

2 INPUT REQUIREMENTS

2.1 Input Conditions

The supply shall operate over the voltage ranges as follows:

Rated input voltage	100-120Vac	
Operating range	90-132Vac	
Rated input frequency	50/60Hz +/- 3Hz	
Rated input current	0.4A max.	
Power consumption (no-loading)	0.1W max.	
Primary current protection	An adequate internal fuse on the AC input line is provide.	
Configuration	2 Conductor	

2.2 AC Inrush Current

No damage shall be occurred and the input fuse shall not be blown up nominal input voltage full load 25° C cold starts.

3 OUTPUT REQUIREMENTS

3.1	Nominal DC output voltage	+5.0V
3.2	Minimum load current	0.01A
3.3	Rating load current	2.0A
3.4	Peak load current	1
3.5	Rating output power	10.0W
3.6	Line regulation	The line regulation is less than $\pm 5\%$ while measuring at rated load and $\pm 10\%$ of input voltage changing.
3.7	Load regulation	The load regulation for ± 5.0 V is less than $\pm 5\%$, at measured output load from 10% to 100% rated load .

		REVISION:	
PREPARED: R. J. N	APPROVED: L. J. Y	DATE: 2021-11-11	

0	ua	alt	e	k
4		4 I 		



10W 5V Snap-in USB Type C Power Supply Receptacle				
Qualtek P/N:				
QKRC-10-05				

3.8	Peak load regulation	The peak load regulation for <u>+5.0V</u> is less than <u>/</u> , at measured output load			
3.0 Feak load regulation		from 30% to 100% rated load.			
		150 mVp-p			
3.9	Ripple and noise	Add 0.1uF/50V ceramic capacitor and 10uF/50V aluminum electrolytic			
3.9	Mpple and noise	capacitor across the output terminal. Measured with 20MHz Bandwidth			
		Oscilloscope.			
3.10	Switching efficiency	<u>78.7%</u> minimum			
3.10	Switching eniciency	115V/60Hz, output current from 100%, 75%, 50%, 25%.			
3.11	Turn on delay time	3000 mS max at nominal input AC voltage and full load			
3.12	Rise time	The supply shall have a start-up rise time of less than 20mS to rise to within			
3.12	Rise time	regulation limits for all DC outputs.			
3.13	Hold up time	8 mS minimum at nominal input 100Vac minimum voltage and full load.			
3.14	Output over-shoot	Less than <u>10%</u> of nominal voltage value			
3.15	LED indication function				
3.16	Protection function				
		The adapter shall not be damaged by short the DC output to Ground. The			
	Short-circuit protection	adapter shall resume normal operation when a short circuited fault condition			
		is removed.			
	Over current protection	The output shall be protected against the over current conditions.			

4 MECHANICAL

4.1 Enclosure and Layout

Plastic case: <u>UL94V-0</u>
Weight: <u>/g (Max.)</u>

Dimensions: <u>27.0x27.0x25.0</u>mm

Color : <u>Black</u>

4.2 Input and Output Configuration

Input pin: International Pin
Output connector : DC plug type: Type-C

Polarity: /_

		REVISION:	
PREPARED: R. J. N	APPROVED: L. J. Y	DATE: 2021-11-11	

		a	It	e	k
Y	u	u		U	N



10W 5V Snap-in USB Type C Power Supply Receptacle				
Qualtek P/N:				
QKRC-10-05				

5 REGULATORY COMPLIANCE

5.1 Safety Requirements and Certification

5.1.1 Regulatory Standard

The power supply shall complied the following international regulatory standards

Approval	Country	Standard
UL	USA	UL 62368-1
CUL	Canada	CSA C22.2 NO.62368-1

5.1.2 Additional Safety Requirements

- Dielectric Withstand Voltage, Primary(input AC short)-to-Secondary(output DC short): 3000Vac, 5m A, 1 minute.
- © Insulation Resistance, Input to output: 10MΩ(MIN.) at 500VDC.
- © Reinforced insulation system, Primary-to-Ground and Primary-to-Secondary.
- The leakage current shall not exceed <u>0.25mA</u>.

6 ENVIRONMENTAL REQUIREMENTS

6.1 Temperature

○ Operating: $0^{\circ}\text{C} + 40^{\circ}\text{C}$ ○ Non-Operating: $-25^{\circ}\text{C} + 70^{\circ}\text{C}$

6.2 Humidity

Operating: 10%~90% (Non Condensing)Non-Operating: 10%~90% (Non Condensing)

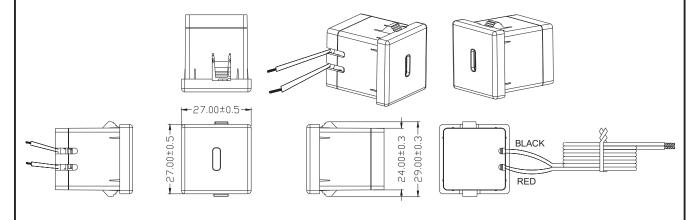
		REVISION:	
PREPARED: R. J. N	APPROVED: L. J. Y	DATE: 2021-11-11	

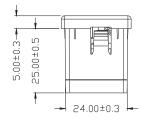
Qualtek PC



10W 5V Snap-in USB Type C Power Supply Receptacle				
Qualtek P/N:				
QKRC-10-05				

APPEARANCE DRAWING: (Unit: mm)





NOTE: 1. Case cover & chassis material:

PC: **BLACK**

2. AC PIN MATERIAL: BRASS (NI PLATED)

3. Panel Thickness: 0.8~1.8mm

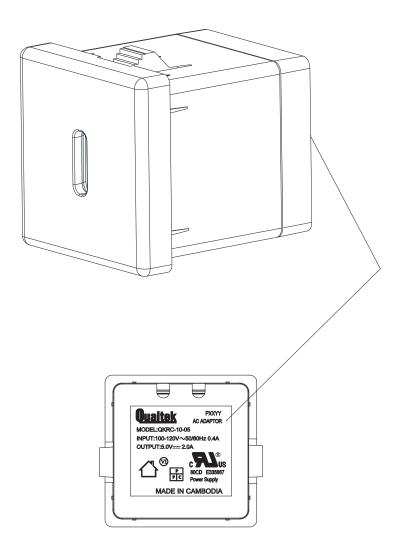
		REVISION:		
PREPARED: R. J. N	APPROVED: L. J. Y	DATE: 2021-11-11		

Qualtek

Р		
Р	С	

10W 5V Snap-in USB Type C Power Supply Receptacle			
Qualtek P/N:			
QKRC-10-05			

8 NAME PLATE:



Date code(PXXYY: P=PAHS+REACH+ROHS, XX=Week, YY=Year)

		REVISION:	
PREPARED: R. J. N	APPROVED: L. J. Y	DATE: 2021-11-11	

	110	Ite	
Ų	ua	ILG	Λ

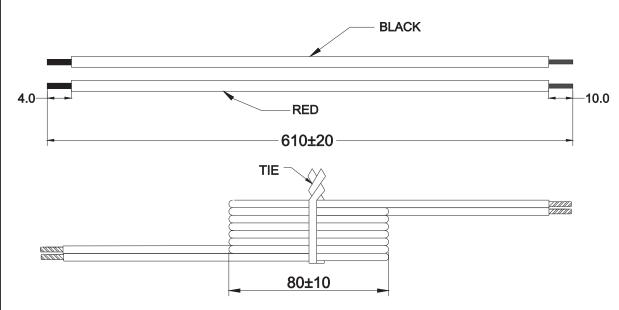


10W 5V Snap-in USB Type C Power Supply Receptacle

Qualtek P/N:

QKRC-10-05

9 AC Cable



Note: (unit:mm)

Wire type: VW-1 125°C 300V UL3266 L=610mm 22AWG BLACK+RED

		REVISION:	
PREPARED: R. J. N	APPROVED: L. J. Y	DATE: 2021-11-11	