Cartridge Fuses





JCASE® Cartridge Fuses

JCASE® Cartridge Fuses Rated 32V

The JCASE® is a cartridge style fuse with female terminal design. JCASE® provides both increased time delay and low voltage drop to protect high current circuits. JCASE® has the ability to handle inrush currents.

Specifications

Voltage Rating: 32 VDC
Interrupting Rating: 1000A @ 32 VDC
Recommended Environmental Temperature: -40°C to + 125°C

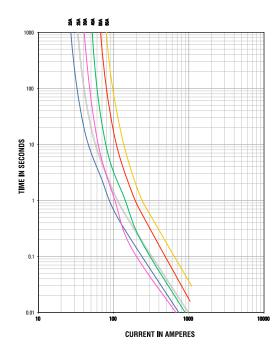
Housing Material: PA66-GF13 (U.L. 94 Flammability rating — HB)
Housing Material (60A): PA66-GF13HS (U.L. 94 Flammability rating — HB)

Cover Material: PC (U.L. 94 Flammability rating — HB)





Time-Current Characteristic Curves



Ordering Information

Part Number	Rating	Package Size		
0495xxx.ZXA	20 - 60	2200		
0495xxx.UXA	20 - 60	500		
0495xxx.TXA	20 - 60	10		

Time-Current Characteristics

% of Rating	Opening Time Min / Max (s)			
110	360,000 / ∞			
135	60 / 1800			
200	4 / 60			
350	0.2 / 7			
600	0.04 / 1			

Ratings

Part Number	Current Rating (A)	Housing Material Color	Test Cable Size (mm²)	Typ. Voltage Drop (mV)	Typ. Cold Resistance (m Ω)	Typ. I ² t (A ² s)
0495020_	20		4	106	4.29	1,700
0495025_	25		4	101	3.28	3,200
0495030_	30		4	91	2.12	1,500
0495040_	40		4	87	1.30	3,700
0495050_	50		6	88	0.99	8,800
0495060_	60		6	87	0.76	19,500

The typical l^2t is an average value calculated from the breaking capacity tests by using the melting time before the arcing occurs.

REV 07272021

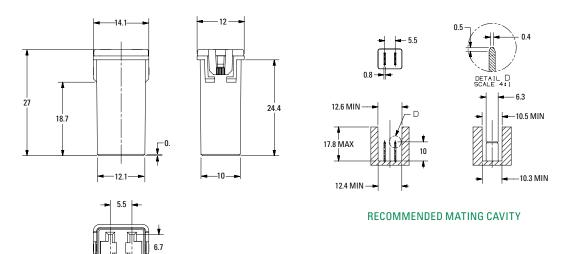
Cartridge Fuses



JCASE® Cartridge Fuses Rated 32V

Dimensions

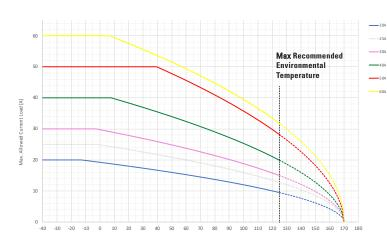
Dimensions in mm for reference only. See outline drawing for dimensions and tolerances.



Typical Derating of Fuse Melting Element

Temperature Security Margin is 20%

Please contact Littelfuse® for Details Regarding Derating Test Set-Up.



Temperature Table

	max. allowed current load [A] at ambient temperature (typical derating)						
	-40°C	0°C	20°C	65°C	85°C	110°C	125°C
20A	20	20	20	17	15	12	10
25A	25	25	25	20	18	15	13
30A	30	30	30	28	25	21	18
40A	40	40	40	37	33	27	23
50A	50	50	49	40	36	29	25
60A	60	60	60	51	46	38	33

Derating curves may change depending on the final condition of the application (terminals characteristics, wire size etc..). Please ask Littelfuse for more information.

REV 07272021

Littelfuse* products are not designed for, and shall not be used for, any purpose (including, without limitation, automotive, military, aerospace, medical, life-sustaining or nuclear facility applications, devices intended for surgical implant into the body, or any other application in which the failure or lack of desired operation of the product may result in personal injury, death, or property damage) other than those expressly set forth in applicable Littelfuse product documentation. Warranties granted by Littelfuse shall not be liable for any claims or damages arising out of products used in applications not expressly intended by Littelfuse as set forth in applicable Littelfuse products used in applications not expressly intended by Littelfuse as set forth in applicable Littelfuse products used in applications not expressly intended by Littelfuse as set forth in applicable Littelfuse products used in applications not expressly intended by Littelfuse as set forth in applicable Littelfuse products used in applications not expressly intended by Littelfuse are set forth in applicable Littelfuse products used in applications not expressly intended by Littelfuse are set forth in applicable Littelfuse.

littelfuse.com