

Series: Tri Band Whip Patent Pending TECHNICAL DATA SHEET

Description: NMO, Tri Band 150-174/430-520/750-870MHz

## PART NUMBER: NMO150/450/758

### **Features:**

- · Omnidirectional antenna
- Tri Band Monopole:
- VHF:150-174 MHz
- UHF: 430-520 MHz
- 7/800: 750-870 MHz
- Flexible Spring, Impact Resistant
- Connector NMO (Pogo contact)
- IP67
- RoHS Compliant

# **Applications:**

- Motorola APX-8500
- · Harris Unity mobile

"Recommended pairing: NMOKHFUDQMAI NMO cable with QMA Installed NMOKHFUDQMA NMO cable with Crimp QMA NMOMMRDSQMA NMO Mag mount assy w/ QMA."



### Issue: 1909

In the effort to improve our products, we reserve the right to make changes judged to be necessary. CONFIDENTIAL AND PROPRIETARY INFORMATION

This document contains confidential and proprietary information of Pulse Electronics, Inc. (Pulse) and is protected by copyright, trade secret and other state and federal laws. Its receipt or possession does not convey any rights to reproduce, disclose its contents, or to manufacture, use or sell anything it may describe. Reproduction, disclosure or use without specific written authorization of Pulse is strictly forbidden. For more information:

Pulse Worldwide Headquarters 15255 Innovation Drive #100 San Diego, CA 92128 USA Tel:1-858-674-8100 Pulse/Larsen Antennas 18110 SE 34<sup>th</sup> St Bldg 2 Suite 250 Vancouver, WA 98683 USA Tel: 1-360-944-7551 Europe Headquarters Pulse GmbH & Do, KG Zeppelinstrasse 15 Herrenberg, Germany Tel: 49 7032 7806 0 Pulse (Suzhou) Wireless Products Co, Inc. 99 Huo Ju Road(#29 Bldg,4<sup>th</sup> Phase Suzhou New District Jiangsu Province, Suzhou 215009 PR China Tel: 86 512 6807 9998



1



Series: Tri Band Whip Patent Pending TECHNICAL DATA SHEET

Description: NMO, Tri Band 150-174/430-520/750-870MHz

## PART NUMBER: NMO150/450/758

## **ELECTRICAL SPECIFICATIONS**

Antenna type	Tri Band Monopole, Measured on
	Ø52" (1.32m) Ground plane
Frequency	150-174/430-520/750-870 MHz
Nominal Impedance	50 Ω
VSWR	VHF: 150-165 MHz <2:1
	VHF: 165-174 MHz <2.5:1
	UHF: 430-490 MHz <2:1
	UHF: 490-520 MHz <2.5:1
	7/800: 750-870 MHz <2:1
Gain	0/5/4 dBi
Efficiency	60/70/70 %
Radiation Pattern	Omni
Polarization	Vertical
Power withstanding	100 W
Connector type	NMO (Pogo contact)
MECHANICAL SPECIFICATIONS	
Color/Material	Black / S.S Whip
Weight	205 g
Overall Length	452.5 mm

### **ENVIRONMENTAL SPECIFICATIONS**

Operating temperature RoHS Compliant -40 ~ +85° C Yes

Issue: 1909

In the effort to improve our products, we reserve the right to make changes judged to be necessary.

CONFIDENTIAL AND PROPRIETARY INFORMATION

This document contains confidential and proprietary information of Pulse Electronics, Inc. (Pulse) and is protected by copyright, trade secret and other state and federal laws. Its receipt or possession does not convey any rights to reproduce, disclose its contents, or to manufacture, use or sell anything it may describe. Reproduction, disclosure or use without specific written authorization of Pulse is strictly forbidden.



2

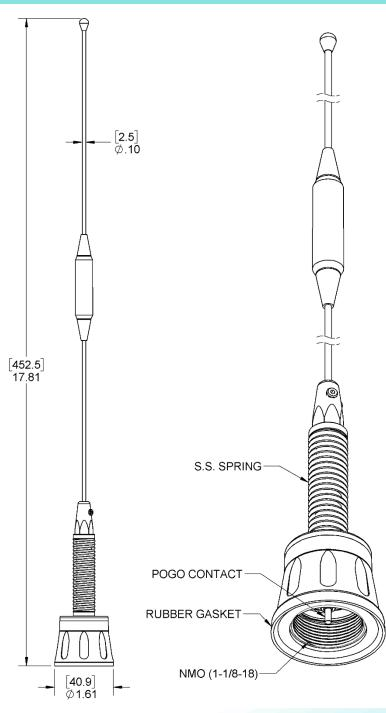


# Series: Tri Band Whip *Patent Pending*

Description: NMO, Tri Band 150-174/430-520/750-870MHz

### PART NUMBER: NMO150/450/758

**MECHANICAL DRAWING** 



All dimensions are in mm / inches

### Issue: 1909

In the effort to improve our products, we reserve the right to make changes judged to be necessary. CONFIDENTIAL AND PROPRIETARY INFORMATION



3

This document contains confidential and proprietary information of Pulse Electronics, Inc. (Pulse) and is protected by copyright, trade secret and other state and federal laws. Its receipt or possession does not convey any rights to reproduce, disclose its contents, or to manufacture, use or sell anything it may describe. Reproduction, disclosure or use without specific written authorization of Pulse is strictly forbidden.



Series: Tri Band Whip

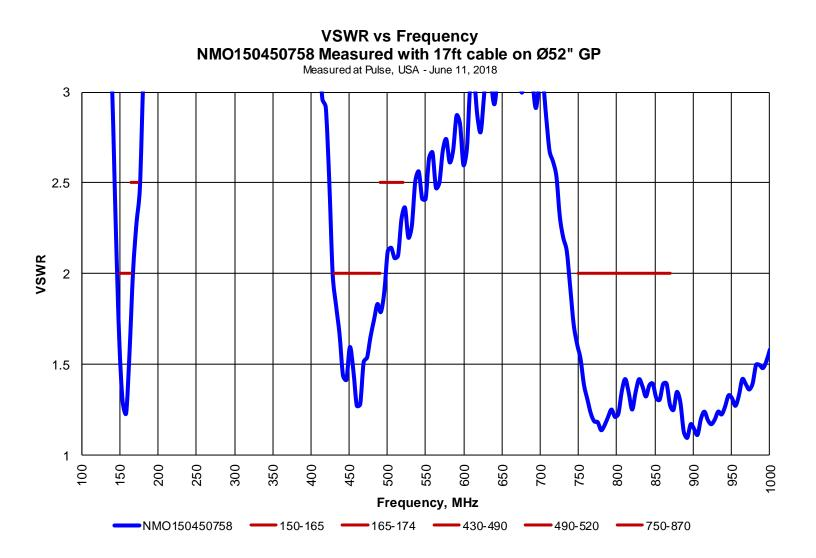
**Patent Pending** 

TECHNICAL DATA SHEET

Description: NMO, Tri Band 150-174/430-520/750-870MHz

# PART NUMBER: NMO150/450/758

### CHARTS



#### Issue: 1909

In the effort to improve our products, we reserve the right to make changes judged to be necessary.

CONFIDENTIAL AND PROPRIETARY INFORMATION



4

This document contains confidential and proprietary information of Pulse Electronics, Inc. (Pulse) and is protected by copyright, trade secret and other state and federal laws. Its receipt or possession does not convey any rights to reproduce, disclose its contents, or to manufacture, use or sell anything it may describe. Reproduction, disclosure or use without specific written authorization of Pulse is strictly forbidden.



Series: Tri Band Whip

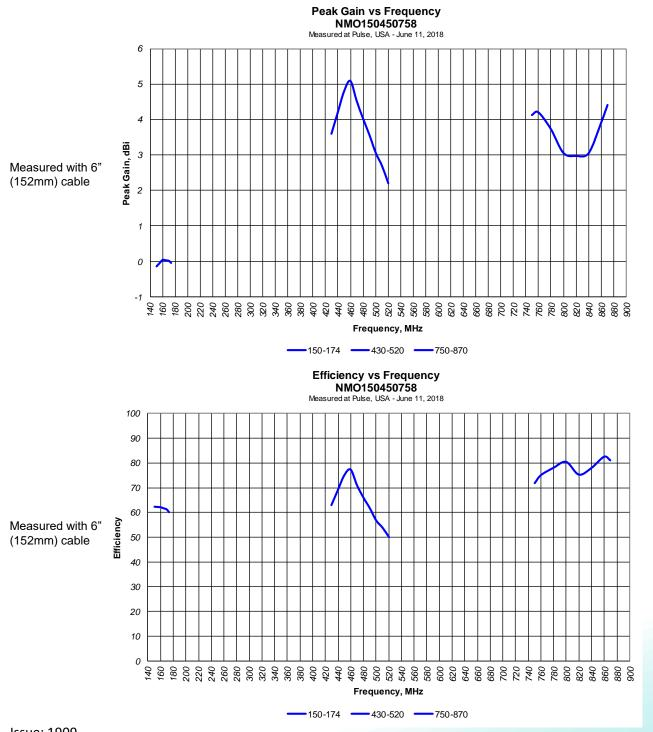
**Patent Pending** 

TECHNICAL DATA SHEET

# Description: NMO, Tri Band 150-174/430-520/750-870MHz

## PART NUMBER: NMO150/450/758

## CHARTS



#### Issue: 1909

In the effort to improve our products, we reserve the right to make changes judged to be necessary. CONFIDENTIAL AND PROPRIETARY INFORMATION



5

This document contains confidential and proprietary information of Pulse Electronics, Inc. (Pulse) and is protected by copyright, trade secret and other state and federal laws. Its receipt or possession does not convey any rights to reproduce, disclose its contents, or to manufacture, use or sell anything it may describe. Reproduction, disclosure or use without specific written authorization of Pulse is strictly forbidden.



# Series: Tri Band Whip Patent Pending

Description: NMO, Tri Band 150-174/430-520/750-870MHz

## PART NUMBER: NMO150/450/758

**CHARTS** XY plane 0 330 30 10 160 300 60 -15 Avg (dBi) = -1.29 Peak (dBi) = -1.24 -20 Avg -3 (deg) = 360 -25 160MHz -30 Gain (dBi) 270 90 -85 Measured with 6" (152mm) cable 120 240 210 150 - 160 Phi Angle (°) 180 ZX plane 0 330 30 160 300 60 Avg (dBi) = -2.99 Peak (dBi) = -0.04 -20 Avg -3 (deg) = 95 -25 160MHz Gain (dBi) -30 Measured with 6" 270 90 -85 (152mm) cable 240 120 210 150 - 160 Theta Angle (°) 180

#### Issue: 1909

In the effort to improve our products, we reserve the right to make changes judged to be necessary. CONFIDENTIAL AND PROPRIETARY INFORMATION

This document contains confidential and proprietary information of Pulse Electronics, Inc. (Pulse) and is protected by copyright, trade secret and other state and federal laws. Its receipt or possession does not convey any rights to reproduce, disclose its contents, or to manufacture, use or sell anything it may describe. Reproduction, disclosure or use without specific written authorization of Pulse is strictly forbidden.

6

RoHS



# Series: Tri Band Whip Patent Pending

Description: NMO, Tri Band 150-174/430-520/750-870MHz

## PART NUMBER: NMO150/450/758

**CHARTS** XY plane 0 330 30 -10 460 300 60 -15 Avg (dBi) = -6.09 Peak (dBi) = -5.13 -20 Avg -3 (deg) = 360 -25 Gain (dBi) 460MHz -30 270 90 Measured with 6" -85 (152mm) cable 120 240 150 210 460 Phi Angle (°) 180 ZX plane 0 330 30 460 300 60 -15 Avg (dBi) = -1.67 Peak (dBi) = 4.23 -20 Avg -3 (deg) = 37 -25 460MHz -30 Gain (dBi) Measured with 6" 270 90 -85 (152mm) cable 240 120 210 150 460 Theta Angle (°) 180

#### Issue: 1909

In the effort to improve our products, we reserve the right to make changes judged to be necessary. CONFIDENTIAL AND PROPRIETARY INFORMATION

This document contains confidential and proprietary information of Pulse Electronics, Inc. (Pulse) and is protected by copyright, trade secret and other state and federal laws. Its receipt or possession does not convey any rights to reproduce, disclose its contents, or to manufacture, use or sell anything it may describe. Reproduction, disclosure or use without specific written authorization of Pulse is strictly forbidden.

RóHS

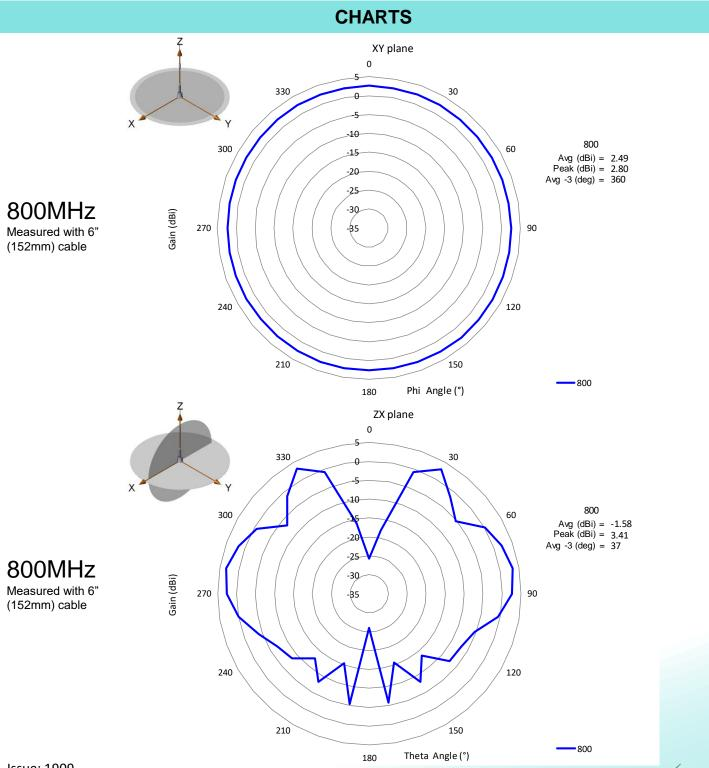
7



# Series: Tri Band Whip Patent Pending

Description: NMO, Tri Band 150-174/430-520/750-870MHz

## PART NUMBER: NMO150/450/758



#### Issue: 1909

In the effort to improve our products, we reserve the right to make changes judged to be necessary. CONFIDENTIAL AND PROPRIETARY INFORMATION

This document contains confidential and proprietary information of Pulse Electronics, Inc. (Pulse) and is protected by copyright, trade secret and other state and federal laws. Its receipt or possession does not convey any rights to reproduce, disclose its contents, or to manufacture, use or sell anything it may describe. Reproduction, disclosure or use without specific written authorization of Pulse is strictly forbidden.

8

RoHS



Series: Tri Band Whip *Patent Pending*  TECHNICAL DATA SHEET

Description: NMO, Tri Band 150-174/430-520/750-870MHz

PART NUMBER: NMO150/450/758

## PACKAGING

Pack each Antenna and instruction in PE bag.

In the effort to improve our products, we reserve the right to make changes judged to be necessary. CONFIDENTIAL AND PROPRIETARY INFORMATION



9

This document contains confidential and proprietary information of Pulse Electronics, Inc. (Pulse) and is protected by copyright, trade secret and other state and federal laws. Its receipt or possession does not convey any rights to reproduce, disclose its contents, or to manufacture, use or sell anything it may describe. Reproduction, disclosure or use without specific written authorization of Pulse is strictly forbidden.