TW1722



When **precision** matters.®

TW1722 Accutenna® Pre-Filtered Single-Band Embedded GNSS Antenna

Frequency Coverage: GPS/QZSS-L1 + GLONASS-G1 + Galileo-E1 + BeiDou-B1

Overview


The TW1722 is a compact wideband GNSS antenna employing patented Accutenna® technology. This antenna provides accurate reception for all upper-band GPS/QZSS-L1, GLONASS-G1, Galileo-E1, and Beidou-B1 signals and associated augmentation signals (WAAS, EGNOS and MSAS).

The TW1722 features a novel 25 mm dual-feed wideband patch element that, in sharp contrast with its competitors, provides a truly circularly polarized response, with a typical axial ratio of less than 2.0 dB over the full bandwidth. This provides a more linear carrier phase response, substantially improved multipath rejection, and tight phase centre variation (PCV), making the TW1722 ideal for applications that require high-precision positioning and timing in a small form factor.

The TW1722 contains a pre-filter to protect against saturation by high-level sub-harmonic and out-of-band signals, such as LTE and Wi-Fi. It also features a two-stage low-noise amplifier (LNA) with a mid-section filter. The Accutenna® technology provides an excellent axial ratio that is constant across the supported bandwidth.

The built-in 35 mm circular ground plane should ideally be augmented with a local system ground plane or reflecting surface (DC connection not required).

OEM antennas are easily detuned by the local environment. Tallysman offers custom tuning services for optimized integration into OEM end-user modules.



Applications

- High-accuracy GNSS positioning
- Precision agriculture, mining & construction
- Law enforcement & public safety
- Fleet management & asset tracking
- Avionics

Features

- Compact dual-feed patch element
- Low noise LNA: < 1.0 dB
- Axial ratio: 2.0 dB typ. over the full bandwith
- LNA gain: 27 dB typ.
- \bullet Voltage input range: 1.8 to 16 VDC
- ESD circuit protection: 15 kV
- Temperature-compensated gain
- RoHS and REACH compl

Benefits

- Great multipath rejection
- · Increased system accuracy
- Improved carrier phase linearity
- Excellent signal-to-noise ratio
- Great out-of-band signal rejection
- Compact form factor
- Reliable performance

About Tallysman: With global headquarters and manufacturing in Ottawa, Canada, Tallysman is a leading manufacturer of high-precision antennas and components for Global Navigation Satellite System (GNSS) applications. Tallysman's mission is to support the needs of a new generation of positioning systems by delivering unprecedented antenna precision at competitive prices. Learn more at **www.tallysman.com**

TW1722 Accutenna® Pre-Filtered Single-Band Embedded GNSS Antenna

Frequency Coverage: GPS/QZSS-L1 + GLONASS-G1 + Galileo-E1 + BeiDou-B1

Antenna

Technology Dual-feed RHCP ceramic patch

		Gain *	Axial Ratio
		dBic typ. at Zenith	dB at Zenith
GNSS			
GPS / QZSS	L1	4.5	≤2.0
	L2	-	-
	L5	-	-
GLONASS	G1	4.0	≤2.0
	G2	-	-
	G3	-	-
Galileo	E1	4.5	≤ 2.0
	E5A	-	-
	E5B	-	-
	E6	-	-
BeiDou	B1	4.5	≤ 2.0
	B2	-	-
	B2a	-	-
	В3	-	-
IRNSS / NavIC	L5	-	-
QZSS	L6	-	-
L-Band Services (1525 MHz - 1559 MHZ)		-	-
Satellite Communications			
Iridium		-	-
Globalstar		-	-
Other			
Axial Ratio at 10°	-	Efficiency	-
PC Variation	-		

* with 100 mm ground plane

Mechanicals

Size 35 mm (dia.) x 7.25 mm (h.)

Weight 18 g Radome -

Mount Adhesive | 4 M2 screws

Environmental

 $\begin{array}{lll} \textbf{Operating Temperature} & -40 \, ^{\circ}\text{C to } +85 \, ^{\circ}\text{C} \\ \textbf{Storage Temperature} & -50 \, ^{\circ}\text{C to } +95 \, ^{\circ}\text{C} \\ \textbf{Vibration} & \text{MIL-STD-810-D} \\ \end{array}$

Shock Vertical axis: 50 G, other axes: 30 G

Salt Fog Not Applicable IP Rating Not Applicable

Compliance IPC-A-610, FCC, RED / CE Mark, RoHS, REACH

Warranty:

Parts and Labour One year (extended warranty available)

Low Noise Amplifier (LNA) - Measured at 3V and 25°C

Frequency Bandwith		Out of Band Rejection	
		Upper Band	Lower Band
1559 - 1606 MHz	-	< 1500 MHz > 50 dB < 1525 MHz > 50 dB > 1640 MHz > 50 dB	

Architecture Pre-filter \rightarrow LNA stage 1 \rightarrow filter \rightarrow LNA stage 2

Gain 27 dB typ., 24 dB min.

Noise Figure 3.0 dB typ.

VSWR < 1.5:1 typ. | 1.8:1 max.

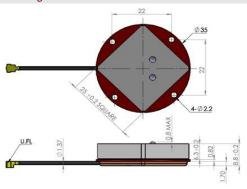
Supply Voltage Range 1.8 VDC min. to 16 VDC max. (+12 VDC rec. max.)

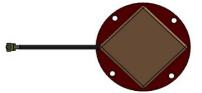
Supply Current 10 mA typ. | 15 mA max. (@ 85 °C)

ESD Circuit Protection 15 kV air discharge.

P 1dB Output -Group Delay -

Mechanical Diagram





Ordering Information

Part Number 33-1722-xx-yyyy-zz

Where xx = connector type; yyyy= cable length (in mm); and zz = reserved for Tallysman's use

Please refer to our **Ordering Guide** to review available radomes and connectors at: https://www.tallysman.com/resource/tallysman-ordering-guide/

© 2019 Tallysman Inc. All rights reserved. Tallysman, the "When Precision Matters" tag line and the Tallysman logo are trademarks or registered trademarks of Tallysman Inc. and/or its affiliates in Canada and certain other countries. All other trademarks mentioned in this document are the property of their respective owners. The information presented is subject to change without notice. Tallysman assumes no responsibility for any errors or omissions in this document. Tallysman Wireless Inc. hereby disclaims any or all warranties and liabilities of any kind.

www.tallysman.com