

Noise suppression filter For power line (Cellular band suppression) **MAF** series









MAF1005P type













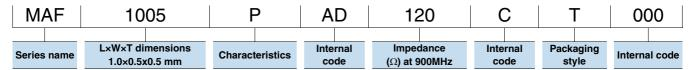
FEATURES

- A compact noise suppression component for power lines and quick charging lines that accommodates high currents.
- The DC superimposition characteristics are improved by adopting the newly developed ferrite material.
- \bigcirc Since the DC resistance is as small as m Ω level, the power loss is small and it contributes to the improvement of power efficiency.
- Operating temperature range: -55 to +125°C

APPLICATION

- Fast charging line, power supply line for smartphones, tablets, wearable devices, etc.
- Ouick charging line and power supply line for portable game consoles
- O Power line of base station RF circuit
- O Application guides: Smart phones/tablets

■ PART NUMBER CONSTRUCTION



CHARACTERISTICS SPECIFICATION TABLE

Impedance	DC resistance	Rated current*	Part No.
[900MHz]			
(Ω)Typ.	(Ω)max.	(A)max.	
12	0.009	6	MAF1005PAD120CT000

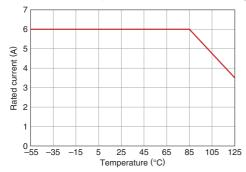
^{*} Please refer to the graph of rated current vs. temperature characteristics (derating) about the rating current at 85°C or more in temperature of the product.

Measurement equipment

Measurement item	Product No.	Manufacturer
Impedance	4991A+16192A	Keysight Technologies
DC resistance	Type-755611	Yokogawa

^{*} Equivalent measurement equipment may be used.

Rated current vs. temperature characteristics (derating)



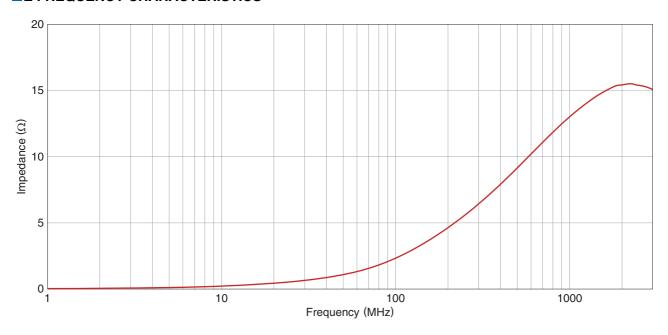




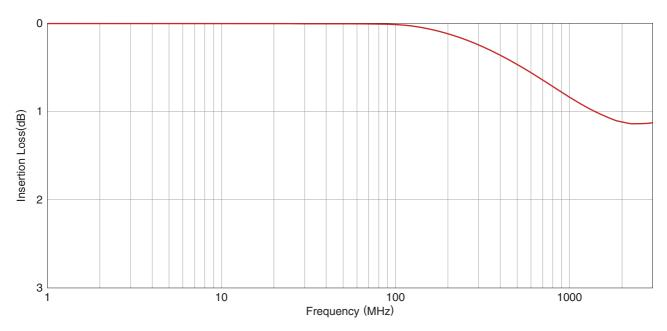


MAF1005P type

Z FREQUENCY CHARACTERISTICS



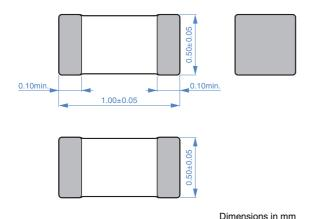
■INSERTION LOSS VS. FREQUENCY CHARACTERISTICS





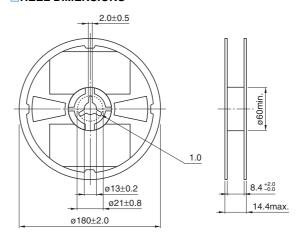
MAF1005P type

SHAPE & DIMENSIONS



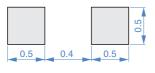
■ PACKAGING STYLE

REEL DIMENSIONS



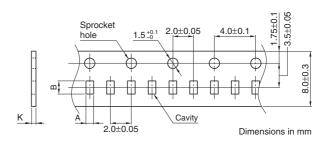
Dimensions in mm

■ RECOMMENDED LAND PATTERN



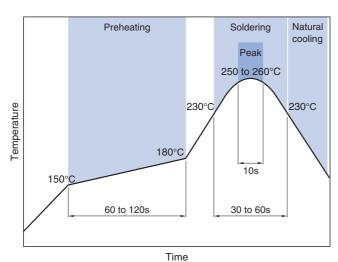
Dimensions in mm

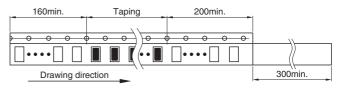
TAPE DIMENSIONS



Type	Α	В	K
MAF1005P	0.65±0.1	1.15±0.1	0.8max.

■ RECOMMENDED REFLOW PROFILE





Dimensions in mm

□PACKAGE QUANTITY

Package quantity 10,000 pcs/reel

TEMPERATURE RANGE, INDIVIDUAL WEIGHT

Operating temperature range	Storage temperature range*	Individual weight
−55 to +125°C	−55 to +125°C	1.2 mg

^{*} The storage temperature range is for after the assembly.

REMINDERS FOR USING THESE PRODUCTS

Before using these products, be sure to request the delivery specifications.

SAFETY REMINDERS

Please pay sufficient attention to the warnings for safe designing when using this products.

REMINDERS The storage period is less than 12 months. Be sure to follow the storage conditions (temperature: 5 to 40°C, humidity: 10 to 75% RH or less). If the storage period elapses, the soldering of the terminal electrodes may deteriorate. On not use or store in locations where there are conditions such as gas corrosion (salt, acid, alkali, etc.). Before soldering, be sure to preheat components. The preheating temperature should be set so that the temperature difference between the solder temperature and chip temperature does not exceed 150°C. Soldering corrections after mounting should be within the range of the conditions determined in the specifications. If overheated, a short circuit, performance deterioration, or lifespan shortening may occur. When embedding a printed circuit board where a chip is mounted to a set, be sure that residual stress is not given to the chip due to the overall distortion of the printed circuit board and partial distortion such as at screw tightening portions. O Self heating (temperature increase) occurs when the power is turned ON, so the tolerance should be sufficient for the set thermal design. Carefully lay out the coil for the circuit board design of the non-magnetic shield type. A malfunction may occur due to magnetic interference. Use a wrist band to discharge static electricity in your body through the grounding wire. On not expose the products to magnets or magnetic fields. O Do not use for a purpose outside of the contents regulated in the delivery specifications. The products listed on this catalog are intended for use in general electronic equipment (AV equipment, telecommunications equipment, home appliances, amusement equipment, computer equipment, personal equipment, office equipment, measurement equipment, industrial robots) under a normal operation and use condition. The products are not designed or warranted to meet the requirements of the applications listed below, whose performance and/or quality require a more stringent level of safety or reliability, or whose failure, malfunction or trouble could cause serious damage to society,

- (1) Aerospace/aviation equipment
- (2) Transportation equipment (cars, electric trains, ships, etc.)
- (3) Medical equipment

person or property.

(4) Power-generation control equipment

set forth in the each catalog, please contact us.

- (5) Atomic energy-related equipment
- (6) Seabed equipment
- (7) Transportation control equipment

- (8) Public information-processing equipment
- (9) Military equipment
- (10) Electric heating apparatus, burning equipment
- (11) Disaster prevention/crime prevention equipment
- (12) Safety equipment
- (13) Other applications that are not considered general-purpose applications

When designing your equipment even for general-purpose applications, you are kindly requested to take into consideration securing protection circuit/device or providing backup circuits in your equipment.

If you intend to use the products in the applications listed below or if you have special requirements exceeding the range or conditions