



BMS Transformer/CMC

Part No:

TM40601ANL

Description:

Transformer with Common Mode Choke for Battery Management System 6pin and SMT

Features:

AEC-Q200 Automotive grade RoHS & REACH Compliant



1.	Introduction	3
2.	Specifications	4
3.	Mechanical	5
4.	Electrical	6
5.	Packaging & Storage	7
	Changelog	8

Taoglas makes no warranties based on the accuracy or completeness of the contents of this document and reserves the right to make changes to specifications and product descriptions at any time without notice. Taoglas reserves all rights to this document and the information contained herein. Reproduction, use or disclosure to third parties without express permission is strictly prohibited.













1. Introduction



The Taoglas TM40601ANL is a BMS Transformer with Common Mode Choke of 6pins, designed to work in extreme industrial environmental conditions with operating temperatures of -40°C to +125°C.

The Taoglas Magnetics Product Team have over fifteen years of experience in magnetics design and high-quality manufacturing. With ever expanding portfolio, we provide trusted products and services to our customers within a wide range of applications such as:

- Electric Vehicle
- Energy Storage Systems
- Data Center UPS
- Solar energy storage
- Renewable Energy

Taoglas offers a full line of BMS transformers, and common mode chokes for energy storage systems that require serial port safety isolation and EMI noise suppression. These transformers are designed for battery systems with large voltage differences that demand component-to-component isolation.

The Taoglas BMS Transformers portfolio is intended to perform in highly energy-efficiency modern vehicles such as EVs, HEVs, and PHEVs.

All Taoglas parts meet AEC-Q200 requirements for automotive applications. For more information on the range of products or for assistance with integration, contact your regional Taoglas customer support team.



2. Specifications

Electrical Performance @25°C					
Inductance OCL	150μH MIN @ 100KHz 0.1V 8mA DC Bias				
Turns Ratio (±3%)	TX=1CT: 1CT	RX=1CT: 1CT			
Creepage Distance	> 5 mm				
Primary Leakage	0.5uH Max @ 100Khz, 0.1Vrms				
Cw/w	35pF Max. Primary to Secondary				
DCR	Primary: 0.45Ω Max, Secondary: 0.85Ω Max				
Insertion Loss	0.25dB MAX @ 4Mhz				
Return Loss (Z OUT = 100 OHM ±1%)	20dB MIN @ 4Mhz				
Common Mode Rejection Ratio	-35dB MIN @ 1-10Mhz				
	-20dB MIN @ 10-1000Mhz				
Operating Voltage	1	000 VDC			
Hi-Pot	430	00Vdc Max			

Environmental Specifications				
Operating Temperature	-40°C TO +125°C			

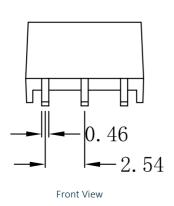
Compliance
UL recognized - FILE NO. E528697
RoHS Compliant

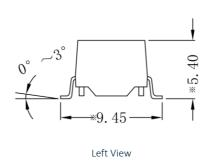
Storage requirements				
Humidity	Storage Temperature			
MSL - 1	-40°C TO +85°C			

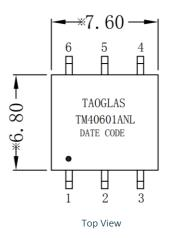


3. Mechanical

3.1 Mechanical Drawings



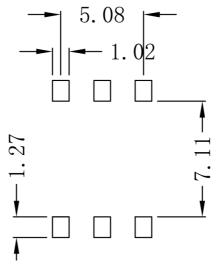




Mechanical Specifications				
Length	7.60 mm			
Width	9.45 mm			
Height	5.40 mm			
Mounting Style	Surface Mount (SMT)			

Dimensions are in millimeters with the following tolerances: $X.XX = \pm 0.25$

3.2 Pad Layout



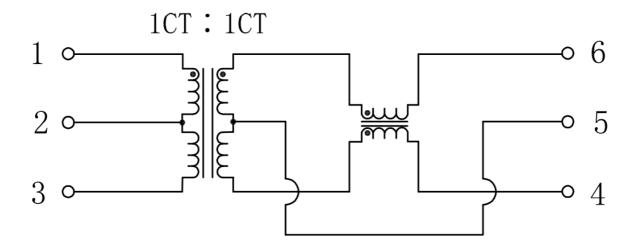
Suggested Pad layout

Dimensions are in millimeters with the following tolerances: $X.XX = \pm 0.10$

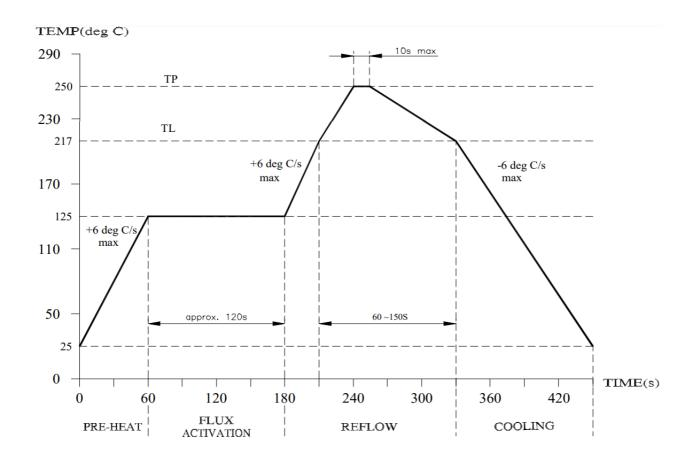


4. Electrical

4.1 Electrical Drawings



4.2 Profile of Reflow Solder





5. Packaging and Storage

5.1 SPQ

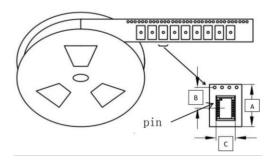
1000 pcs/reel

A (Carrier Tape Width): 24±0.3 mm

B (Sprocket hole to Cavity center): 11.5±0.2 mm

C (Cavity width): 9.9±0.2 mm

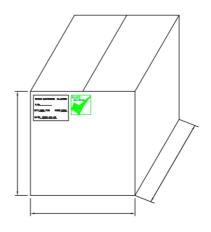
Reel weight: 850 g



1CTN = 6 reels = 6000 pcs

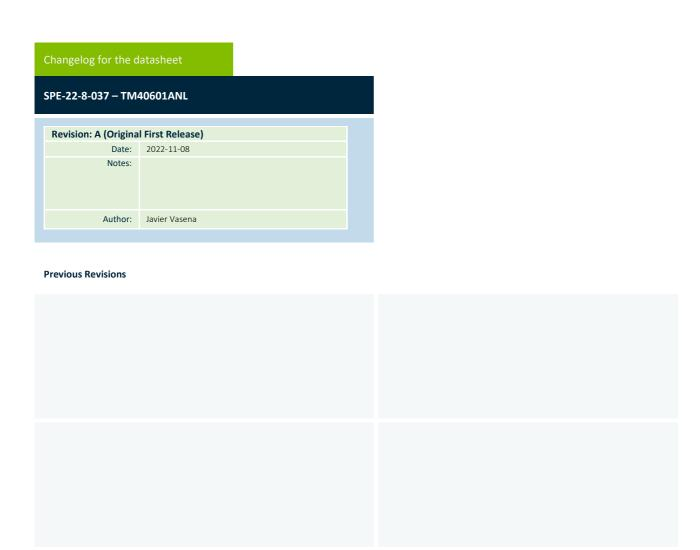
Carton dimensions: 370*370*250 mm

Carton Weight: 7 kg





Changelog







www.taoglas.com

