


TECHNICAL DATA SHEET

Description: 824-960/1710-1990MHz PCB

Antenna with coax feed

PART NUMBER: W3502



Features:

- Small form factor
- Size W x L x H (43x 17 x 0.5 mm)
- Low weight (0.8 g)
- Cable feed with I-PEX connector (U.FL compatible)
- Cable length 17.47 mm
- Lead free materials
- RoHS Compliant Product
- Mounting options:
- With adhesive tape (not included into antenna)
- Plastic pegs through holes in radiator, heat stacking

Applications:

- Frequency range (GSM 850 / GSM 900 / DCS / PCS)
- 2G / GPRS

All dimensions are in mm / inches

Issue: 2108

In the effort to improve our products, we reserve the right to make changes judged to be necessary. CONFIDENTIAL AND PROPRIETARY INFORMATION

This document contains confidential and proprietary information of Pulse Electronics, Inc. (Pulse) and is protected by copyright, trade secret and other state and federal laws. Its receipt or possession does not convey any rights to reproduce, disclose its contents, or to manufacture, use or sell anything it may describe. Reproduction, disclosure or use without specific written authorization of Pulse is strictly forbidden. For more information:

Pulse Worldwide Headquarters 15255 Innovation Drive #100 San Diego, CA 92128 USA Tel:1-858-674-8100 Pulse/Larsen Antennas 18110 SE 34th St Bldg 2 Suite 250 Vancouver, WA 98683 USA Tel: 1-360-944-7551 Europe Headquarters Pulse GmbH & Do, KG Zeppelinstrasse 15 Herrenberg, Germany Tel: 49 7032 7806 0 Pulse (Suzhou) Wireless Products Co, Inc. 99 Huo Ju Road(#29 Bldg,4th Phase Suzhou New District Jiangsu Province, Suzhou 215009 PR China Tel: 86 512 6807 9998



TECHNICAL DATA SHEET

Description: 824-960/1710-1990MHz PCB

Antenna with coax feed

PART NUMBER: W3502

ELECTRICAL SPECIFICATIONS

Antenna Type PCB + Cable

Frequency 824-960/1710-1990 MHz

Nominal Impedance 50 Ω

Return Loss -5dB @ 824-960MHz

-3.5dB @ 1710-1990MHz

Radiation Pattern Omni

Gain 1 dBi

Efficiency 50%

Polarization Vertical

Power Withstanding 1W

MECHANICAL SPECIFICATIONS

PCB size 43 [1.693] x 17 [.669] x 0.5 [.020](with adhesive) mm[inch]

Connector type I-PEX connector (U.FL compatible

Cable type 1.13 mm coaxial

Cable length 17.47 mm

ENVIRONMENTAL SPECIFICATIONS

Operating Temperature -40~85 °C

Storage Temperature -40~85 °C

RoHS Compliant Yes





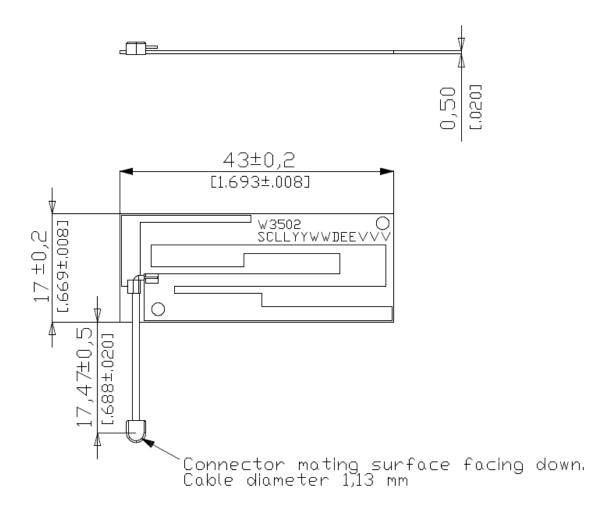
TECHNICAL DATA SHEET

Description: 824-960/1710-1990MHz PCB

Antenna with coax feed

PART NUMBER: W3502

MECHANICAL DRAWING





TECHNICAL DATA SHEET

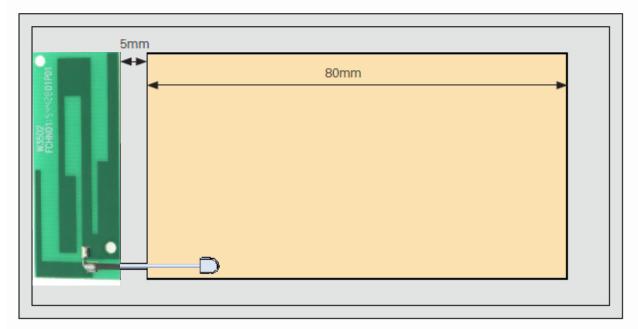
Description: 824-960/1710-1990MHz PCB

Antenna with coax feed

PART NUMBER: W3502

TEST SETUP







TECHNICAL DATA SHEET

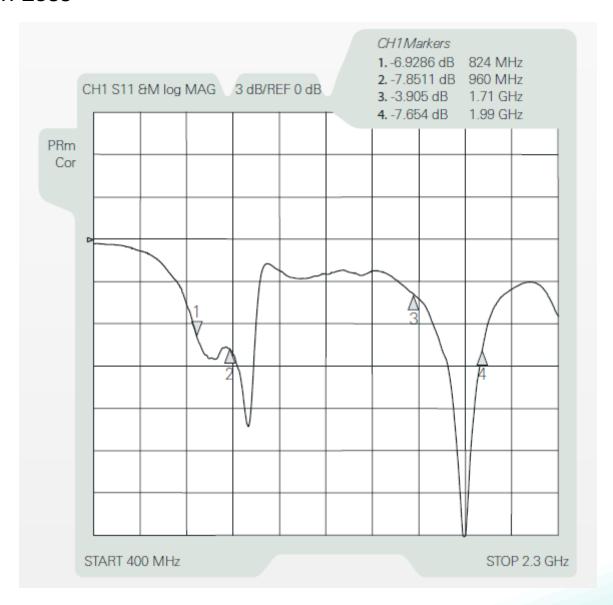
Description: 824-960/1710-1990MHz PCB

Antenna with coax feed

PART NUMBER: W3502

CHARTS

Return Loss





TECHNICAL DATA SHEET

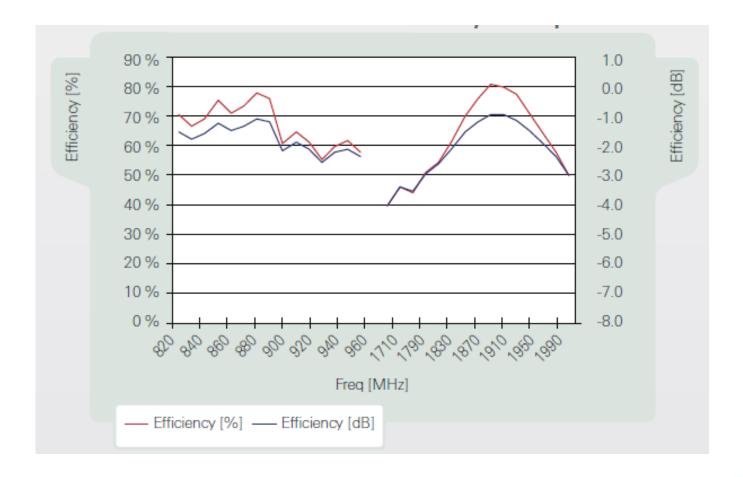
Description: 824-960/1710-1990MHz PCB

Antenna with coax feed

PART NUMBER: W3502

CHARTS

Efficiency







TECHNICAL DATA SHEET

Description: 824-960/1710-1990MHz PCB

Antenna with coax feed

PART NUMBER: W3502

CHARTS

Peak Gain





TECHNICAL DATA SHEET

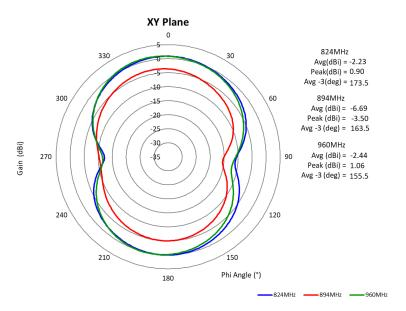
Description: 824-960/1710-1990MHz PCB

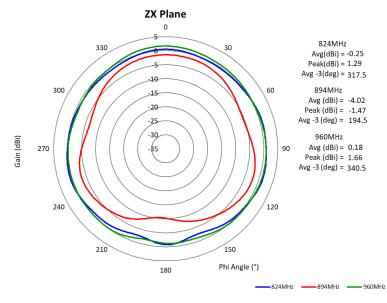
Antenna with coax feed

PART NUMBER: W3502

CHARTS

Radiation Pattern











TECHNICAL DATA SHEET

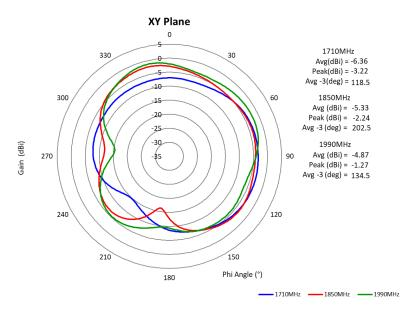
Description: 824-960/1710-1990MHz PCB

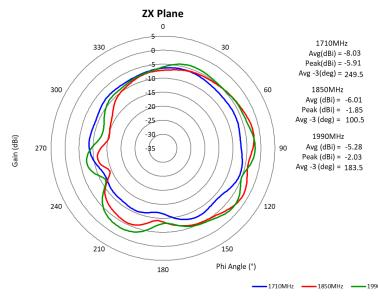
Antenna with coax feed

PART NUMBER: W3502

CHARTS

Radiation Pattern











TECHNICAL DATA SHEET

Description: 824-960/1710-1990MHz PCB

Antenna with coax feed

PART NUMBER: W3502

PACKAGING

10 PCS/PE bag 10 PE bag/foam bag 12 foam bag/carton box Total 1200 PCS/carton box





