

Series: Ceramic Patch

TECHNICAL DATA SHEET

**Description**: 18x18x4mm GPS/Glonass SMD Mount

feed antenna

RHCP Polarization

SMD compatible

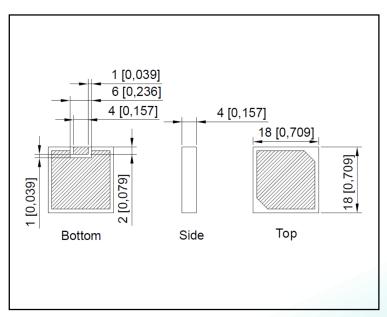
Zenith Gain +3dBiC

Tape & Reel packing

#### PART NUMBER: W3224

**Features:** 





#### All dimensions are in mm / inches

#### Issue: 2047

In the effort to improve our products, we reserve the right to make changes judged to be necessary. CONFIDENTIAL AND PROPRIETARY INFORMATION

This document contains confidential and proprietary information of Pulse Electronics, Inc. (Pulse) and is protected by copyright, trade secret and other state and federal laws. Its receipt or possession does not convey any rights to reproduce, disclose its contents, or to manufacture, use or sell anything it may describe. Reproduction, disclosure or use without specific written authorization of Pulse is strictly forbidden.

For more information: Pulse Worldwide Headquarters

12220 World Trade Drive San Diego, CA 92128 USA Tel:1-858-674-8100 Pulse/Larsen Antennas 18110 SE 34<sup>th</sup> St Bldg 2 Suite 250 Vancouver, WA 98683 USA Tel: 1-360-944-7551 Europe Headquarters Pulse GmbH & Do, KG Zeppelinstrasse 15 Herrenberg, Germany Tel: 49 7032 7806 0 Pulse (Suzhou) Wireless Products Co, Inc. 99 Huo Ju Road(#29 Bldg,4<sup>th</sup> Phase Suzhou New District Jiangsu Province, Suzhou 215009 PR China Tel: 86 512 6807 9998



## Applications:

GPS and Glonass satellite receivers

1575/1602MHz Dualband singe

Moisture Sensitive Level: MSL-1

- Tracking, Navigation, Satellite Positioning
- Fleet management
- Asset tracking



Series: Ceramic Patch

**Description**: 18x18x4mm GPS/Glonass SMD Mount

PART NUMBER: W3224

#### **ELECTRICAL SPECIFICATIONS**

Frequency	1575.42±1.023/1602.5625±4 MHz	
Nominal Impedance	50 Ω	
Return Loss*	<-10 dB	
RHCP Gain (typical)*	2/2.5 dBiC	
Zenith Axial Ratio(typical)*	9.5	
Polarization:	RHCP	

\* Measured on 70 x 70 mm reference board

In the effort to improve our products, we reserve the right to make changes judged to be necessary. CONFIDENTIAL AND PROPRIETARY INFORMATION



2



**Description**: 18x18x4mm GPS/Glonass SMD Mount

**Series: Ceramic Patch** 

PART NUMBER: W3224

### **MECHANICAL SPECIFICATIONS**

Material	Ceramic
Metallization	Silver
Size	18 x 18 x 4 mm
Weight	6.1 g
Mounting type	SMD

#### **ENVIRONMENTAL SPECIFICATIONS**

**Operating temperature** 

-40 / + 95 ° C

Issue: 2047

In the effort to improve our products, we reserve the right to make changes judged to be necessary. CONFIDENTIAL AND PROPRIETARY INFORMATION



3

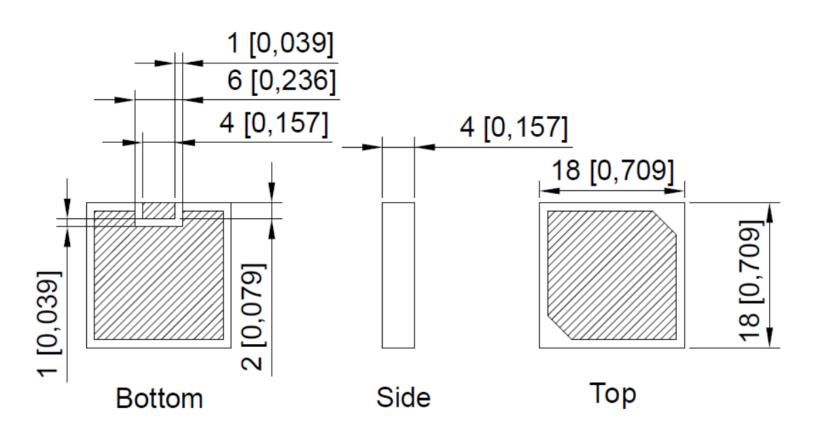


**Description**: 18x18x4mm GPS/Glonass SMD Mount

**Series: Ceramic Patch** 

PART NUMBER: W3224

#### **MECHANICAL DRAWING**



#### Issue: 2047

In the effort to improve our products, we reserve the right to make changes judged to be necessary. CONFIDENTIAL AND PROPRIETARY INFORMATION



4



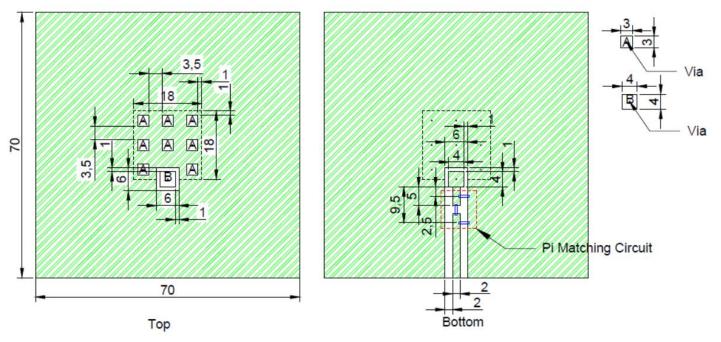
**Description**: 18x18x4mm GPS/Glonass SMD Mount

Series: Ceramic Patch

PART NUMBER: W3224

## **OTHER SPECIFICATIONS**

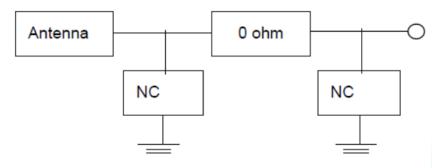
# Test Condition Ground Plane (Example for PCB 1 mm)





A. B are Solder Pads Bottom side needs  $\pi$  matching circuit. Tolerance : ± 0.2 mm

#### $\pi$ matching circuit :



#### Issue: 2047

In the effort to improve our products, we reserve the right to make changes judged to be necessary. CONFIDENTIAL AND PROPRIETARY INFORMATION



5



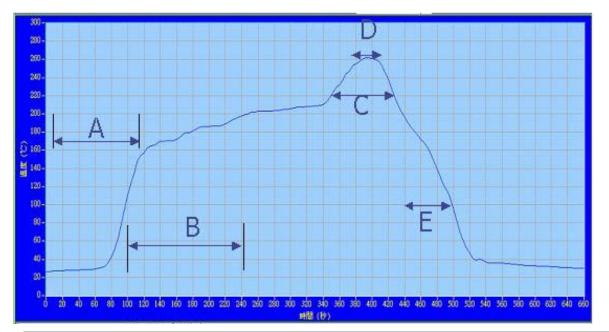
Series: Ceramic Patch

**Description**: 18x18x4mm GPS/Glonass SMD Mount

PART NUMBER: W3224

## **OTHER SPECIFICATIONS**

# **Recommendable Reflow Soldering**



Α	Rising temperature	The normal to Preheating	60s to 120s
в	Preheating	80°C to 200°C	140s to 150
С	Temperature	220°C to 260°C to 220°C 80 to 90s	
D	Main heating	if 260°C	20s~30s
E	Regular cooling	200℃ to 100℃	$1^{\circ}$ C/s $\sim 4^{\circ}$ C/s

\* The thickness of Solder should be controlled to be higher than 0.1 mm.

6

Issue: 2047

In the effort to improve our products, we reserve the right to make changes judged to be necessary.

CONFIDENTIAL AND PROPRIETARY INFORMATION

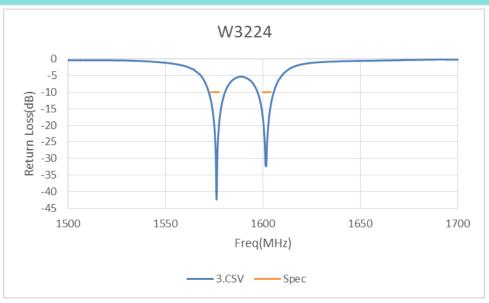


**Description**: 18x18x4mm GPS/Glonass SMD Mount

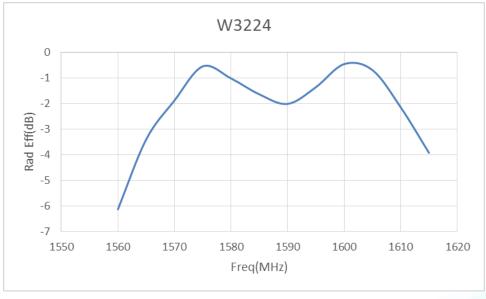
## **Series: Ceramic Patch**

PART NUMBER: W3224

#### CHARTS



**Return Loss** 



**Total Radiation Efficiency** 

#### Issue: 2047

In the effort to improve our products, we reserve the right to make changes judged to be necessary. CONFIDENTIAL AND PROPRIETARY INFORMATION



7



AGEO company

**Series: Ceramic Patch** 

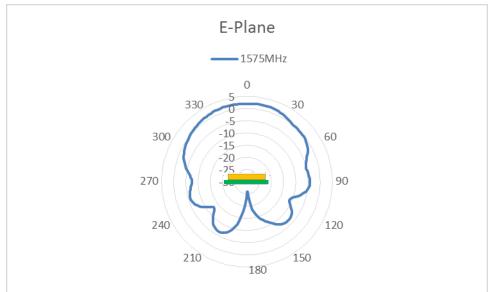
**Description**: 18x18x4mm GPS/Glonass SMD Mount

PART NUMBER: W3224

#### CHARTS



# Zenith RHCP Gain



# GPS Radiation pattern on 70mmX70mm metal plane

#### Issue: 2047

In the effort to improve our products, we reserve the right to make changes judged to be necessary. CONFIDENTIAL AND PROPRIETARY INFORMATION



8

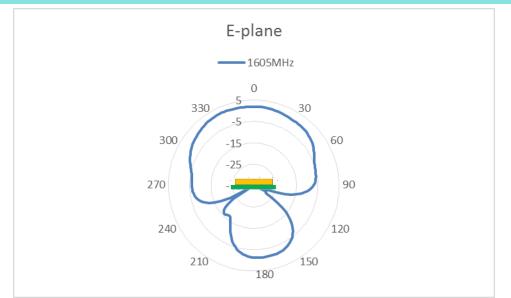


**Description**: 18x18x4mm GPS/Glonass SMD Mount

## **Series: Ceramic Patch**

PART NUMBER: W3224

## CHARTS



## Glonass Radiation pattern on 70mmX70mm metal plane



9



**Series: Ceramic Patch** 

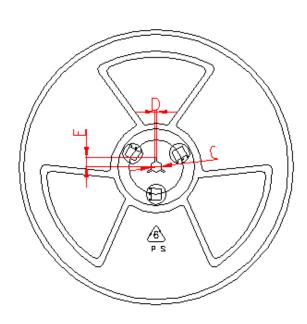
TECHNICAL DATA SHEET

**Description**: 18x18x4mm GPS/Glonass SMD Mount

PART NUMBER: W3224

### PACKAGING

# Reel & Tape packing 300PCS/reel



		┍╼╴┼╺╾╷	
1			1
			Ī
∢	_		
			<u> </u>
1		] I	J

A	ΙB	С	D	Ε	-
±2.0	±4.0	±0.2	±0.2	±2.0	±2.0
330	100	13.2	2	10.75	32.4

#### Issue: 2047

In the effort to improve our products, we reserve the right to make changes judged to be necessary. CONFIDENTIAL AND PROPRIETARY INFORMATION

