## Low Voltage Fuse Links

## **D** Series









D fuse-links for use by unskilled persons for domestic and similar applications are used as the most reliable protection of electrical installation, control and signal circuits against overload and short-circuit currents.

The whole system D contains a complete range of three physical sizes DI, DII and DIII fuse-links, standard ceramic and new plastic fuse bases and all necessary accessories. It is dimensioned for rated voltages 500V, 690V, 750V and 1200 V ac respectively 500V or 600 V dc with AC 50 kA and DC 8 kA rated breaking capacity.

The system D is intended to be used in residential, business and similar buildings. When it is used in industrial installations, it is necessary to take into account the requirements of the standard IEC 60664-1 concerning the insulation coordination for equipment within low-voltage systems .

All fuse-links have blown-fuse indicators which are visible through the screw cap when mounted. Fuse-links, fusebases, caps and fuse-disconnectors are tested and certified according to IEC 60269-3-1, DIN EN 60269-3, DIN VDE 0636-301, HD 630.3.1 and DIN EN 60269-1.

### **Specifications:**

Rated current : 2 to 100A. Fusing characteristics : gG and TDZ.

#### **Technical data**

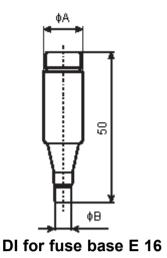
Rated voltage U <sub>n</sub>	500V ac, 400V dc			
Rated current I <sub>n</sub>	DI, DII: 2 - 25A, DIII: 32 - 63A			
Breaking capacity at 1,1 U <sub>n</sub>	50kA ac cos φ = 0,2			
	8kA dc T = 15ms			
Fusing characteristics	gG and TDZ			
Standards	DIN EN 60269-1, IEC 60269-1:2005-04 (VDE 0636 Teil 10): 1999-11			
	DIN EN 60269-3, IEC 60269-3:2003 (VDE 0636 Teil 30): 1995-12			
	DIN EN 60269-3-1, IEC 60269-3-1: 2004-07			
	(VDE 0636 Teil 301): 1998-01			
	DIN VDE 0635/02.84			

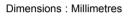


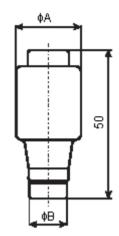
# **Low Voltage Fuse Links**

## **D** Series



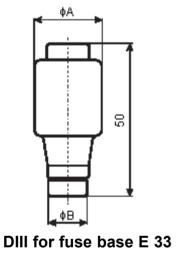




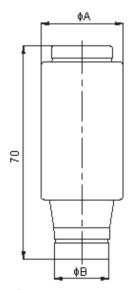


DII for fuse base E 27

Dimensions : Millimetres



Dimensions : Millimetres



DIII gG, 690V ac, 600V dc

Dimensions : Millimetres

# Low Voltage Fuse Links

## **D** Series



### **Specification Table**

Description	Туре	Colour	I <sub>n</sub> (A)	Dimension		Dowt Normals on
				фА	φВ	Part Number
Fuse, Bottle, GL	DI for Fuse Base E 16	Pink	2	13.2	6	2311401
		Brown	4			2311402
		Green	6			2311403
		Red	10		8	2311404
		Grey	16		10	2311405
		Blue	20		12	2311406
		Yellow	25		14	2311407
	DII for fuse base E 27	Pink	2	21.5	6	2311401
		Brown	4			2311402
		Green	6			2311403
		Red	10		8	2311404
		Grey	16		10	2311405
		Blue	20		12	2311406
		Yellow	25		14	2311407
	DIII for fuse base E 33	Black	35	27	16	2311401
		White	50		18	2311402
		Copper	63		20	2311403

Dimensions : Millimetres

TDZ time-current characteristics correspond to standard CEE16 from 1970 as date of issue TDZ refers to a "slow" or in German "Traege" fuse.

In accordance with the development of standards, TDZ time-current characteristics were uniformed with gG time-current characteristic according to IEC 60269-2 and VDE 0636-301, so now both characteristics are unified and their meaning stays the same - "slow" means TDZ and gG at the same time.

DZ time-current characteristics remain unchanged. It is faster than TDZ.

Disclaimer This data sheet and its contents (the "Information") belong to the Premier Farnell Group (the "Group") or are licensed to it. No licence is granted for the use of it other than for information purposes in connection with the products to which it relates. No licence of any intellectual property rights is granted. The Information is subject to change without notice and replaces all data sheets previously supplied. The Information supplied is believed to be accurate but the Group assumes no responsibility for its accuracy or completeness, any error in or omission from it or for any use made of it. Users of this data sheet should check for themselves the Information and the suitability of the products for their purpose and not make any assumptions based on information included or omitted. Liability for loss or damage resulting from any reliance on the Information or use of it (including liability resulting from negligence or where the Group was aware of the possibility of such loss or damage arising) is excluded. This will not operate to limit or restrict the Group's liability for death or personal injury resulting from its negligence. SPC Multicomp is the registered trademark of the Group. © Premier Farnell plc 2009.



