

## Taoglas Invisible Antenna™

Part No: TFX257.A

### Description

Wi-Fi Transparent Antenna

### Features:

Wi-Fi (including Wi-Fi 6) 2.4-2.5, 4.9-5.8, 5.9-7.125GHz Transparent – Ultra Low Profile Dimensions: 32mm \* 114mm Connector: FAKRA Code I (M) Beige RoHS & Reach Compliant



1.	Introduction	2
2.	Specification	3
3.	Antenna Characteristics	4
4.	Radiation Patterns	8
5.	Mechanical Drawing	18
6.	Packaging	19
	Changelog	20

Taoglas makes no warranties based on the accuracy or completeness of the contents of this document and reserves the right to make changes to specifications and product descriptions at any time without notice. Taoglas reserves all rights to this document and the information contained herein. Reproduction, use or disclosure to third parties without express permission is strictly prohibited.





## Introduction





The TFX257 is a first of its kind, invisible antenna designed to cover the entire spectrum of Wi-Fi bands. The TFX257 has been expertly engineered by Taoglas with innovation in mind, the design is based on our excellent design history in pioneering flexible PCB antenna technology. TFX257 is supplied with pre adhered adhesive for ease of installation and has an enclosed carrier terminated with a FAKRA connector.

The transparent flexible antennas are an alternative to standard Flexible PCB antennas where the user may want to install an antenna in a covert area or on a surface, they may want to keep visible. The performance of the antenna is based on the environment where it is placed, care should be taken to mount at least 20mm from metal components where possible.

Typical Applications Include:

- Automotive and Commercial Transportation
- EV Charging and Parking Bays
- Digital Signage and Display screens
- Point Of Sale Kiosks

The installation of the Taoglas Invisible Antenna<sup>™</sup> series follows a similar installation method to flexible PCB antennas, as detailed in this <u>application note</u>. As installing a transparent material may show obvious flaws/debris, take care to wipe the area clean before adhering the antenna. The flexible antenna can be disconnected from the body to make installation easier. Where support may be an issue, we would advise using a double-sided adhesive on the housing to ensure the housing body installation does not add any additional pull force to the antenna as this will affect the antennas performance and the adhesive's performance. The feed is not designed to be load bearing and loads of over 0.5Kg can break or damage the feed resulting in the antenna disconnecting.

The TFX257 is connected via a FAKRA Code I male connector for ease of installation. If a custom connector is required please contact your regional Taoglas customer support team.



# Specification

2.

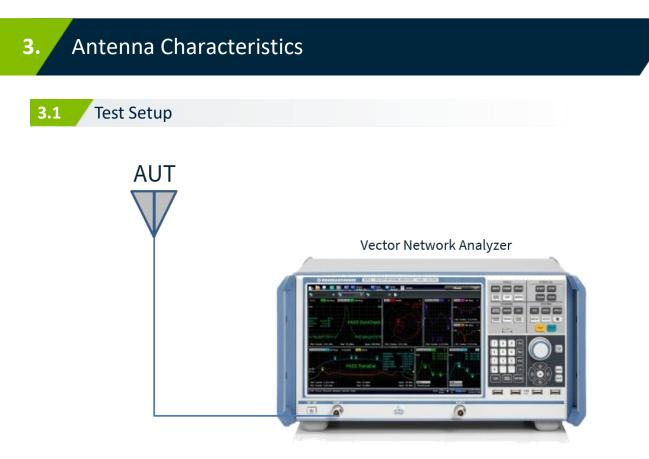
Electrical								
Band	Frequency (MHz)	Efficiency (%)	Average Gain (dB)	Peak Gain (dBi)	Impedance	Polarization	Radiation Pattern	Max. input power
Wi-Fi 2.4GHz	2400-2500	55.3	-2.58	4.59				
Wi-Fi 5	5150-5850	41.6	-3.81	3.58	50 Ω	Linear	Omni	2W
Wi-Fi 6	5925-7125	31.0	-5.09	2.04				

\*Tested on 4mm Acrylic.

Mechanical		
Dimensions	32 x 114mm	
Weight	5g	
Material (Housing)	ABS/PC	
Material (Antenna)	PET	
Connector	Code I FAKRA (M) Beige	

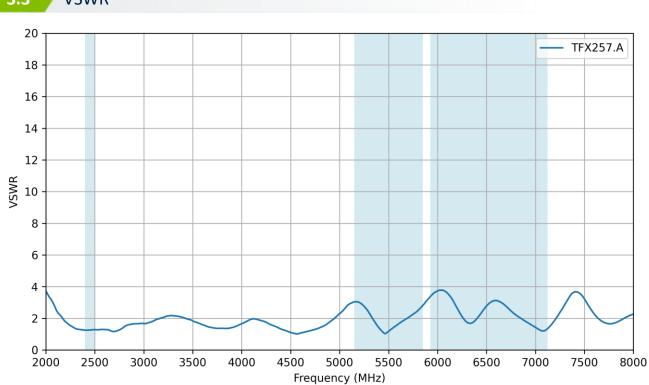
Environmental		
Operation Temperature	-40°C to 85°C	
Storage Temperature	-40°C to 85°C	
Relative Humidity	Non-condensing TBD°C TBD% RH	



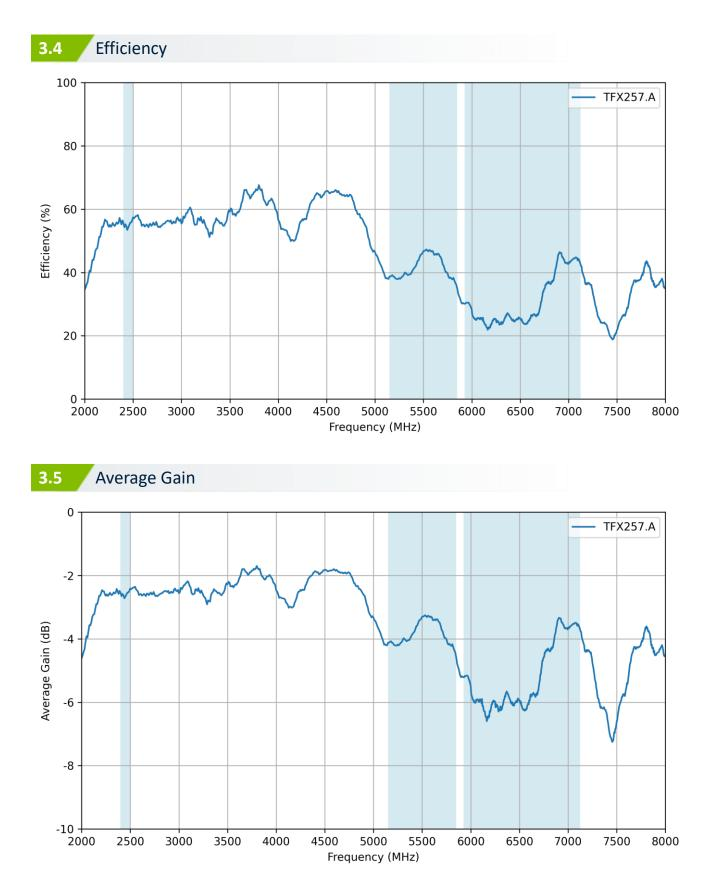




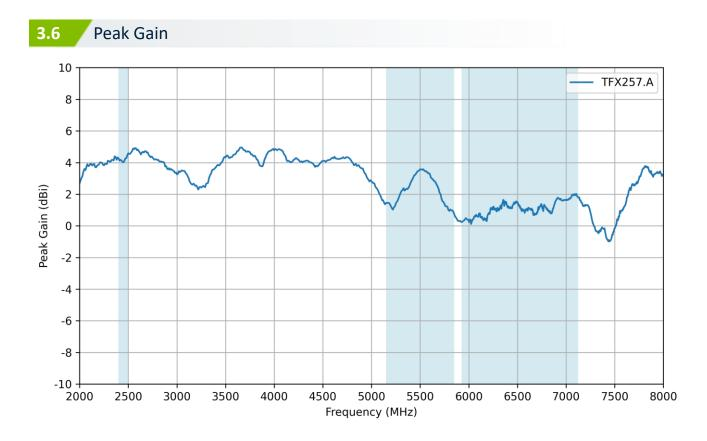








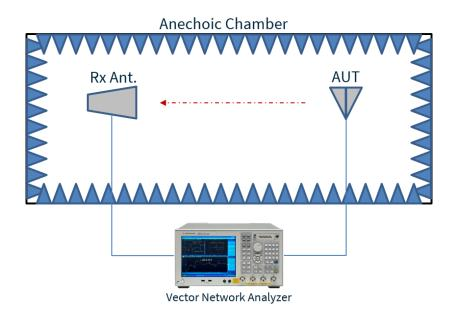












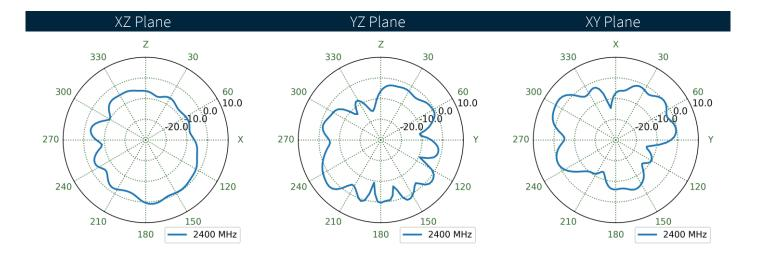





4.

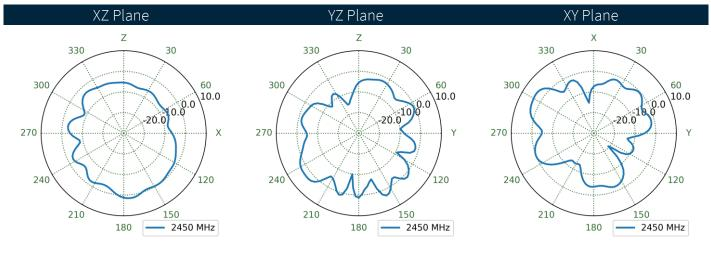







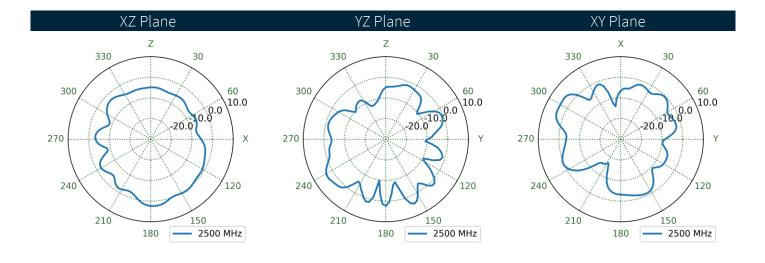







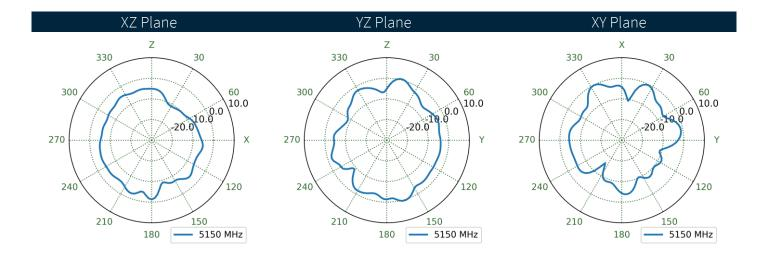




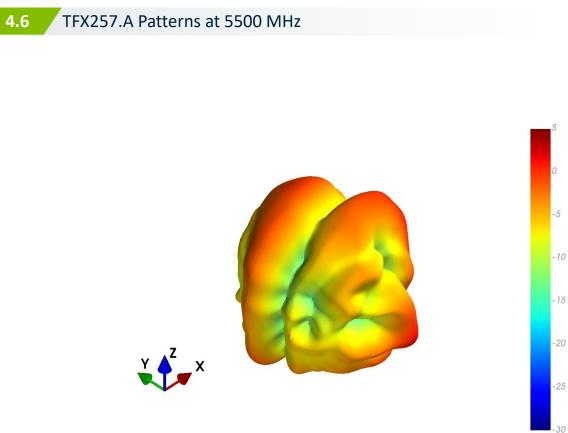


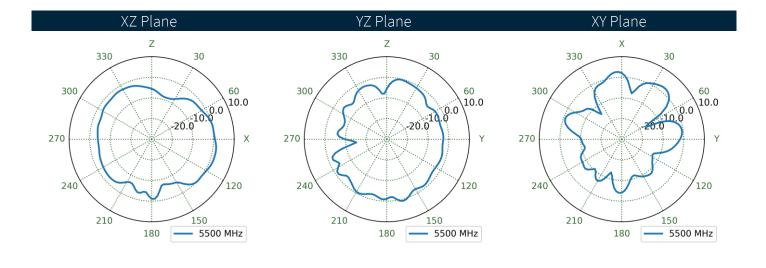




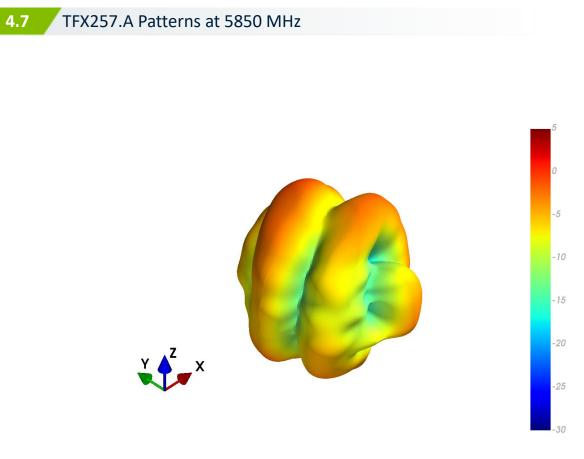


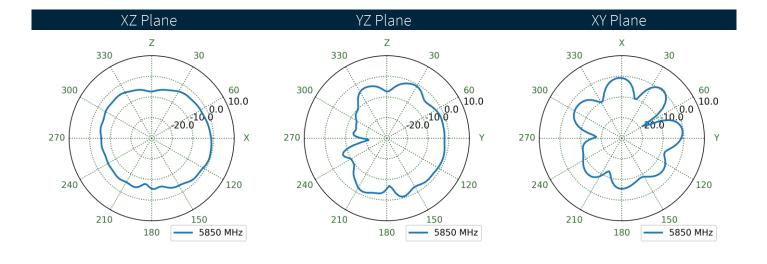














-5

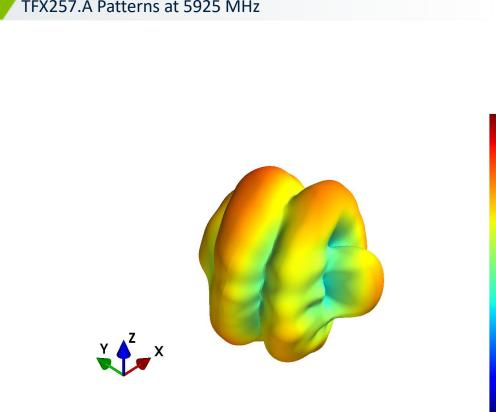
-10

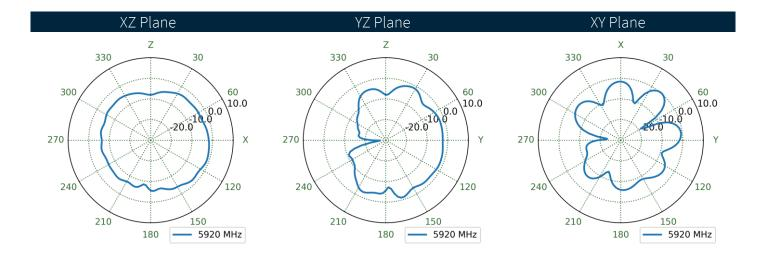
-15

-20


-25

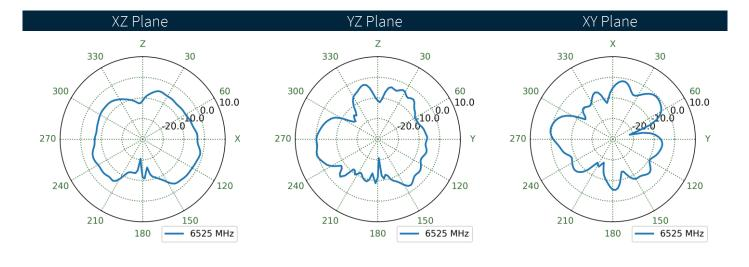
-30






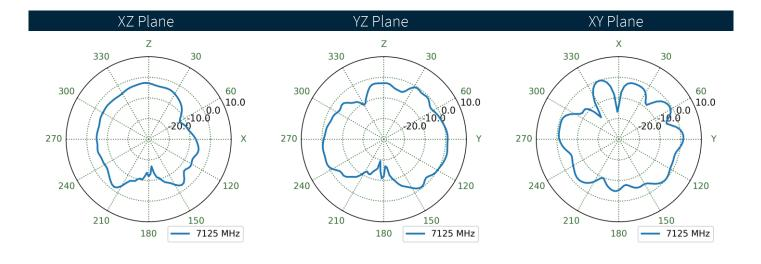






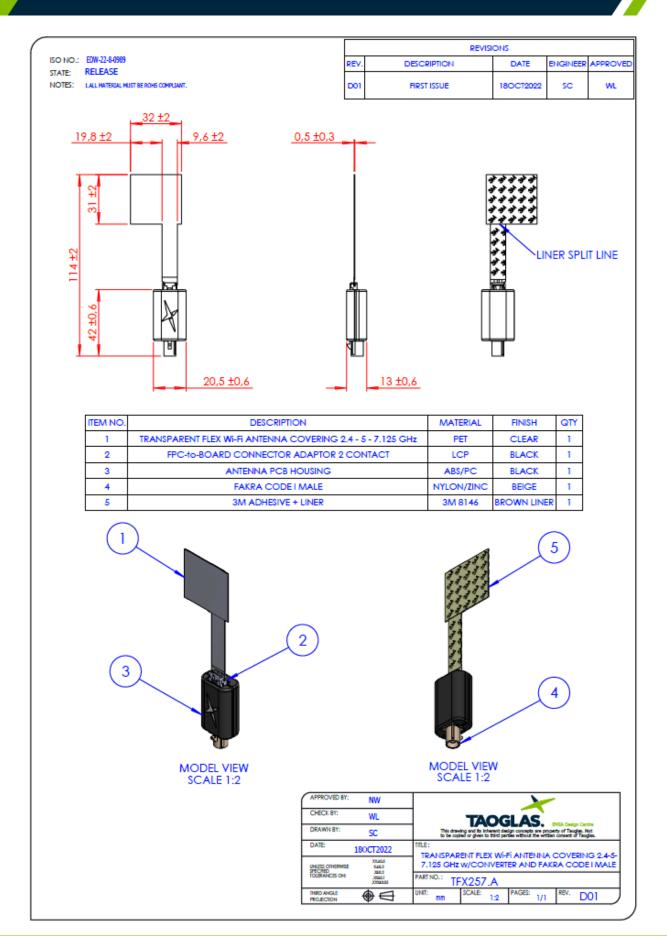








5.







TBD



Changelog for the datasheet

SPE-22-8-163 - TFX257.A

Revision: A (Original First Release)			
Date:	2022-10-14		
Notes:	Initial Release		
NOLES.	initial Nelease		
Author:	Gary West		

#### **Previous Revisions**





# www.taoglas.com