AC-DC Power Supplies



70 Watts

- Energy Efficiency Level VI
- European CoC Tier 2
- <0.15 W Standby Power</p>
- Single Outputs from 12 to 48 V
- -20 °C to 65 °C Operation
- Universal Input
- 3 Year Warranty



Dimensions:

AEJ70:

 $4.72 \times 2.05 \times 1.22''$ (120.0 × 52.0 × 31.0 mm)

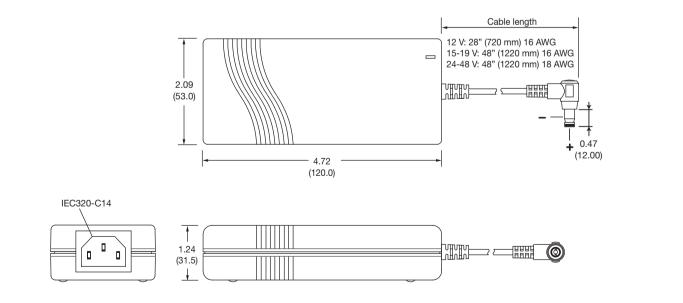
Models & Ratings

Output Power	Output Voltage	Output Current	Total Regulation	Efficiency ⁽¹⁾	Model Number
	12.0 V	5.80 A	±5%	89%	AEJ70US12
	15.0 V	4.65 A	±4%	89%	AEJ70US15
	19.0 V	3.70 A	±3%	89%	AEJ70US19
70 W	24.0 V	3.00 A	±3%	89%	AEJ70US24
	28.0 V	2.50 A	±3%	89%	AEJ70US28
	36.0 V	2.00 A	±3%	89%	AEJ70US36
	48.0 V	1.50 A	±3%	89%	AEJ70US48

Notes

1. Typical average of efficiencies measured at 25%, 50%, 75% and 100% load and 230 VAC input.

Mechanical Details



Notes

- 1. All dimensions shown in inches (mm).
- 2. Weight: 0.6 lbs (300 g) approx.
- 3. Tolerance is ±0.02 (±0.5) maximum, except output cable length which is ±2" (±50 mm)

4. Output connector is 5.5 mm dia. outer barrel, inner dia. is 2.5 mm with a center + and outer shell - polarity.

AC-DC Power Supplies

Notes & Conditions

Units



Input Characteristic Minimum

Input Voltage	90		264	VAC	
Input Frequency	47		63	Hz	
Input Current		1.5		A	Measured at 100VAC
Inrush Current			70	A	230 VAC, cold start at 25 °C
Earth Leakage Current			350	μA	264 VAC, 60 Hz
No Load Input Power			0.15	W	
Input Protection	T2.0A/250 VAC i	internal fuse in line			

Maximum

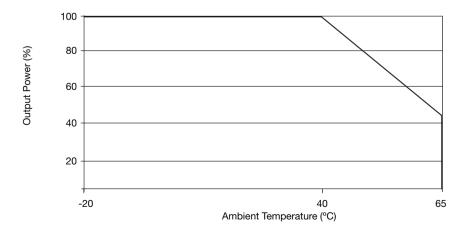
Typical

Output

Characteristic	Min.	Тур.	Max.	Units	Notes & Conditions	
Output Voltage	12		48	VDC	See Models and Ratings table	
Initial Set Accuracy			±2	%	At 60% load	
Minimum Load					No minimum load required	
Start Up Delay			3	S		
Start Up Rise Time			20	ms		
Hold Up Time		8		ms	Full load and 115 VAC	
Line Regulation			±1	%		
Total Regulation				%	See models and ratings table	
Transient Response			5	%	Maximum deviation, recovering to less than 1% within 500 μs for 25% step load	
Ripple and Noise			1	% pk-pk	Measured with 20 MHz Bandwidth and 10 μF electrolytic in parallel with 0.1 μF ceramic capacitor.	
Overshoot			10	%	At turn on / turn off	
Overload Protection	115		185	%		
Overvoltage Protection	112		140	%	Auto recovery	
Short Circuit Protection	Trip and restart	Trip and restart (hiccup), auto resetting				
Temperature Coefficient		0.04		%/°C		

Environmental Characteristic Minimum Typical Maximum Units Notes & Conditions Operating Temperature -20 +65 °C Derate from 100% load at 40 °C to 42% load at 65C Natural convection Cooling Operating Humidity 5 90 %RH Non-condensing °C -40 +85 Storage Temperature **Operating Altitude** 5000 m Shock IEC68-2-27, 30 g, 11 ms half sine, 3 times in each of 6 axes Vibration IEC68-2-6, 10-500 Hz, 2 g 10 mins/sweep, 60 mins for each of 3 axes

Derating Curve



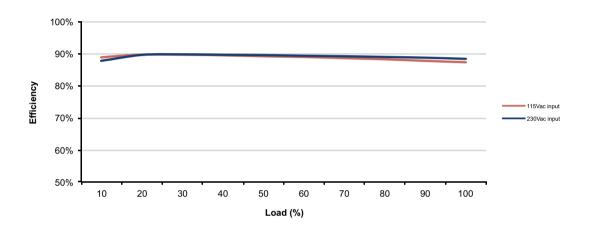
AC-DC Power Supplies



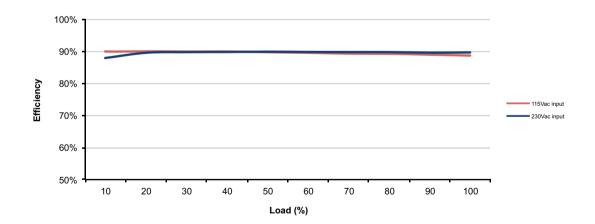
General					
Characteristic	Minimum	Typical	Maximum	Units	Notes & Conditions
Efficiency		89		%	See Models and Ratings table and curves.
Isolation: Input to Output	3000			VAC	
Input to Ground	1500			VAC	
Output to Ground					Negative output is connected to ground
Switching Frequency		65		kHz	
Power Density			5.9	W/in³	
Mean Time Between Failure	286			kHrs	MIL-HDBK-217F at 25 °C GB for 24 V version
Weight		0.6 (300)		lb (g)	

Efficiency Curves

AEJ70US12



AEJ70US24



EMC: Emissions

Phenomenon	Standard	Test Level	Notes & Conditions
Emissions	EN55032	Level B	Conducted & Radiated
Harmonic Current	EN61000-3-2	Class A	
Voltage Flicker	EN61000-3-3		



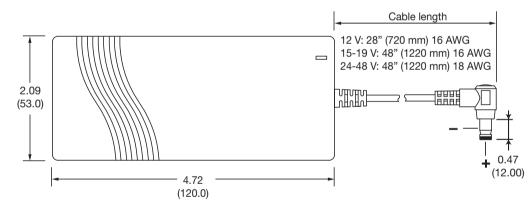
EMC: Immunity

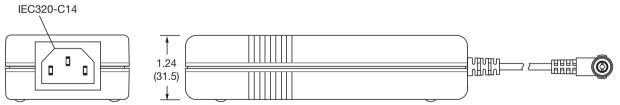
Phenomenon	Standard	Test Level	Criteria	Notes & Conditions
ESD	EN61000-4-2	±8 kV Air, ±6 kV contact	A	
Radiated	EN61000-4-3	3 V/m	A	
EFT/Burst	EN61000-4-4	2	A	
Surge	EN61000-4-5	Installation Class 3	A	
Conducted	EN61000-4-6	3 V	A	
Magnetic Fields	EN61000-4-8	3 A/m	A	
		Dip: 30% 500 ms	A/B	High Line/Low Line
Dips and Interruptions	EN61000-4-11	Dip: 60% 100 ms	A/B	High Line/Low Line
		Int: 100% 5000 ms	В	
		Int: 100% 10 ms	A	

Safety Approvals

Certification	Safety Standard	Notes & Conditions
UL	UL62368-1	
EN	EN62368-1	
СВ	IEC62368-1	
AU/NZ	AU/NZ 60950.1	
CE	Meets all applicable directives	
UKCA	Meets all applicable legislation	

Mechanical Details





Notes

1. All dimensions shown in inches (mm).

2. Weight: 0.6 lbs (300 g) approx.

3. Tolerance is ±0.02 (±0.5) maximum, except output cable length which is ±2" (±50 mm)

4. Output connector is 5.5 mm dia. outer barrel, inner dia. is 2.5 mm with a center + and outer shell - polarity.