

2866323

https://www.phoenixcontact.com/in/products/2866323

Please be informed that the data shown in this PDF document is generated from our online catalog. Please find the complete data in the user documentation. Our general terms of use for downloads are valid.



Primary-switched TRIO POWER power supply for DIN rail mounting, input: 1-phase, output: 24 V DC/10 A

Product description

TRIO POWER power supplies with standard functionality

TRIO POWER is particularly suited to standard machine production, thanks to 1- and 3-phase versions up to 960 W. The wide-range input and the international approval package enable worldwide use.

The robust metal housing, the high electric strength, and the wide temperature range ensure a high level of power supply reliability.

Your advantages

- Use the third negative terminal block as a grounding terminal block and minimize installation costs
- Rugged design with metal housing and wide temperature range from -25 to +70°C
- Maximum operational reliability thanks to high MTBF (mean time between failures) of more than 500,000 hours and high dielectric strength of up to 300 V AC.
- · Compensation of voltage drops by means of output voltage that can be adjusted on the front

Commercial data

Item number	2866323
Packing unit	1 pc
Minimum order quantity	1 pc
Sales key	CMP
Product key	CMPT13
Catalog page	Page 175 (C-6-2013)
GTIN	4046356046657
Weight per piece (including packing)	1,554 g
Weight per piece (excluding packing)	1,400 g
Customs tariff number	85044083
Country of origin	CN



2866323

https://www.phoenixcontact.com/in/products/2866323

Technical data

Input data

AC operation

AC operation	
Nominal input voltage range	100 V AC 240 V AC
Input voltage range	85 V AC 264 V AC (Derating < 90 V AC: 2,5 %/V)
Derating	< 90 V AC (2.5 %/V)
Input voltage range AC	85 V AC 264 V AC (Derating < 90 V AC: 2,5 %/V)
Electric strength, max.	300 V AC
Voltage type of supply voltage	AC
Inrush current	< 15 A
Inrush current integral (I ² t)	$0.7 \text{ A}^2\text{s}$
AC frequency range	45 Hz 65 Hz
Mains buffering time	> 24 ms (120 V AC)
	> 24 ms (230 V AC)
Current consumption	3 A (100 V AC)
	1.5 A (240 V AC)
Nominal power consumption	272 VA
Protective circuit	Transient surge protection; Varistor
Power factor (cos phi)	0.99
Typical response time	<1s
Input fuse	6.3 A (slow-blow, internal)
Permissible backup fuse	B10 B16
Recommended breaker for input protection	10 A 16 A (Characteristics B, C, D, K)
Discharge current to PE	< 3.5 mA

Output data

Efficiency	89 % (for 230 V AC and nominal values)
Output characteristic	U/I
Nominal output voltage	24 V DC ±1 %
Setting range of the output voltage (U _{Set})	22.5 V DC 29.5 V DC (> 24 V DC, constant capacity restricted)
Nominal output current (I _N)	10 A (U _{OUT} = 24 V DC)
Derating	55 °C 70 °C (2.5%/K)
Feedback voltage resistance	35 V DC
Protection against overvoltage at the output (OVP)	< 35 V DC
Max. capacitive load	unlimited
Active current limitation	Approx. 14 A (for short-circuit)
Control deviation	< 1 % (change in load, static 10 % 90 %)
	< 2 % (change in load, dynamic 10 % 90 %)
	< 0.1 % (change in input voltage ±10 %)
Residual ripple	< 10 mV _{PP}
Output power	240 W
Peak switching voltages nominal load	< 50 mV _{PP}



2866323

https://www.phoenixcontact.com/in/products/2866323

Maximum no-load power dissipation	6.7 W
Power loss nominal load max.	30 W
Rise time	< 2 ms (U _{OUT} (10 % 90 %))
Connection in parallel	yes, for redundancy and increased capacity
Connection in series	yes

Connection data

Input

Connection method	Screw connection
Conductor cross section, rigid min.	0.2 mm²
Conductor cross section, rigid max.	2.5 mm²
Conductor cross section flexible min.	0.2 mm ²
Conductor cross section flexible max.	2.5 mm²
Conductor cross section AWG min.	24
Conductor cross section AWG max.	14
Stripping length	9 mm
Screw thread	M2,5
Tightening torque, min	0.4 Nm
Tightening torque max	0.5 Nm

Output

Connection method	Screw connection
Conductor cross section, rigid min.	0.2 mm ²
Conductor cross section, rigid max.	2.5 mm²
Conductor cross section flexible min.	0.2 mm ²
Conductor cross section flexible max.	2.5 mm²
Conductor cross section AWG min.	24
Conductor cross section AWG max.	14
Stripping length	9 mm
Screw thread	M2,5
Tightening torque, min	0.4 Nm
Tightening torque max	0.5 Nm

Signaling

Types of signaling	LED
Operating voltage display	Green LED

Signal output

Status display	"DC OK" LED green
Note on status display	U _{OUT} < 0.9 x U _N : LED flashing

Electrical properties

Insulation voltage input/output	4 kV AC (type test)
	2 kV AC (routine test)
Insulation voltage output / PE	500 V DC (type test)



2866323

https://www.phoenixcontact.com/in/products/2866323

Insulation voltage input / P	Insulation voltage input / PE	2 kV AC (type test)
		2 kV AC (routine test)
Pr	oduct properties	
	Product type	Power supply
	Product family	TRIO POWER
	MTBF (IEC 61709, SN 29500)	> 981000 h (40 °C)
	Insulation characteristics	

2

I (with PE connection)

Dimensions

Protection class

Overvoltage category

Degree of pollution

Dimensional drawing	152.5
Width	60 mm
Height	130 mm
Depth	152.5 mm
Installation dimensions	
Installation distance right/left	0 mm / 0 mm
Installation distance top/bottom	50 mm / 50 mm

Mounting

Mounting type	DIN rail mounting
Assembly instructions	alignable: horizontally 0 mm, vertically 50 mm
Mounting position	horizontal DIN rail NS 35, EN 60715
With protective coating	No

Material specifications

Housing material	Metal
Type of housing	Steel sheet, zinc-plated
Side element version	Aluminum

Environmental and real-life conditions

Ambient conditions

Degree of protection	IP20	
Ambient temperature (operation)	-25 °C 70 °C (> 55° C derating : 2.5%/K)	
Ambient temperature (storage/transport)	-40 °C 85 °C	
Climatic class	3K3 (in acc. with EN 60721)	
Max. permissible relative humidity (operation)	≤ 95 % (at 25 °C, non-condensing)	



2866323

https://www.phoenixcontact.com/in/products/2866323

	Shock	18 ms, 30g, in each space direction (according to IEC 60068-2-27)
	Vibration (operation)	< 15 Hz, amplitude ±2.5 mm (according to IEC 60068-2-6)
		15 Hz 150 Hz, 2.3g, 90 min.
Sta	andards and regulations	
	Standard – Electronic equipment for use in electrical power installations and their assembly into electrical power installations	EN 50178/VDE 0160 (PELV)
	Standard – Limitation of mains harmonic currents	EN 61000-3-2
	Standard - Electrical safety	EN 60950-1/VDE 0805 (SELV)
	Standard – Protection against shock currents, basic requirements for protective separation in electrical equipment	EN 50178
	Standard – Safety extra-low voltage	EN 60950-1 (SELV)
		EN 60204 (PELV)
	Standard - Safe isolation	DIN VDE 0100-410
App	provals	
	UL approvals	UL/C-UL listed UL 508
		UL/C-UL Recognized UL 60950-1
_		
C	Conformity/Approvals	0
	SIL in accordance with IEC 61508	0
EM	C data	
	Low Voltage Directive	Conformance with Low Voltage Directive 2014/35/EC
	EMC requirements for noise emission	EN 61000-6-3
		EN 61000-6-4
	EMC requirements for noise immunity	EN 61000-6-1
		EN 61000-6-2
	Electromagnetic compatibility	Conformance with EMC Directive 2014/30/EU
E	Electrostatic discharge	
	Standards/regulations	EN 61000-4-2
Е	Electrostatic discharge	
	Contact discharge	6 kV (Test Level 3)
	Discharge in air	8 kV (Test Level 3)
	Comments	Criterion A
Е	Electromagnetic HF field	
	Standards/regulations	EN 61000-4-3
E	Electromagnetic HF field	
	Frequency range	80 MHz 1 GHz
	Test field strength	10 V/m
	Frequency range	1 GHz 2 GHz
	Test field strength	10 V/m



2866323

https://www.phoenixcontact.com/in/products/2866323

Frequency range	2 GHz 3 GHz
Test field strength	10 V/m
Comments	Criterion A
Fast transients (burst)	
Standards/regulations	EN 61000-4-4
Fast transients (burst)	
Input	4 kV (Test Level 4 - asymmetrical)
Output	4 kV (Test Level 4 - asymmetrical)
Signal	2 kV (Test Level 3 - asymmetrical)
Comments	Criterion A
Surge voltage load (surge)	
Standards/regulations	EN 61000-4-5
Input	2 kV (Test Level 3 - symmetrical)
	4 kV (Test Level 4 - asymmetrical)
Output	1 kV (Test Level 2 - symmetrical)
	2 kV (Test Level 3 - asymmetrical)
Comments	Criterion A
Conducted interference	
Standards/regulations	EN 61000-4-6
Conducted interference	
Frequency range	0.15 MHz 80 MHz
Comments	Criterion A
Voltage	10 V (Test Level 3)
Conducted interference	
Frequency range	0.15 MHz 80 MHz
Comments	Criterion A
Voltage	10 V (Test Level 3)
Voltage dips	
Standards/regulations	EN 61000-4-11
Emitted interference	
Standards/regulations	EN 61000-6-3
Radio interference voltage in acc. with EN 55011	EN 55011 (EN 55022) Class B, area of application: Industry and residential
Emitted radio interference in acc. with EN 55011	EN 55011 (EN 55022) Class B, area of application: Industry and residential

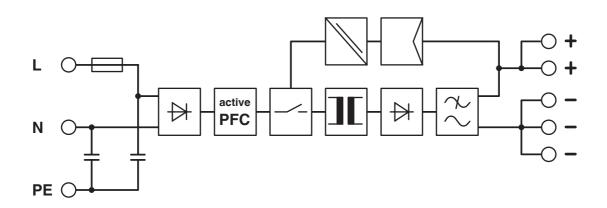


https://www.phoenixcontact.com/in/products/2866323

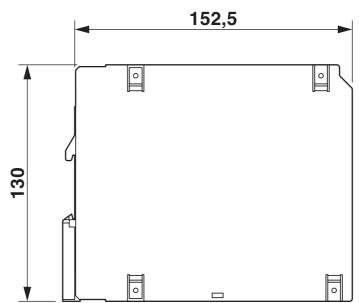


Drawings

Block diagram



Dimensional drawing





2866323

https://www.phoenixcontact.com/in/products/2866323

Approvals

To download certificates, visit the product detail page: https://www.phoenixcontact.com/in/products/2866323



cUL Recognized

Approval ID: FILE E 211944



UL Recognized

Approval ID: FILE E 211944



EAC

Approval ID: EAC-Zulassung



EAC

Approval ID: EAC-Zulassung



UL Listed

Approval ID: FILE E 123528



cUL Listed

Approval ID: FILE E 123528



EAC

Approval ID: RU S-DE.BL08.W.00764



UL Recognized

Approval ID: FILE E 211944



cUL Recognized

Approval ID: FILE E 211944



cUL Listed

Approval ID: FILE E 123528




UL Listed

Approval ID: FILE E 123528



2866323

https://www.phoenixcontact.com/in/products/2866323



EAC
Approval ID: RU S-DE.BL08.W.00764

EAC
Approval ID: RU S-DE.BL08.W.00764



2866323

https://www.phoenixcontact.com/in/products/2866323

Classifications

ECLASS

	ECLASS-11.0	27040701		
	ECLASS-12.0	27040701		
	ECLASS-13.0	27040701		
ETIM				
	ETIM 8.0	EC002540		
UNSPSC				
	UNSPSC 21.0	39121000		



2866323

https://www.phoenixcontact.com/in/products/2866323

Environmental product compliance

REACh SVHC	Lead 7439-92-1
China RoHS	Environmentally Friendly Use Period = 25;
	For information on hazardous substances, refer to the manufacturer's declaration available under "Downloads"



2866323

https://www.phoenixcontact.com/in/products/2866323

Accessories

UWA 182/52 - Mounting adapter

2938235

https://www.phoenixcontact.com/in/products/2938235



Universal wall adapter for securely mounting the device in the event of strong vibrations. The device is screwed directly onto the mounting surface. The universal wall adapter is attached on the top/bottom.

UTA 107 - DIN rail adapter

2853983

https://www.phoenixcontact.com/in/products/2853983

Universal DIN rail adapter, for screwing on switchgear





2866323

https://www.phoenixcontact.com/in/products/2866323

PLT-SEC-T3-230-FM-UT - Type 3 surge protection device

2907919

https://www.phoenixcontact.com/in/products/2907919



Type 2/3 surge protection, consisting of protective plug and base element with screw connection. For single-phase power supply network with integrated status indicator and remote signaling. Nominal voltage: 230 V AC/DC

PLT-SEC-T3-24-FM-UT - Type 3 surge protection device

2907916

https://www.phoenixcontact.com/in/products/2907916



Type 3 surge protection, consisting of protective plug and base element, with integrated status indicator and remote signaling for single-phase power supply networks. Nominal voltage: 24 V AC/DC

Phoenix Contact 2023 © - all rights reserved https://www.phoenixcontact.com

PHOENIX CONTACT (I) Pvt. Ltd. A-58/2, Okhla Industrial Area, Phase - II, New Delhi-110 020

+91.1275.71420 info@phoenixcontact.co.in