

Small and Waterproof Connector for Automotive Interface

ZE064W Series



■Features

1. Small Size (0.64mm terminal, 2.2mm pitch)

Space-saving design contributes to device size reduction.

2. High Vibration Resistance

The female crimp terminal design includes a doublelayer spring, 3-point contact and 3 serrations in order to surpass the intense vibration requirements for devices mounted in the engine room.

3. High Heat Resistance

Can be used at a temperature of 125°C.

4. Waterproof (IP67/IP69K)

Hirose's original waterproof design is compliant with IP67/IP69K when mated. With waterproof performance that withstands high pressure washing, ZE064W is suitable for use as an interface connector for automotive and industrial applications used in harsh environments.

5. Rated Current

5A (Single Pin Power Supply) / 2A (All Pins Power Supply)

6. Mating Keys

Prevents mis-mating when using multiple connectors.

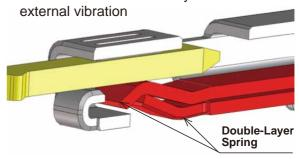
7. Retainer

The retainer prevents incomplete terminal insertion and has high contact reliability during cable routing.

High Vibration Resistance Contact Design

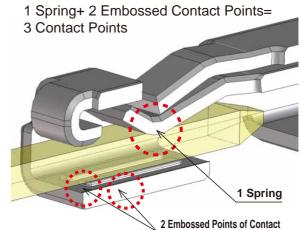
1. Double-layer spring design

Increased contact reliability and resistance to

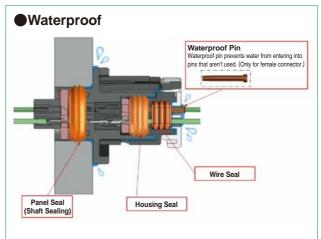


2. 3-Point Contact Desgin

Increased contact force suppresses external vibration



*The terminal is flipped upside down so that the beat can be seen easily.



*Our original waterproof design meets IP67/IP69K standards. (Mated condition)

■Product Specifications

Ratings	Hated Current : 2A (All pins power supply) 5A (Single pin power supply)	Operating Temperature : -40 to +125°C (Includes the temperature rise by current flow) Storage Temperature : -10 to +60°C (Note 1)
	Rated Voltage 60V AC/DC	Storage Humidity Range : Relative humidity 85% or less (no condensation) (Note 1)

Items	Specifications	Conditions
1. Contact Resistance	8mΩ Max.	Measured at 1A DC
2. Insulation Resistance	100MΩ Min.	Measured at 500V DC
3. Withstanding Voltage	There shall be no dielectric breakdown.	Apply 1000V AC for 1 min.
4. Mating Durability	Contact Resistance : $16m\Omega$ Max. No damage, cracks or component breakage.	30 mating cycles (insertion/extraction)
5. Vibration Resistance	No electrical discontinuity of 7Ω or more for $1\mu s$ or more Contact Resistance : $16m\Omega$ Max. No damage, cracks or component breakage.	Frequency: 20 to 200Hz (acceleration: 88m/s²) 3 minutes per cycle (Repeated) 3 directions, 3 hours each.
6. Lock Strength	100N Min.	Breaking strength of the lock is measured while pulled in the direction of the mating axis
7. Humidity Resistance	Contact Resistance : $16m\Omega$ Max. Insulation Resistance : $100M\Omega$ Min.	Left at a temperature of 85°C for 96 hours with a relative humidity of 90 to 95%
8. Thermal Shock	Contact Resistance : $16m\Omega$ Max. Insulation Resistance : $100M\Omega$ Min. No damage, cracks or component breakage.	Temperature -40°C → Room temperature → 125 °C → Room temperature Time : $30 \rightarrow 5 \rightarrow 30 \rightarrow 5$ minutes for 1000 cycles
9. Heat Resistance	Contact Resistance : $16m\Omega$ Max. No damage, cracks or component breakage.	Left at a temperature of 140°C for 120 hours
10. Heat Resistance	Contact Resistance : $16m\Omega$ Max. No damage, cracks or component breakage.	Left at a temperature of -40°C for 120 hours
11. Sulfurous Acid Resistance	Contact Resistance : Power 16m Ω	Left unmated in sulfurous acid gas for 96 hours at a room temperature with a concentration of 25ppm and a humidity of 75% RH or higher
12. High Pressure Washing Resistance	No water infiltration into panel. Insulation Resistance : 100MΩ Min.	After heating for 120 hours at 120°C, spray for 30 sec. at a temperature of 80°C and water pressure of 10MPa at positions 1 through 4. Rotate the mounting table at a speed of 5r/min Nozzle Mounting Table Rotation Axis 5±1 r/min Nozzle Ooo Ooo Ooo Ooo Ooo Ooo Ooo O

Note 1 : Storage temperature is for long-term storage of unused products.

■Materials / Finish

Product Component	Part	Material	Finish
	Housing	PA Resin	Black or Gray
	Retainer	PA Resin	Beige
Female Connector	Seal Cover	PBT Resin	Gray
	Housing Seal	Silicone Rubber	Rouge
	Wire Seal	Silicone Rubber	Rouge
	Housing	PA Resin	Black or Gray
Male Connector	Retainer	PA Resin	Beige
	Panel Seal	Silicone Rubber	Rouge
Waterproof Cap		PBT Resin	Brown
Contacts (Fe	emale, Male)	Copper Alloy	Tin Plating

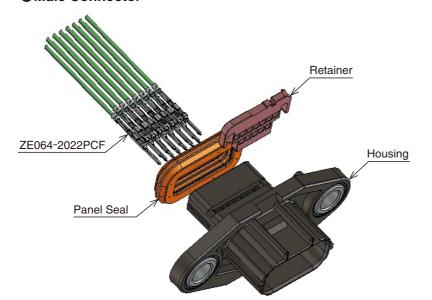
■Product Number Structure

Refer to the chart below when determining the product specifications from the product number. Please select from the product numbers listed in this catalog when placing orders.

Series Name	: ZE064W				
2No. of Pos.	: 8, 14, 24pos.				
3Rows	D double-row *There is no single-row product				
4Connector Type	P : Male S : Female				
6 Housing with Retainer					
6Mating Key	(A) : A Key (B) : B Key				

■Product Configuration (Diagram of 14pos.)

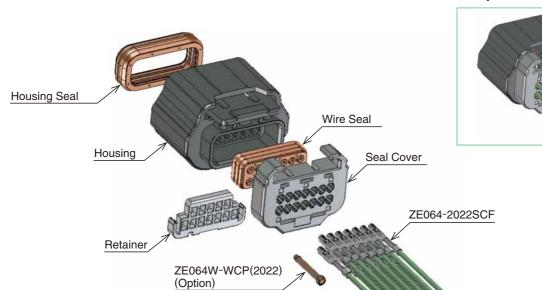
Male Connector



Completed Male Connector



•Female Connector



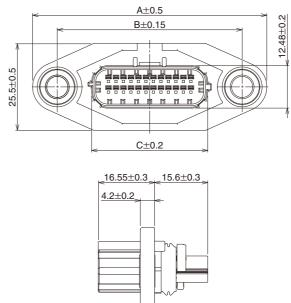
Completed Female Connector

■ZE064W Series Mating Table

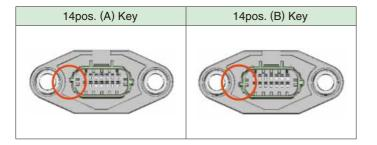
Male Co	onnector	Female Connector		
Housing/Retainer Terminal		Housing/Retainer	Terminal	
ZE064W-8DP-HU/R		ZE064W-8DS-HU/R		
ZE064W-14DP-HU/R	ZE064-2022PCF	ZE064W-14DS-HU/R	ZE064-2022SCF	
ZE064W-24DP-HU/R		ZE064W-24DS-HU/R		

■Male Housing / Retainer



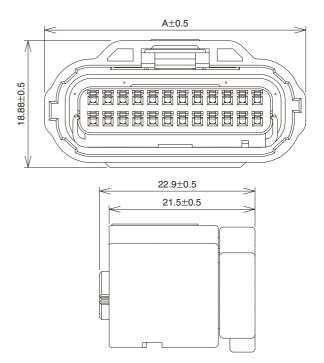


Part No.	HRS No.	Key	No. of Pos.	Α	В	С	Sales Unit
ZE064W-24DP-HU/R(A)	753-2003-0		0.4	68.8	54.3	34.1	250pcs
ZE064W-24DP-HU/R(B)	753-2004-0	(B) Key 24					
ZE064W-14DP-HU/R(A)	753-2008-0	(A) Key	1.4	57.8	43.3	23.1	200000
ZE064W-14DP-HU/R(B)	753-2009-0	(B) Key		57.6	43.3	23.1	300pcs
ZE064W-8DP-HU/R(A)	753-2013-0	(A) Key	0	51.2	36.7	16.5	250000
ZE064W-8DP-HU/R(B)	753-2014-0	(B) Key	8	51.2	1.2 30.7	16.5	350pcs

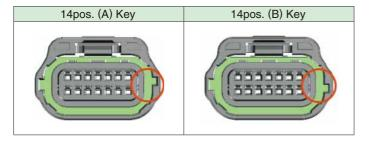


■Female Housing / Retainer



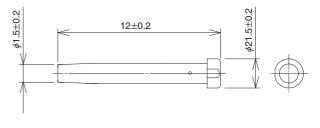


Part No. HRS No.		Key Position	No. of Pos.	Α	Sales Unit
ZE064W-24DS-HU/R(A)	753-2005-0	(A) Key	24	38.5	075000
ZE064W-24DS-HU/R(B)	753-2006-0	(B) Key 24		36.5	275pcs
ZE064W-14DS-HU/R(A)	753-2010-0	(A) Key	14	27.5	480pcs
ZE064W-14DS-HU/R(B)	753-2011-0	(B) Key	14		
ZE064W-8DS-HU/R(A)	753-2015-0	(A) Key	8	20.9	600pcs
ZE064W-8DS-HU/R(B)	753-2016-0	(B) Key	0		



■Waterproof Pin

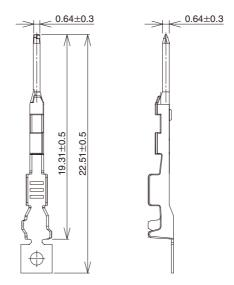




Part No.	HRS No.	Sales Unit
ZE064W-WCP(2022)	753-2007-0	1000pcs per bag

Note: This part is used only with the female connector.

■Male Terminal

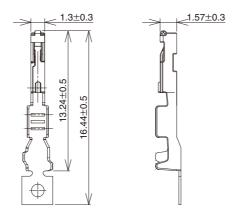


Part No.	HRS No.	Type	Finish	Sales Unit
ZE064-2022PCF	753-2002-0	Reel Terminal	Tin Plating	15,000 pcs per reel

Note 1: The applicable cables are 0.3sq and 0.5sq.

Note 2: Any problems that occur from using tools other than those specified by Hirose are not covered by warranty.

■Female Terminal



Part No.	HRS No.	Туре	Finish	Sales Unit
ZE064-2022SCF	753-2001-0	Reel Terminal	Tin Plating	13,000 pcs per reel

- Note 1 : The applicable cables are 0.3sq and 0.5sq. To ensure waterproof performance the applicable cable diameter range is limited from ϕ 1.4 to 1.7mm.
- Note 2: The female terminal is a waterproof design and is a clean body without a stabilizer. Therefore if inserted in the opposite direction it can be inserted at a force of more than 10N so be careful.
- Note 3: Any problems that occur from using tools other than those specified by Hirose are not covered by warranty.

■Applicable Applicator Tool

Type	Male/Female	Part No.	HRS No.	Applicable Terminal
HRS Crimp Machine	Male Terminal/	CM-105C	901-0001-0	
TITIS CHITIP MACHINE	Female Terminal	CIVI 103C	901 0001 0	
Applicator for HRS	Female Terminal	AP105-ZE064-2022S	901-5241-0	ZE064-2022SCF
Crimping Machine	Male Terminal	AP105-ZE064-2022P	901-5242-0	ZE064-2022PCF
Hand Tool	Female Side	HT802/ZE064-2022S	780-0046-0	ZE064-2022SCF
Harid 100i	Male Side	HT802/ZE064-2022P	780-0047-0	ZE064-2022PCF
Retainer Release Tool	Female Side	ZE064W-DS-HU/R/CV-MD	902-5151-0	_
netainer neiease 100i	Male Side	Can release manually		_
Terminal Extraction Tool	Female Terminal	ZE064-S/RE-MD	902-5149-0	ZE064-2022SCF
Terminal Extraction 1001	Male Terminal	ZE064-P/RE-MD	902-5150-0	ZE064-2022PCF

- Note 1: Any problems that occur from using tools other than those specified by Hirose are not covered by warranty.
- Note 2: Hand tools are developed as a prototype tool during product development. Use an applicator for mass production.
- Note 3: Cut the reel terminal for use with the hand tool.
- Note 4: Crimping work shall be conducted in accordance with the "Crimping Standard" and "Crimping Conditions Table".

■Contact Extraction

●Contact Extraction Tool: ZE064-P/RE-MD, ZE064-S/RE-MD

● Applicable Crimp Contacts: ZE064-2022PCF, ZE064-2022SCF

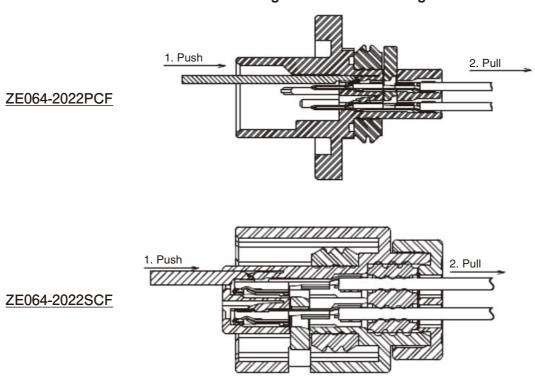
Operation Method

Repair Method

To repair, pull out the contact while pressing the extraction tool in the direction shown in the diagram below. Be careful not to deform the terminal lock or contact portion.

Caution: Do not push the terminal locking part or contact. It may lead to deformation or damage to the housing and other parts. When damaged, please replace it with a new one.

Housing Cross-Sectional Diagram



■Usage Precautions

- 1. Unmating the connector with force may result in damage. If it is difficult to pull out, lightly push it once and then operate the lock to pull it out.
- 2. When inserting or extracting the terminal, always disconnect from the power source first.
- 3. Do not touch the terminals while the power is on since it is very dangerous.
- 4. Contact a sales representative for harness instructions and handling manuals.
- 5. Do not perform insertion or extraction with a live wire. (Live wire insertion/extraction refers to inserting/extracting while electricity is running)

■Usage Environment

Please consult with your Hirose Electric sales representative if your system environmental conditions repeat high and low temperatures.

HIROSE ELECTRIC CO.,LTD.

2-6-3,Nakagawa Chuoh,Tsuzuki-Ku,Yokohama-Shi 224-8540,JAPAN https://www.hirose.com/