

Common mode filters High-speed differential signal line (USB, HDMI, etc.) **TCM-T series**









TCM0403T type













FEATURES

- Thin-film common mode filter based on the thin-film processing techniques and material technology.
- O Has EMC suppression by achieving wide frequency range (cutoff frequency of 8GHz or higher) differential mode transmission while ensuring steeply common mode attenuation at high frequencies(Especially 2.4GHz and 5.0GHz bands) with virtually no affect on the high-speed differential transmission line signal.
- Clineup includes 0403 (L0.45×W0.30×T0.23mm), the industry's smallest thin-film common mode filter.
- Operating temperature range: -25 to +85°C

APPLICATION

O Noise countermeasure for high-speed differential interfaces (USB, HDMI, LVDS, MIPI, etc.) for mobile devices and general consumer products such as smart phones, tablets, wearable devices, and XR devices.

PART NUMBER CONSTRUCTION



CHARACTERISTICS SPECIFICATION TABLE

Common mode attenuation	Cutoff frequency	DC resistance	Rated current	Rated voltage	Insulation resistance	Part No.
		[1 line]				
(dB)	(GHz)typ.	(Ω)	(A)max.	(V)max.	(MΩ)min.	
30min. @5.0GHz	 15.0	1.2±30%	0.050	5	10	TCM0403T-080-2P-T210
18min. @4.0 to 6.0GHz	-15.0	1.2±3070	0.030	5	10	10W04031-000-2F-1210
35min. @2.4GHz	 8.0	3.0±30%	0.035	5	10	TCM0403T-200-2P-T210
18min. @1.9 to 3.3GHz	0.0	3.0±3070	0.033	5	10	1010104031-200-2F-1210

Measurement equipment

Measurement item	Product No.	Manufacturer
Common mode impedance	4291A	Keysight Technologies
DC resistance	4338A	Keysight Technologies
Insulation resistance	4339A	Keysight Technologies

Please be sure to request delivery specifications that provide further details on the features and specifications of the products for proper and safe use. Please note that the contents may change without any prior notice due to reasons such as upgrading.

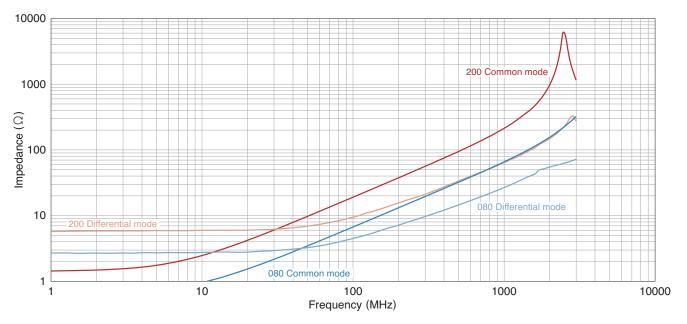


^{*} Equivalent measurement equipment may be used.



TCM0403T type

IMPEDANCE VS. FREQUENCY CHARACTERISTICS

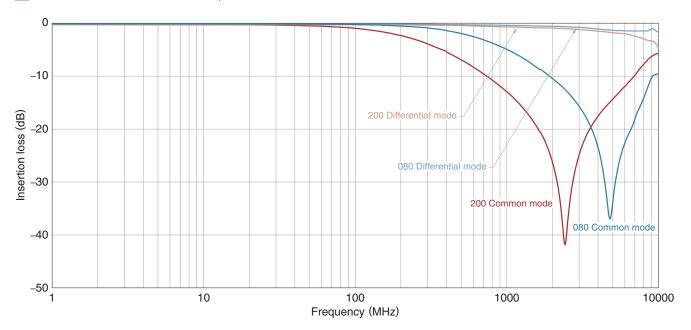


Measurement equipment

Product No.	Manufacturer		
4991A	Keysight Technologies		

^{*} Equivalent measurement equipment may be used.

INSERTION LOSS VS. FREQUENCY CHARACTERISTICS



Measurement equipment

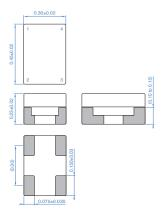
Product No.	Manufacturer
E5071B	Keysight Technologies

^{*} Equivalent measurement equipment may be used.



TCM0403T type

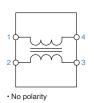
SHAPE & DIMENSIONS



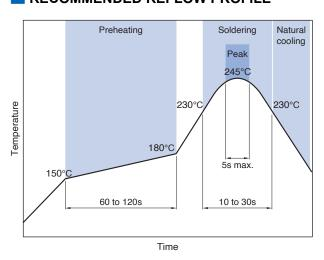
RECOMMENDED LAND PATTERN



CIRCUIT DIAGRAM

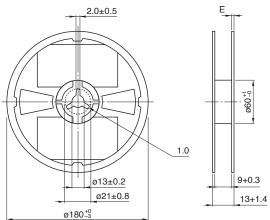


RECOMMENDED REFLOW PROFILE



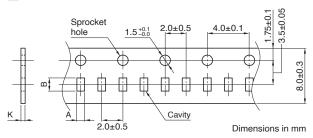
PACKAGING STYLE



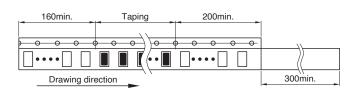


Dimensions in mm

■ TAPE DIMENSIONS



Туре	Α	В	K
TCM0403T	0.35	0.50	0.27



PACKAGE QUANTITY

Package quantity	10,000 pcs/reel

TEMPERATURE RANGE, INDIVIDUAL WEIGHT

Operating temperature range	Storage temperature range *	Individual weight
-25 to +85 °C	-25 to +85 °C	0.2 mg

^{*} The storage temperature range is for after the assembly.



REMINDERS FOR USING THESE PRODUCTS

Before using these products, be sure to request the delivery specifications.

SAFETY REMINDERS

Please pay sufficient attention to the warnings for safe designing when using this products

REMINDERS

С	The storage period is within 6 months. Be sure to follow the storage conditions (temperature: 5 to 40°C, humidity: 20 to 70% RH or less) If the storage period elapses, the soldering of the terminal electrodes may deteriorate.
С	Do not use or store in locations where there are conditions such as gas corrosion (salt, acid, alkali, etc.).
С	Before soldering, be sure to preheat components. The preheating temperature should be set so that the temperature difference between the solder temperature and chip temperature does not exceed 150°C.
С	Soldering corrections after mounting should be within the range of the conditions determined in the specifications. If overheated, a short circuit, performance deterioration, or lifespan shortening may occur.
С	When embedding a printed circuit board where a chip is mounted to a set, be sure that residual stress is not given to the chip due to the overall distortion of the printed circuit board and partial distortion such as at screw tightening portions.
С	Self heating (temperature increase) occurs when the power is turned ON, so the tolerance should be sufficient for the set therma design.
С	Carefully lay out the coil for the circuit board design of the non-magnetic shield type. A malfunction may occur due to magnetic interference.
С	Use a wrist band to discharge static electricity in your body through the grounding wire.
С	Do not expose the products to magnets or magnetic fields.
С	Do not use for a purpose outside of the contents regulated in the delivery specifications.
С	The products listed on this catalog are intended for use in general electronic equipment (AV equipment, telecommunications equipment home appliances, amusement equipment, computer equipment, personal equipment, office equipment, measurement equipment industrial robots) under a normal operation and use condition.
	The products are not designed or warranted to meet the requirements of the applications listed below, whose performance and/or quality require a more stringent level of safety or reliability, or whose failure, malfunction or trouble could cause serious damage to society, person or property.
	If you intend to use the products in the applications listed below or if you have special requirements exceeding the range or conditions set forth in the each catalog, please contact us.

- (1) Aerospace/aviation equipment
- (2) Transportation equipment (cars, electric trains, ships, etc.)
- (3) Medical equipment
- (4) Power-generation control equipment
- (5) Atomic energy-related equipment
- (6) Seabed equipment

- (7) Transportation control equipment
- (8) Public information-processing equipment
- (9) Military equipment
- (10) Electric heating apparatus, burning equipment
- (11) Disaster prevention/crime prevention equipment
- (12) Safety equipment
- (13) Other applications that are not considered general-purpose applications

When designing your equipment even for general-purpose applications, you are kindly requested to take into consideration securing protection circuit/device or providing backup circuits in your equipment.