AK5

Request Samples



Check Inventory



5.0 x 3.2 x 1.3 mm RoHS/RoHS II Compliant MSL Level = 1

A

ESD Sensitive

Ph

Features

- 3rd overtone solution
- Ultra-Low jitter: 75 fs typ RMS (F= 156.25MHz LVPECL)
- Frequency range: 100MHz to 212.5MHz
- Lowest in-class power consumption (16mA typ LVDS)
- ± 20ppm & ± 25ppm stability (-40 to +85°C) options available (dependent on frequency)
- 3.3V, 2.5V, 1.8V Vdd supply
- LVPECL, LVDS, & HCSL differential output options
- Output enable standard

Applications

- Networking and communications
- Gigabit Ethernet
- Fibre Channel
- SONET/SDH
- RF systems, base stations (BTS)
- Datacenter
- PCI Express
- Test & measurement

Common Key Electrical Specifications

Parameters		Min.	Тур.	Max.	Units	Notes
Frequency Range		100		212.5	MHz	
Standard Available Frequencies		100MHz 122.88MHz 125MHz 148.5MHz 156.25MHz 200MHz 212.5MHz				Contact Abracon for availability of frequencies not listed
		2.97	3.3	3.63		Option "A"
Supply Voltage (Vdd) [N	ote 1]	2.37	2.5	2.62	V	Option "B"
		1.71	1.8	1.89		Option "C"
	LVPECL		30	50		@ 200MHz; @ Vdd=3.3V
Supply Current (Idd)	LVDS		16	27	mA	@ 200MHz; @ Vdd=3.3V
	HCSL		17	30		@ 200MHz; @ Vdd=3.3V
Operating Temperature	Operating Temperature Range			+70	°C	Option "D"
Operating Temperature				+85		Option "F" or "Q"
Storage Temperature		-55		+150	°C	
Frequency Accuracy (Initial Set- Tolerance) at time of shipment (Pre- Reflow) @ +25°C		-10	<±5	+10	ppm	Relative to carrier frequency
Frequency Stability over [Note 2, 3] Operating Temperature Range		-15		+15		Option "D" (-20°C to +70°C)
		-20		+20	ppm	Option "Q" (-40°C to +85°C)
		-25		+25		Option "F" (-40°C to +85°C)
Aging over 20 Year Product Life [Note 4]		-15		+15	ppm	



AK5

Request Samples



Check Inventory

ESD Sensitive



5.0 x 3.2 x 1.3 mm RoHS/RoHS II Compliant MSL Level = 1

Common Key Electrical Specifications Cont.

Parameters		Min.	Тур.	Max.	Units	Notes	
All-Inclusive Frequency Accuracy (Total			-40		+40		Option "D" (-20°C to +70°C)
Stability) over 20 Year Product Life [Notes 4, 5]		-45		+45		Option "Q" (-40°C to +85°C)	
		-50		+50	- ppm	Option "F" (-40°C to +85°C)	
		LVPECL		0.2	0.4		@ Vdd=3.3V, R_L =50 Ω
		LVFECL		0.3	0.6		@ Vdd=2.5V, R_L =50 Ω
				0.15	0.4		@ Vdd=3.3V, R_L =100 Ω
Rise (Tr) / Fall	(Tf) Time	LVDS		0.15	0.4		@ Vdd=2.5V, R_L =100 Ω
20% to 80% Vp	eak to peak			0.3	0.5	ns	@ Vdd=1.8V, R_L =100 Ω
				0.3	0.5		@ Vdd=3.3V, R_L =50 Ω to GND
		HCSL		0.3	0.5		@ Vdd=2.5V, R_L =50 Ω to GND
				0.3	0.6		@ Vdd=1.8V, R_L =50 Ω to GND
Duty Cycle		45		55	%		
Start-up Time [Note 2]			< 2	5.0	ms		
Differential		V _{OH}	Vdd-1.03		Vdd-0.88		RL=50Ω to Vdd-2.0V on both outputs
Output High	I I V/DECT	V_{OL}	Vdd-1.85		Vdd-1.60		
Voltage	LUDG	V_{OH}		1.40	1.60	1	RL=100Ω between
(V_{OH})	LVDS	V_{OL}	0.90	1.10		V	both outputs
Output Low		V_{OH}	0.40	0.74	0.85	1	RL=50Ω to ground on each output
Voltage (V _{OL})	HCSL	V _{OL}	-0.15	0.00	0.15		
Output Voltage Swing		0.595	0.750	0.930		LVPECL	
		0.250	0.350	0.450	V	LVDS	
			0.620	0.700	0.780		HCSL
O	0 D' 11 C		0.7*(V _{dd})			V	Output Enable or No Connect
Output Enable & Disable Control				0.3*(V _{dd})		Output Disable (High Impedance)	
Output Enable Time			< 1	5.0	ms		
Output Disable Time				0.2	μs		
Output Disable Current Consumption				< 10	μΑ	$OE \le 0.3V$	
RMS Phase		LVPECL		115	140		@ Vdd=3.3V
Jitter [Note 6, 7, 8]				115	140	fsec	@ Vdd=2.5V
@ +25°C	@ 200	@ 200 LVDC		125	150		@ Vdd=3.3V
	MHz	LVDS		65	90		@ Vdd=2.5V
(12kHz-	12kHz-	HCSL		120	145		@ Vdd=3.3V
20MHz BW)		ICSL		125	150		@ Vdd=2.5V

Note 1: Supply voltage (Vdd) = 1.8V option not available with LVPECL output

Note 2: Relative to initial measured frequency @ +25°C

Note 3: Option Q only available in select frequencies. Please contact Abracon for availability

Note 4: Relative to post-reflow frequency

Note 5: Includes temperature stability, initial frequency accuracy, load pulling, power supply variation, and 20-year aging



ClearClockTM Oscillator Family | Low Jitter | 5.0x3.2mm XO

AK5

Request Samples



Check Inventory

ESD Sensitive



5.0 x 3.2 x 1.3 mm RoHS/RoHS II Compliant

MSL Level = 1

Common Key Electrical Specifications Cont.

Parameters			Min.	Тур.	Max.	Units	Notes
	@ 156.25 MHz	LVPECL		75	100		@ Vdd=3.3V
		LVPECL		80	105	fsec	@ Vdd=2.5V
		LVDS		75	100		@ Vdd=3.3V
				100	125		@ Vdd=2.5V
		HCSL		120	145		@ Vdd=3.3V
		псы		120	145		@ Vdd=2.5V
		LVPECL		75	100		@ Vdd=3.3V
				80	105		@ Vdd=2.5V
	@ 148.5 MHz	LVDS		125	150	fsec	@ Vdd=3.3V
	@ 146.3 WIIIZ	LVDS		120	145	1860	@ Vdd=2.5V
		HCSL		115	140	- - -	@ Vdd=3.3V
		псы		115	140		@ Vdd=2.5V
		LVPECL		95	120		@ Vdd=3.3V
				125	150		@ Vdd=2.5V
	@ 125 MHz	LVDS		185	210	fsec	@ Vdd=3.3V
RMS Phase Jitter				175	300		@ Vdd=2.5V
[Note 6, 7, 8]				145	170		@ Vdd=1.8V
@ +25°C		HCSL		135	160		@ Vdd=3.3V
(12kHz- 20MHz BW)				125	150		@ Vdd=2.5V
				135	160		@ Vdd=1.8V
	@ 122.88 MHz	LVPECL		105	130	fsec	@ Vdd=3.3V
				115	140		@ Vdd=2.5V
		LVDS		195	220		@ Vdd=3.3V
				180	205		@ Vdd=2.5V
				145	170		@ Vdd=1.8V
		HCSL		125	150		@ Vdd=3.3V
				115	140		@ Vdd=2.5V
				180	205		@ Vdd=1.8V
	@ 100 MHz	LVPECL		185	210		@ Vdd=3.3V
				160	185	fsec	@ Vdd=2.5V
		LVDS		305	330		@ Vdd=3.3V
				300	325		@ Vdd=2.5V
				195	220		@ Vdd=1.8V
		HCSL		170	195		@ Vdd=3.3V
				180	205		@ Vdd=2.5V
				175	200		@ Vdd=1.8V

Note 6: Guaranteed by characterization; RMS Phase Jitter specifications are inclusive of any spurs

Note 7: Phase jitter measured with Keysight E5052B Signal Source Analyzer

Note 8: Refer to the next section for phase noise test setup and representative phase noise plots



ClearClockTM Oscillator Family | Low Jitter | 5.0x3.2mm XO

AK5

Request Samples



Check Inventory

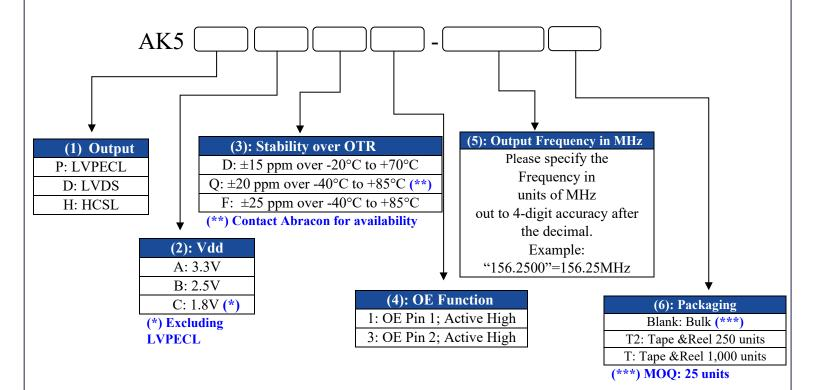
ESD Sensitive



5.0 x 3.2 x 1.3 mm RoHS/RoHS II Compliant

MSL Level = 1

Options and Part Identification [Note 10]



<u>Part Number Example:</u>

AK5PAF1-156.2500 AK5PAF1-156.2500T2 AK5PAF1-156.2500T

Note 10: Contact Abracon for non-standard part number configurations and/or requests with carrier frequency callouts up to 5 & 6 digit accuracy after the decimal



AK5

Request Samples (>)



Check Inventory

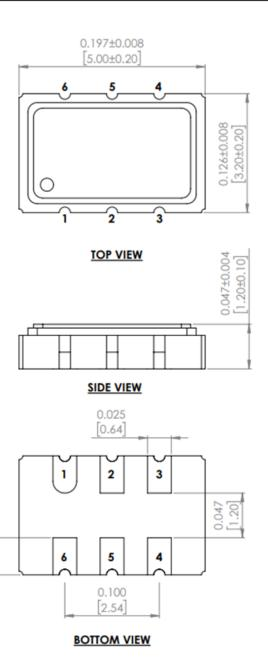
ESD Sensitive



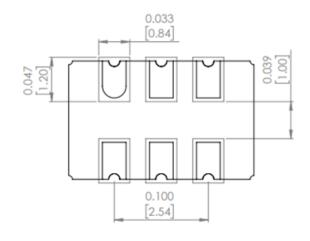
5.0 x 3.2 x 1.3 mm RoHS/RoHS II Compliant

MSL Level = 1

Mechanical Dimensions



Recommended Land Pattern



Case 1 Pin #1=Output Enable/Disable Function where OE is Active HIGH		<u>Case 2</u> Pin #2=Output Enable/Disable Function where OE is Active HIGH		
Pin	Pin Description		Description	
#1	Output Enable = Logic High, "1", Vdd	#1	No Connect	
#1	Output Disable = Logic Low, "0", GND	# 2	Output Enable = Logic High, "1", Vdd	
# 2	No Connect	# 2	Output Enable = Logic Low, "0", GND	
#3	GND	# 3	GND	
# 4	Output	# 4	Output	
# 5	Complementary output	# 5	Complementary output	
# 6	Supply Voltage (Vdd)	# 6	Supply Voltage (Vdd)	

REVISED: 10-06-22

Dimensions: inches (mm)



0.039

AK5

Request Samples



Check Inventory

ESD Sensitive

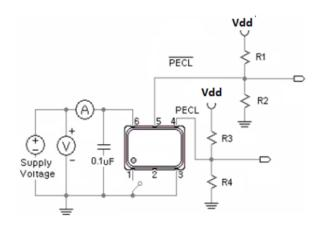


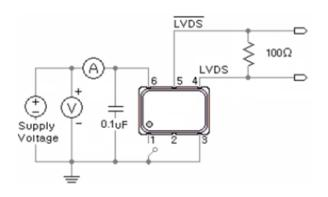
5.0 x 3.2 x 1.3 mm RoHS/RoHS II Compliant MSL Level = 1

Recommended Test Circuit [Note 11]

LVPECL

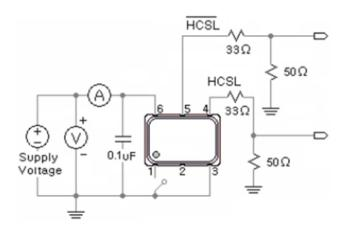
LVDS





Vdd= 3.3V: R1=R3= 127Ω ; R2=R4= 82.5Ω Vdd= 2.5V: R1=R3= 250Ω ; R2=R4= 62.5Ω

HCSL



Note 11: Recommended test circuit images are representative of when the OE Function is located on Pin 1; when the OE Function is located on Pin 2, then Pin 1=No Connect & Pin 2=OE or No Connect.



AK5

Request Samples



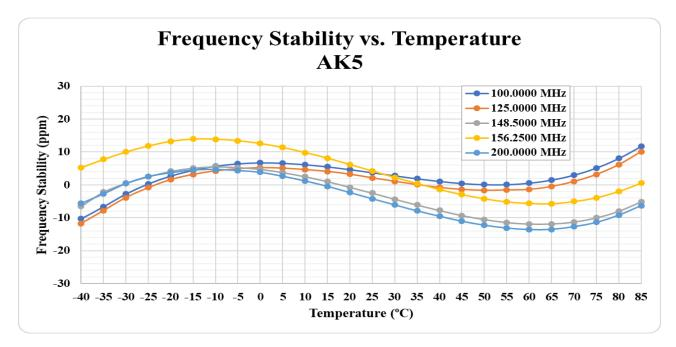
Check Inventory

ESD Sensitive

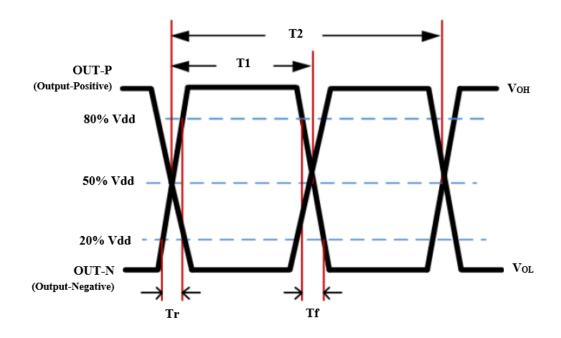


5.0 x 3.2 x 1.3 mm RoHS/RoHS II Compliant MSL Level = 1

Typical Frequency vs. Temperature Characteristics



Differential Output Wave from





AK5

Request Samples



Check Inventory

ESD Sensitive



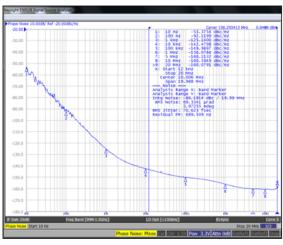
5.0 x 3.2 x 1.3 mm RoHS/RoHS II Compliant MSL Level = 1

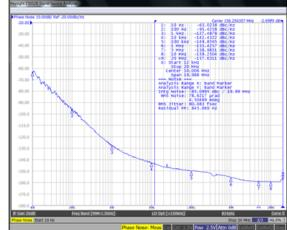
Phase Noise Test Setup [Note 9]

- Keysight E5052B Signal Source Analyzer
- Integration Bandwidth = 12kHz to 20MHz
- Spurious Activity (entire plot trace) = Not omitted (Normalized in dBc/Hz)
- Specifed Spur Omission Function = Not enabled
- IF Gain = $\overline{20}$ dB
- Correlation = 5
- Average = 3

 $F{=}156.2500MHz \mid V_{dd}{=}3.3V \mid LVPECL$ RMS Phase Jitter = 70 fsec

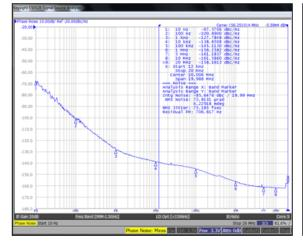
F=156.2500MHz | V_{dd}=2.5V | LVPECL RMS Phase Jitter = 80 fsec

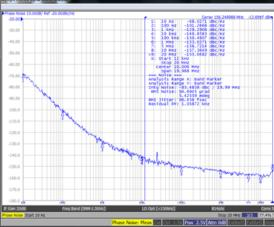




F=156.2500MHz | V_{dd}=3.3V | LVDS RMS Phase Jitter = 75 fsec

 $F{=}156.2500MHz \mid V_{dd}{=}2.5V \mid LVDS$ RMS Phase Jitter = 96 fsec





REVISED: 10-06-22

Note 9: Contact Abracon for phase noise plots at alternative supply voltage (V_{dd}) & differential output formats



AK5

Request Samples



Check Inventory



5.0 x 3.2 x 1.3 mm RoHS/RoHS II Compliant MSL Level = 1

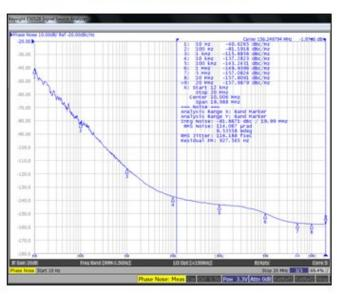


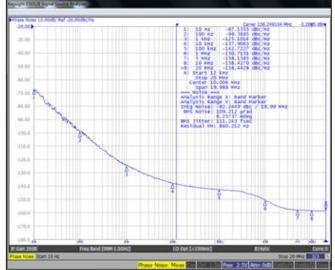
ESD Sensitive

ve

Representative Phase Noise Plots @ +25°C [Note 9]

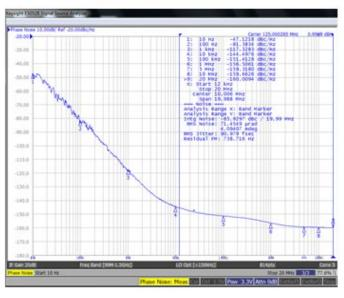
F=156.2500MHz | V_{dd}=3.3V | HCSL RMS Phase Jitter = 116 fsec F=156.2500MHz | V_{dd}=2.5V | HCSL RMS Phase Jitter = 111 fsec

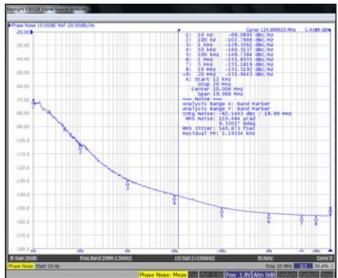




F=125.0000MHz | V_{dd}=3.3V | LVPECL RMS Phase Jitter = 90 fsec







Note 9: Contact Abracon for phase noise plots at alternative supply voltage (V_{dd}) & differential output formats



AK5

Request Samples



Check Inventory

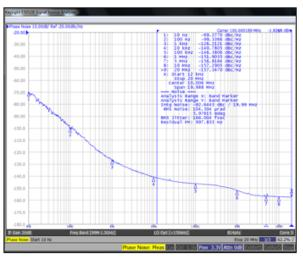
ESD Sensitive

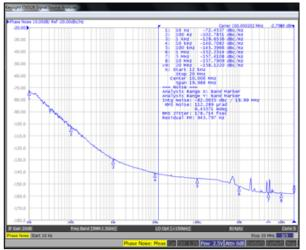


5.0 x 3.2 x 1.3 mm RoHS/RoHS II Compliant MSL Level = 1

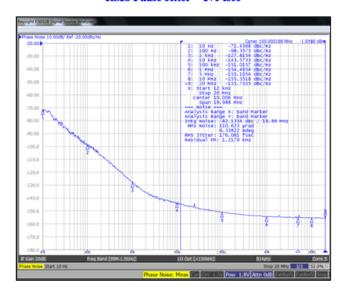
Representative Phase Noise Plots @ +25°C Cont. [Note 9]

F=100.0000MHz | V_{dd}=3.3V | HCSL RMS Phase Jitter = 166 fsec F=100.0000MHz | V_{dd}=2.5V | HCSL RMS Phase Jitter = 178 fsec





F=100.0000MHz | V_{dd}=1.8V | HCSL RMS Phase Jitter = 176 fsec



Note 9: Contact Abracon for phase noise plots at alternative supply voltage (V_{dd}) & differential output formats



ClearClockTM Oscillator Family | Low Jitter | 5.0x3.2mm XO

AK5

Request Samples



Check Inventory

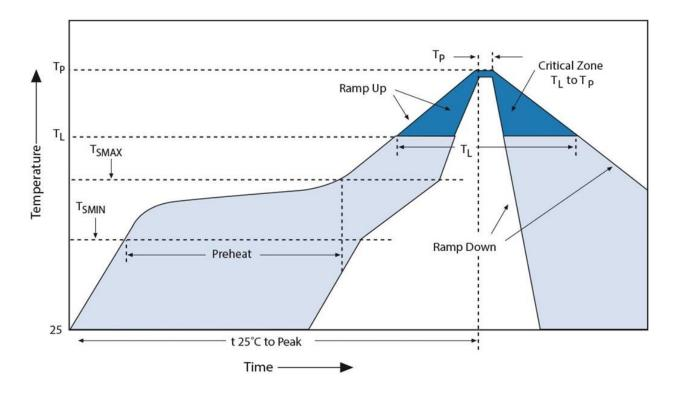


5.0 x 3.2 x 1.3 mm RoHS/RoHS II Compliant MSL Level = 1

ESD Sensitive



Recommended Reflow Profile [Note 12]



Zone	Description	Temperature	Time
1	Preheat / Soak	$T_{SMIN} \sim T_{SMAX}$ $150^{\circ}C \sim 200^{\circ}C$	$60 \sim 180 \text{ sec.}$
2	Reflow	T _L 217°C	$60 \sim 150 \text{ sec.}$
3	Peak heat	T _P 260°C±5°C	20 ~ 40 sec.

Note 12: Can withstand 2 reflows

Note 13: Ramp Up Rate $(T_L \rightarrow T_P) = 3^{\circ}C / sec. MAX$

Note 14: Ramp Down Rate $(T_P \rightarrow T_L) = 6^{\circ}C / sec.$ MAX

Note 15: Time 25°C to Peak Temperature (25°C \rightarrow T_P) = 8 minutes MAX

All temperatures refer to topside of the package, measured on the package body surface



AK5

Request Samples



Check Inventory

ESD Sensitive



5.0 x 3.2 x 1.3 mm RoHS/RoHS II Compliant MSL Level = 1

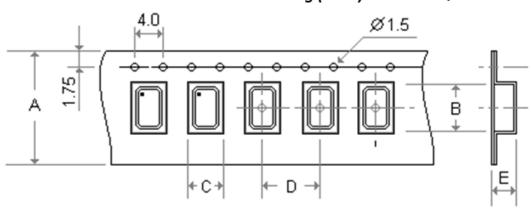
Packaging

Bulk (MOQ=25 units)

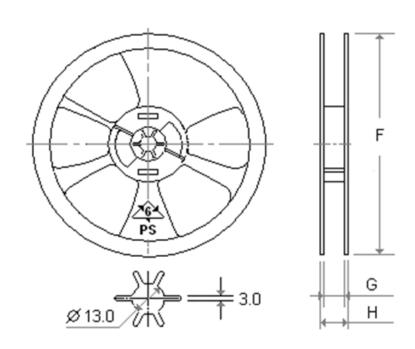
T2 = Tape & Reel 250 units/reel

T= Tape & Reel 1,000 units/reel

Feeding (PULL) Direction ->



Tape Dimensions				
A	12.00			
В	5.30			
C	3.60			
D	8.00			
E	1.40			
Reel Dimensions				
F	180.00			
G	13.00			
Н	16.00			



Dimensions: mm

ATTENTION: Abracon LLC's products are COTS – Commercial-Off-The-Shelf products; suitable for Commercial, Industrial and, where designated, Automotive Applications. Abracon's products are not specifically designed for Military, Aviation, Aerospace, Life-dependent Medical applications or any application requiring high reliability where component failure could result in loss of life and/or property. For applications requiring high reliability and/or presenting an extreme operating environment, written consent and authorization from Abracon LLC is required. Please contact Abracon LLC for more information.



REVISED: 10-06-22