SMC Right-Angle Plug





Specifications

Connector Type : SMC Coaxial
Connector Body Style : Right Angle Plug

Contact Material : Beryllium Copper Contact Plating : Gold Plated Contacts

Frequency Max : 10GHz
Connector Mounting : Cable Mount

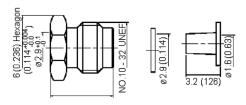
Bodies : Brass per JIS-C3604

Stainless steel per JIS SUS 303

Centre Contact : Beryllium copper per ASTM B196 UNS C17300
Insulation : PTFE per ASTM D1457 and ASTM D1710

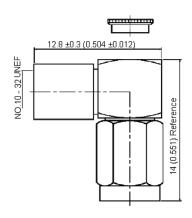
Connector interface per MIL-STD-348A Part to be clean and free of burrs

Diagram





No.	Description	Material	Finish
1	Shell	Brass	Gold 3µ" Min.
2	Insulation	PTFE	None
3	Body	Brass	Gold 3µ" Min.
4	Washer	Stainless Steel	None
5	Centre Contact	Beryllium Copper	Gold 3µ" Min.
6	Chassis		None
7	Sleeve		
8	Washer	Brass	Cold 2u" Min
9	Nut		Gold 3µ" Min.
10	Сар		



Dimensions: Millimetres

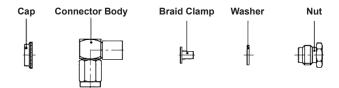
Newark.com/multicomp-pro Farnell.com/multicomp-pro sg.element14.com/b/multicomp-pro



SMC Right-Angle Plug



Cable Mounting Instructions



	Preparation of Cable (I) Slide nut and washer onto cable (2) Strip cable to recommended dimensions shown in catalogue
Braid Clamp	Inserting Braid Clamp onto Cable (I) Flare slightly end of cable braid to facilitate insertion of braid clamp (2) Slide braid clamp onto cable until edge of braid clamp seat against cable jacket with all braid wires on outside of braid clamp
Solder	Soldering Centre Contact to Cable Centre Conductor (I) Insert cable into rear of connector body (2) Position cable centre conductor in centre contact slot (3) Solder centre contact to cable centre conductor
Cap	Final Assembly (I) Screw and t ighten on nut (2) Press cap into opening in rear of connector body

Part Number Table

Description	Part Number
SMC Right-angle Plug with Gold plated Beryllium Copper Contact	MP-26-06L-TGG

Important Notice: This data sheet and its contents (the "Information") belong to the members of the AVNET group of companies (the "Group") or are licensed to it. No licence is granted for the use of it other than for information purposes in connection with the products to which it relates. No licence of any intellectual property rights is granted. The Information is subject to change without notice and replaces all data sheets previously supplied. The Information supplied is believed to be accurate but the Group assumes no responsibility for its accuracy or completeness, any error in or omission from it or for any use made of it. Users of this data sheet should check for themselves the Information and the suitability of the products for their purpose and not make any assumptions based on information included or omitted. Liability for loss or damage resulting from any reliance on the Information or use of it (including liability resulting from negligence or where the Group was aware of the possibility of such loss or damage arising) is excluded. This will not operate to limit or restrict the Group's liability for death or personal injury resulting from its negligence. Multicomp Pro is the registered trademark of Premier Farnell Limited 2019.

Newark.com/multicomp-pro Farnell.com/multicomp-pro sg.element14.com/b/multicomp-pro

