

N Male to N Male Cable Tinned Aluminum RG402 Type .141 Coax

The type N male to type N male cable using Tinned Aluminum RG402 type .141 coax, part number FMCA2852, from Fairview Microwave is in-stock and ships same day. This Fairview type N to type N cable assembly has a male to male gender configuration with 50 ohm semi-rigid FM-SR141ALTN-STR coax. Fairview Microwave's semi-rigid RF cable assemblies are ideal for high performance applications and can be formed, using proper tooling, to the routing pattern required. The FMCA2852 type N male to type N male cable assembly operates to 11 GHz.

Custom versions of most RF cable assemblies can be built and shipped same day. Custom cable assembly lengths can be obtained by specifying the desired length on the web site at time of order or by contacting a sales representative. Other RF cable assembly value added services including connector orientation or clocking, heat shrink booting and labeling are also available. RF testing can also be performed to document the electrical performance of your cable assembly.

Electrical Specifications

Description	Min	Тур	Max	Units
Frequency Range	DC		11	GHz
VSWR			1.5:1	

Description	F1	F2	F3	F4	F5	Units
Frequency	1	2.5	5	11		GHz
Insertion Loss (Typ.)	0.13	0.185	0.276	0.485		dB/ft
	0.43	0.61	0.91	1.59		dB/m

Electrical Specification Notes: Insertion Loss does not include the loss of the connectors. Insertion Loss is estimated as 0.1 dB per connector.

Mechanical Specifications

Cable Assembly

Weight

Cable

Cable Type Impedance Inner Conductor Type Inner Conductor Material and Plating Dielectric Type Number of Shields Outer Conductor Material and Plating

Repeated Minimum Bend Radius

0.171 lbs [77.56 g]

FM-SR141ALTN-STR 50 Ohms Solid Copper Clad Steel, Silver PTFE 1 Tinned Aluminum

0.15 in [3.81 mm]



FMCA285

Configuration:

- N Male
- N Male
- FM-SR141ALTN-STR

Features:

• Max Frequency 11 GHz

Applications:

- General Purpose
- Laboratory Use

Fairview Microwave 301 Leora Ln., Suite 100 Lewisville, TX 75056 Tel: 1-800-715-4396 / (972) 649-6678 Fax: (972) 649-6689 www.fairviewmicrowave.com sales@fairviewmicrowave.com Fairview Microwave

an INFINIT[®] brand



Connectors

Description	Connector 1	Connector 2	
Туре	N Male	N Male	
Specification	MIL-STD-348A	MIL-STD-348A	
Impedance	50 Ohms	50 Ohms	
Contact Material & Plating	Brass, Gold	Brass, Gold	
Contact Plating Spec.	30 µin minimum	30 µin minimum	
Dielectric Type	PTFE	PTFE	
Body Material & Plating	Brass, Gold	Brass, Gold	
Coupling Nut Material & Plating	Brass, Nickel	Brass, Nickel	
Coupling Nut Plating Spec.	100 µin minimum	100 µin minimum	

Mechanical Specification Notes: Maximum length using the straight semi rigid coax is 5ft. For lenghts greater than 5ft, please contact us

Environmental Specifications

Temperature Operating Range

-55 to +125 deg C

Compliance Certifications (see product page for current document)

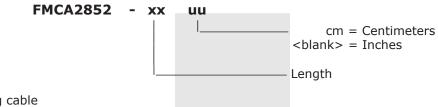
Plotted and Other Data

Notes	Ν	0	te	es
-------	---	---	----	----

• Values at 25°C, sea level.

How to Order

Part Number Configuration:



Example: FMCA2852-12 = 12 inches long cable FMCA2852-100cm = 100 cm long cable






N Male to N Male Cable Tinned Aluminum RG402 Type .141 Coax from Fairview Microwave has same day shipment for domestic and International orders. Our RF, microwave and millimeter wave products maintain a 99% availability and are part of the broadest selection in the industry.

Click the following link to obtain additional part information: N Male to N Male Cable Tinned Aluminum RG402 Type .141 Coax FMCA2852

URL: https://www.fairviewmicrowave.com/n-male-to-n-male-cable-tinned-aluminum-rg402-type-.141-coax-fmca2852-p. aspx

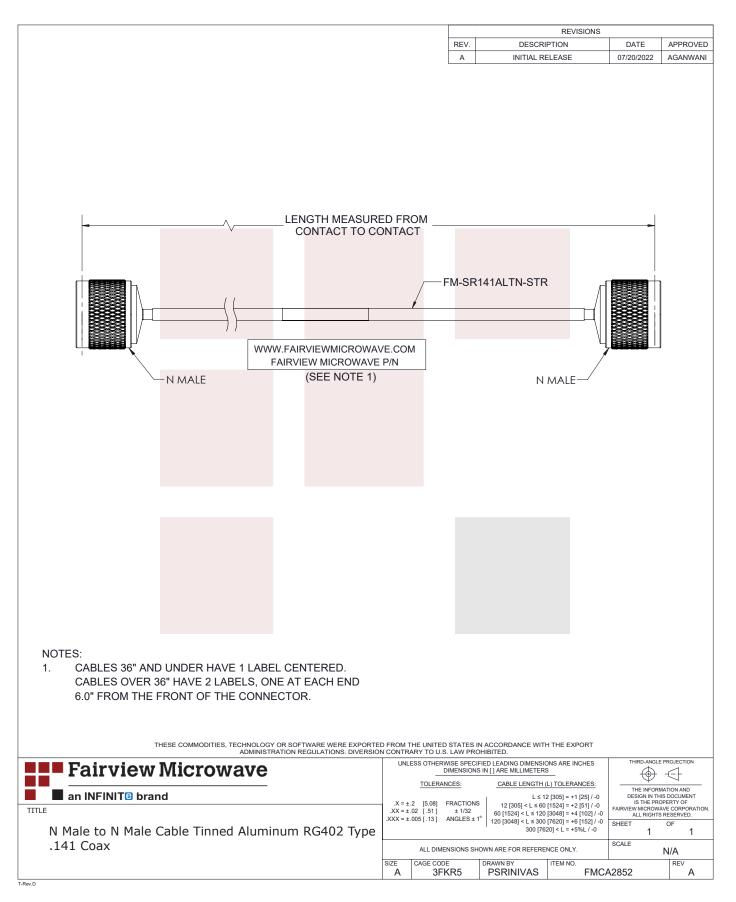
The information contained in this document is accurate to the best of our knowledge and representative of the part described herein. It may be necessary to make modifications to the part and/or the documentation of the part, in order to implement improvements. Fairview Microwave reserves the right to make such changes as required. Unless otherwise stated, all specifications are nominal. Fairview Microwave does not make any representation or warranty regarding the suitability of the part described herein for any particular purpose, and Fairview Microwave does not assume any liability arising out of the use of any part or documentation.



Fairview Microwave







301 Leora Ln., Suite 100, Lewisville, TX 75056 | Tel: 1-800-715-4396 / (972) 649-6678 / Fax: (972) 649-6689