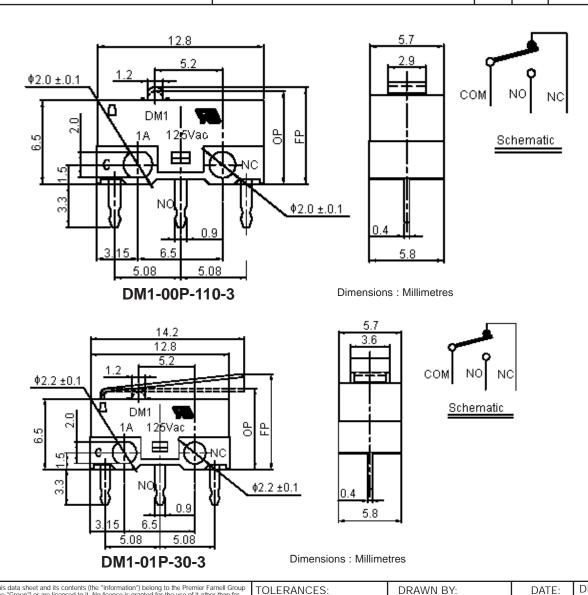


DM1-0 Series

	REVISIONS							
ECN#	REV	DESCRIPTION	DRAWN	DATE	CHECKD	DATE	APPRVD	DATE
-	А	RELEASED	Sreejeh	25/7/09	Sridhar	25/7/09	G. C	7/8/09



This data sheet and its contents (the "Information") belong to the Premier Farnell Group (the "Group") or are licensed to it. No licence is it granted for the use of it other than for information purposes in connection with the products to which it relates. No licence of any intellectual property rights is granted. The Information is subject to change without notice and replaces all data sheets previously supplied. The Information supplied is believed to be accurate but the Group assumes no responsibility for its accuracy or completeness, any error in or omission from it or for any use made of it. Users of this data sheet should check for themselves the Information and the suitability of the products for their purpose and not make any assumptions based on information included or omitted. Liability for loss or damage resulting from any reliance on the Information or use of it (including liability resulting from egilgence or where the Group was aware of the possibility of such loss or damage arising) is excluded. This will not operate to limit or restrict the Group's liability for death or personal injuny resulting from its registered trademark of the Group. © Premier Farnell pic 2008.

UNLESS OTHERWISE SPECIFIED, DIMENSIONS ARE FOR REFERENCE

PURPOSES ONLY.

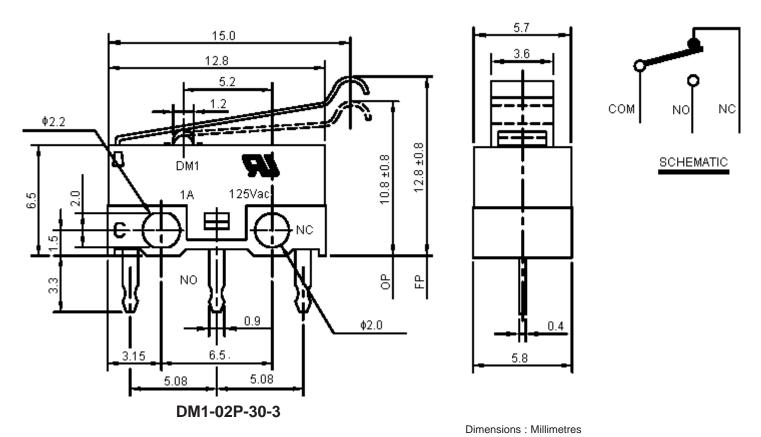
DRAWN BY:	DATE:
Sreejesh	25/07/09
CHECKED BY:	DATE:
Sridhar	25/07/09
APPROVED BY:	DATE:
G.Cook	07/08/09

DRAWING TITLE:									
Snap Action Switches									
SIZE A	DWG NO.	M10002273		TRONIC FIL Series_DW	_	REV A			
SCAL	E: NTS	U.O.M.: mm		SHEET:	1 OF	= 1			



DM1-0 Series

	REVISIONS							
ECN#	REV	DESCRIPTION	DRAWN	DATE	CHECKD	DATE	APPRVD	DATE
-	А	RELEASED	Sreejeh	25/7/09	Sridhar	25/7/09	G. C	7/8/09



This data sheet and its contents (the "Information") belong to the Premier Farnell Group (the "Group") or are licensed to it. No licence is granted for the use of it other than for information purposes in connection with the products to which it relates. No licence of any intellectual property rights is granted. The Information is subject to change without notice and replaces all data sheets previously supplied. The Information supplied is believed to be accurate but the Group assumes no responsibility for its accuracy or completeness, any error in or omission from it or for any use made of it. Users of this data sheet should check for themselves the Information and the suitability of the products for their purpose and not make any assumptions based on information included or omitted. Liability for loss or damage resulting from any reliance on the Information or use of it (including liability resulting from engligence or where the Group was aware of the possibility of such loss or damage arising) is excluded. This will not operate to limit or restrict the Group is liability for death or personal injury resulting from its negligence.

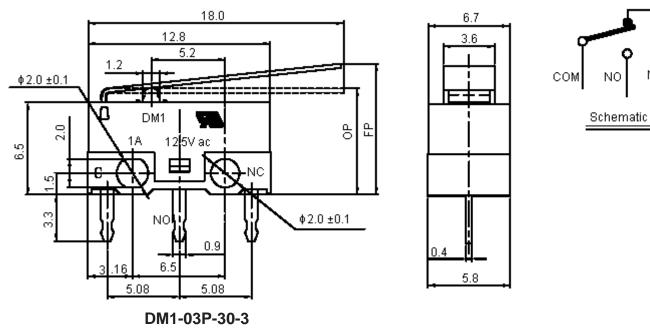
TOLERANCES:	DRAWN BY:	DATE:
UNLESS OTHERWISE	Sreejesh	25/07/09
SPECIFIED,	CHECKED BY:	DATE:
DIMENSIONS ARE FOR REFERENCE	Sridhar	25/07/09
PURPOSES ONLY.	APPROVED BY:	DATE:
	G.Cook	07/08/09

	DRAW	DRAWING TITLE:								
	Snap Action Switches									
:	SIZE Λ	DWG NO.	M10002273	l .	TRONIC FIL			REV A		
:	SCAL	E: NTS	U.O.M.: mm	SHEET: 2 OF			- 1			
	JUAL	E. IVI S	U.U.IVI IIIIII	SHEET: 2 OF			4			



DM1-0 Series

REVISIONS								
ECN#	REV	DESCRIPTION	DRAWN	DATE	CHECKD	DATE	APPRVD	DATE
-	А	RELEASED	Sreejeh	25/7/09	Sridhar	25/7/09	G. C	7/8/09



Dimensions : Millimetres

Specifications:

Rated voltage: : 125V ac 1A, 5V dc 30mA.

Contact resistance : $\leq 100 \text{m}\Omega$.

 $\begin{tabular}{ll} Insulation resistance & : $\geq 100 m\Omega \ (500V \ dc). \\ Withstand voltage & : 500V \ ac \ 1 \ minute. \\ Operating temperature & : -25^\circ \ C \ - +65^\circ \ C. \\ \end{tabular}$

Ambient humidity used : <85%RH.

This data sheet and its contents (the "Information") belong to the Premier Farnell Group (the "Group") or are licensed to it. No licence is granted for the use of it other than for information purposes in connection with the products to which it relates. No licence of any intellectual property rights is granted. The Information is subject to change without notice and replaces all data sheets previously supplied. The Information supplied is believed to be accurate but the Group assumes no responsibility for its accuracy or completeness, any error in or omission from it or for any use made of it. Users of this data sheet should check for themselves the Information and the suitability of the products for their purpose and not make any assumptions based on information included or omitted. Liability for loss or damage resulting from any reliance on the Information or use of it (including liability resulting from negligence or where the Group was aware of the possibility of such loss or damage arising) is excluded. This will not operate to limit or restrict the Group's liability for death or personal injury resulting from its negligence. SPC MULTICOMP is the registered trademark of the Group. © Premier Farnell pic 2008.

TOLERANCES:	DRAWN BY:	DATE:
UNLESS OTHERWISE	Sreejesh	25/07/09
SPECIFIED,	CHECKED BY:	DATE:
DIMENSIONS ARE FOR REFERENCE	Sridhar	25/07/09
PURPOSES ONLY.	APPROVED BY:	DATE:
	G.Cook	07/08/09

	DRAWI	NG TITLE:							
	Snap Action Switches								
:	SIZE	DWG NO.	M10002273	ELECTRONIC FILE				REV	
_	Α		DM1-0 Series_DWG				Α		
_	SCAL	E: NTS	U.O.M.: mm		SHEET:	3	OF	4	



DM1-0 Series

	REVISIONS							
ECN #	REV	DESCRIPTION	DRAWN	DATE	CHECKD	DATE	APPRVD	DATE
-	А	RELEASED	Sreejeh	25/7/09	Sridhar	25/7/09	G. C	7/8/09

Specification Table

Description	Mechanical Life	Electrical Life	Free Position	Operating Position	Operating Force	Soldering Temperature	Part Number
Microswitch, SPDT, 1A, Button	1,000,000 cycles	10,000/1,000,000 cycles	7.35 ±0.2mm	7.0 ±0.2mm	110 ±30gf	Hand Soldering	DM1-00P-110-3
Microswitch, SPDT, 1A, Sim Roller		10,000/500,000 cycles	10.4 ±0.8mm	8.8 ±0.8mm	30 ±15gf	Tiana Soldening	DM1-01P-30-3
Microswitch, SPDT, 1A, Long Lever			20 to 50gf	245 ±5°C 3 seconds	DM1-02P-30-3		
Microswitch, SPDT, 1A, Long Lever		10,000/500,000 cycles	12.0 ±0.8mm	9.5 ±0.8mm	30 ±15gf	Hand Soldering	DM1-03P-30-3

Dimensions: Millimetres

This data sheet and its contents (the "Information") belong to the Premier Farnell Group (the "Group") or are licensed to it. No licence is granted for the use of it other than for information purposes in connection with the products to which it relates. No licence of any intellectual property rights is granted. The Information is subject to change without notice and replaces all data sheets previously supplied. The Information supplied is believed to be accurate but the Group assumes no responsibility for its accuracy or completeness, any error in or omission from it or for any use made of it. Users of this data sheet should check for themselves the Information and the suitability of the products for their purpose and not make any assumptions based on information included or omitted. Liability for loss or damage resulting from any reliance on the Information or use of it (including liability resulting from negligence or where the Group was aware of the possibility of such loss or damage arising) is excluded. This will not operate to limit or restrict the Group by sliability for death or personal injuny resulting from the negligence.

SPC MULTICOMP is the registered trademark of the Group. © Premier Farnell pic 2008.

UNLESS OTHERWISE SPECIFIED, DIMENSIONS ARE FOR REFERENCE PURPOSES ONLY.

TOLERANCES:

DRAWN BY:	DATE:
Sreejesh	25/07/09
CHECKED BY:	DATE:
Sridhar	25/07/09
APPROVED BY:	DATE:
G.Cook	07/08/09

DRAWING TITLE:							
Snap Action Switches							
size A	DWG NO.		M10002273	l .	TRONIC FILE O Series_DWG	REV A	
SCALE: NTS			II O M·mm		SHEET: 4 O	F 4	