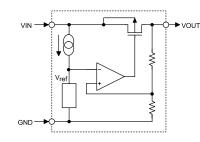
# High Driver LDO Regulator multicomp PRO





## RoHS Compliant

## Features

- Low power consumption
- Low voltage drop
- Low temperature coefficient
- High input voltage (up to 24V)

## Absolute Maximum Ratings Ta = 25°C

Parameter	Symbol	Rating
Supply Voltage	Vss	-0.3 to 26V
Power Consumption	Pc	250mW
Junction Temperature	TJ	125°C
Operating Temperature	Top	0°C to 70°C
Storage Temperature range	Tstg	-50°C to 125°C

## Electrical Characteristic Ta = 25°C

HT7530, +3.0V output type

Parameter	Symbol	Test conditons		Min	Turn	Мах	Unit
	Symbol	VIN	Conditions	wiin	Тур	Wax	Unit
Output Voltage Tolerance	Vout		Ιουτ=10mA	2.85	3	3.15	V
Output Current	Іоит	5V		60	100		mA
Load Regulation	∆Vout		1mA≤ Iou⊤ ≤ 50mA		60	150	
Voltage Drop	Vdif		Ιουτ=1mA		100		mV
Current Consumption	lss	5V	No load		10	20	uA
Line Regulation	riangle Vout riangle ViN $XVout$		4V ≤ V <sub>IN</sub> ≤ 12V Iouτ=1mA		0.2		%/V
Input Voltage	Vin					24	V
Temperature Coefficient	∆Vо∪т ∆ <b>Та</b>	5V	lou⊤=10mA 0°C <ta<70°c< td=""><td></td><td>±0.45</td><td></td><td>mV/°C</td></ta<70°c<>		±0.45		mV/°C

Newark.com/multicomp-pro Farnell.com/multicomp-pro sg.element14.com/b/multicomp-pro



#### HT7533, +3.3V output type

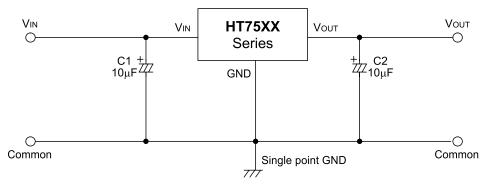
Parameter	Symbol	Test conditons		Min	Turn	Max	Unit
rarameter	Symbol	VIN	Conditions	IVIIII	Тур	wax	Unit
Output Voltage Tolerance	Vout		Ιουτ=10mA	3.14	3.3	3.47	V
Output Current	Іоит	5.5V		60	100		mA
Load Regulation	∆Vоит		1mA≤ Iou⊤ ≤ 50mA		60	150	mV
Voltage Drop	Vdif		Ιουτ=1mA		100		mv
Current Consumption	lss	5.5V	No load		10	20	uA
Line Regulation	riangle Vout $ riangle Vout$		4.5V ≤ Vin ≤ 12V Iout=1mA		0.2		%/V
Input Voltage	Vin					24	V
Temperature Coefficient	∆Vо∪т ∆Та	5.5V	lou⊤=10mA 0°C <ta<70°c< td=""><td></td><td>±0.5</td><td></td><td>mV/°C</td></ta<70°c<>		±0.5		mV/°C

#### HT7550, +5.0V output type

Parameter	Symbol	Test conditons		Min	True	Max	Unit
	Symbol	VIN	Conditions	Min	Тур	Max	Unit
Output Voltage Tolerance	Vout		Ιουτ=10mA	4.75	5	5.25	V
Output Current	Іоит	7V		100	150		mA
Load Regulation	∆Vоит		1mA≤ louт ≤ 70mA		60	150	m\/
Voltage Drop	Vdif		Ιουτ=1mA		100		mV
Current Consumption	lss	7V	No load		10	20	uA
Line Regulation	$\bigtriangleup$ Vout $\bigtriangleup$ Vin XVout		6V ≤ Vın ≤ 15V Iouт=1mA		0.2		%/V
Input Voltage	Vin					24	V
Temperature Coefficient	∆Vо∪т ∆ <b>Та</b>	7V	lou⊤=10mA 0°C <ta<70°c< td=""><td></td><td>±0.75</td><td></td><td>mV/°C</td></ta<70°c<>		±0.75		mV/°C

## **Typical Characterisitics**

Basic circuits

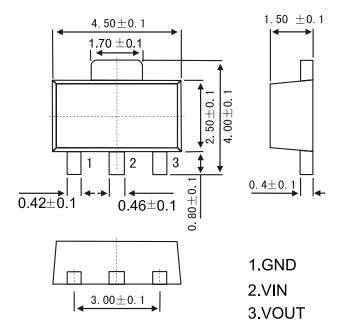


Newark.com/multicomp-pro Farnell.com/multicomp-pro sg.element14.com/b/multicomp-pro



## High Driver LDO Regulator multicomp PRO

### Diagram



### Part Number Table

Description	Part Number		
High Driver LDO Regulator, 3.0V, ±5%, SOT-89	HT7530		
High Driver LDO Regulator, 3.3V, ±5%, SOT-89	HT7533		
High Driver LDO Regulator, 5.0V, ±5%, SOT-89	HT7550		

#### **Dimensions : Millimetres**

Important Notice : This data sheet and its contents (the "Information") belong to the members of the AVNET group of companies (the "Group") or are licensed to it. No licence is granted for the use of it other than for information purposes in connection with the products to which it relates. No licence of any intellectual property rights is granted. The Information is subject to change without notice and replaces all data sheets previously supplied. The Information supplied is believed to be accurate but the Group assumes no responsibility for its accuracy or completeness, any error in or omission from it or for any use made of it. Users of this data sheet should check for themselves the Information or use of it (including liability resulting from negligence or where the Group was aware of the possibility of such loss or damage arising) is excluded. This will not operate to limit or restrict the Group's liability for death or personal injury resulting from its negligence. Multicomp Pro is the registered trademark of Premier Farnell Limited 2019.

Newark.com/multicomp-pro Farnell.com/multicomp-pro sg.element14.com/b/multicomp-pro

