1-215299-2 ACTIVE

AMPMODU | AMPMODU HV-100/HV-190

TE Internal #: 1-215299-2

PCB Mount Receptacle, Vertical, Board-to-Board, 12 Position, 2.54 mm [.1 in] Centerline, Fully Shrouded, Gold, AMPMODU HV-100

/HV-190

View on TE.com >



Connectors > PCB Connectors > PCB Headers & Receptacles











EU RoHS Compliance: Compliant
EU ELV Compliance: Compliant

PCB Connector Assembly Type: PCB Mount Receptacle

PCB Mount Orientation: Vertical
Connector System: Board-to-Board

Features

Contact Features

	30 μin
Mating Pin Diameter	.63 mm[.024 in]
Mating Square Post Dimension	.63 mm[.024 in]
PCB Contact Termination Area Plating Material Thickness	2.4 – 4 μm[94.488 – 157.48 μin]
Contact Shape & Form	Square
Contact Layout	Inline
Contact Protection Type	Closed Entry Housing
Contact Base Material	Phosphor Bronze
PCB Contact Termination Area Plating Material	Tin
Contact Mating Area Plating Material	Gold
Contact Type	Socket
Contact Current Rating (Max)	3 A

Other

EU RoHS Compliance	Compliant
--------------------	-----------



EU ELV Compliance	Compliant
Product Type Features	
PCB Connector Assembly Type	PCB Mount Receptacle
Connector System	Board-to-Board
Header Type	Fully Shrouded
Sealable	No
Connector & Contact Terminates To	Printed Circuit Board
Configuration Features	
Stackable	Yes
PCB Mount Orientation	Vertical
Number of Positions	12
Number of Rows	1
Body Features	
Connector Profile	Standard
Primary Product Color	Black
Termination Features	
Rectangular Termination Post & Tail Width	.69 mm[.027 in]
Rectangular Termination Post & Tail Thickness	.2 mm[.008 in]
Termination Post & Tail Length	3.1 mm[.122 in]
Termination Method to PCB	Through Hole - Solder
Mechanical Attachment	
PCB Mount Retention Type	Retention Solder Tails
PCB Mount Retention	With
Connector Mounting Type	Board Mount
Housing Features	
Mating Entry Location	Тор
Housing Material	Polyester - GF
Centerline (Pitch)	2.54 mm[.1 in]
Dimensions	
PCB Thickness (Recommended)	1.6 mm[.063 in]
Connector Height	8.5 mm[.335 in]
Usage Conditions	



Operating Temperature Range	-65 – 125 °C[-67 – 221 °F][-85 – 257 °F]
Operation/Application	
Solder Process Feature	Board Standoff
Industry Standards	
UL Flammability Rating	UL 94V-0
Packaging Features	
Packaging Quantity	56
Packaging Method	Carton

Product Compliance

For compliance documentation, visit the product page on TE.com>

EU RoHS Directive 2011/65/EU	Compliant
EU ELV Directive 2000/53/EC	Compliant
China RoHS 2 Directive MIIT Order No 32, 2016	No Restricted Materials Above Threshold
EU REACH Regulation (EC) No. 1907/2006	Current ECHA Candidate List: JUNE 2024 (241) Candidate List Declared Against: JUNE 2024 (241) Does not contain REACH SVHC
Halogen Content	Not Low Halogen - contains Br or Cl > 900 ppm.
Solder Process Capability	Wave solder capable to 265°C

Product Compliance Disclaimer

This information is provided based on reasonable inquiry of our suppliers and represents our current actual knowledge based on the information they provided. This information is subject to change. The part numbers that TE has identified as EU RoHS compliant have a maximum concentration of 0.1% by weight in homogenous materials for lead, hexavalent chromium, mercury, PBB, PBDE, DBP, BBP, DEHP, DIBP, and 0.01% for cadmium, or qualify for an exemption to these limits as defined in the Annexes of Directive 2011/65/EU (RoHS2). Finished electrical and electronic equipment products will be CE marked as required by Directive 2011/65/EU. Components may not be CE marked. Additionally, the part numbers that TE has identified as EU ELV compliant have a maximum concentration of 0.1% by weight in homogenous materials for lead, hexavalent chromium, and mercury, and 0.01% for cadmium, or qualify for an exemption to these limits as defined in the Annexes of Directive 2000/53/EC (ELV). Regarding the REACH Regulation, the information TE provides on SVHC in articles for this part number is based on the latest European Chemicals Agency (ECHA) 'Guidance on requirements for substances in articles' posted at this URL: https://echa.europa.eu/guidance-documents/guidance-on-reach

Compatible Parts





TE Part # 1-1241150-2 12P MOD II BREAK AWAY HDR,SMD, BLISTER



TE Part # 1-826629-2 AMPMODU II PINHEADE



TE Part # 1-826631-2 12P AMPMODU II STIFT LEI



TE Part # 1-826648-2 12P AMPMODU II STIFT LEI



TE Part # 1-826654-2 12P AMPMODU II STIFT LEI




TE Part # 1-966306-2 MOD2 STLEI SMD 12P




TE Part # 1-966710-2 MODU II PIN HEADER, SGL ROW, SMD- 12 POS

Also in the Series | AMPMODU HV-100/HV-190



PCB Headers & Receptacles(321)



TE Part #5553811-1 ASSY,EMI RCPT,24 POSN,SCR LK




TE Part #5747150-8
09 RCPT SP/FMS INSRT

TOP LOAD BATTERY



TE Part #5745185-7 15 RCPT SP/MS STD



TE Part #1761608-7
IDC LOW PRO HDR 20P VERT SHT L















Documents

CAD Files

3D PDF

3D

Customer View Model

ENG_CVM_CVM_1-215299-2_F.2d_dxf.zip

English

Customer View Model

ENG_CVM_CVM_1-215299-2_F.3d_igs.zip

English

Customer View Model

ENG_CVM_CVM_1-215299-2_F.3d_stp.zip

English

By downloading the CAD file I accept and agree to the **Terms and Conditions** of use.

Datasheets & Catalog Pages

1773393_ AMPMODU_EUROPEAN_STANDARD_PRODUCTS

English

Product Specifications

Product Specification

English