1981823-1 ~ ACTIVE

Dynamic Series | Dynamic 7000 Series

TE Internal #: 1981823-1 PCB Mount Header, Horizontal, Wire-to-Board, 4 Position, 16 mm [. 63 in] Centerline, Fully Shrouded, Silver (Ag), Dynamic 7000 Series View on TE.com >



Connectors > PCB Connectors > PCB Headers & Receptacles



PCB Connector Type: PCB Mount Header

PCB Mount Orientation: Horizontal

Connector System: Wire-to-Board

Number of Positions: 4

Number of Rows: 2

Features

Product Type Features

PCB Connector TypePCB Mount HeaderConnector SystemWire-to-BoardHeader TypeFully Shrouded

Sealable	No
Connector & Contact Terminates To	Printed Circuit Board
Connector Product Type	Connector Assembly
Configuration Features	
PCB Mount Orientation	Horizontal
Number of Positions	4
Number of Rows	2
Body Features	
Primary Product Color	Black
Contact Features	
Contact Underplating Material	Nickel
Contact Base Material	Copper Alloy
Contact Underplating Material Thickness	1.3 μm[51.18 μin]
Contact Mating Area Plating Material Thickness	2.54 μm[100 μin]
Contact Mating Area Plating Material	Silver (Ag)

PCB Mount Header, Horizontal, Wire-to-Board, 4 Position, 16 mm [.63 in] Centerline, Fully Shrouded, Silver (Ag), Dynamic 7000 Series



Contact Type	Pin
Contact Current Rating (Max)	65 A
Termination Features	
Termination Method to PCB	Through Hole - Solder
Mechanical Attachment	
Mating Retention	With
PCB Mount Retention Type	Retention Leg
Mating Alignment Type	Keyed
PCB Mount Retention	With
PCB Mount Alignment	Without
Connector Mounting Type	Board Mount
Mating Alignment	With
Housing Features	
Housing Material	Polyester GF
Centerline (Pitch)	16 mm[.63 in]
Usage Conditions	
Operating Temperature (Max)	105 °C[221 °F]

Operating Temperature Range

EU REACH Regulation (EC) No. 1907/2006

-55 – 105 °C[-67 – 221 °F]

Circuit Application	Power
Industry Standards	
UL Flammability Rating	UL 94V-0
Packaging Features	
Packaging Quantity	9
Packaging Method	Box, Tube
Product Compliance For compliance documentation, visit the product page on TE.com>	
EU RoHS Directive 2011/65/EU	Compliant
EU ELV Directive 2000/53/EC	Compliant
China RoHS 2 Directive MIIT Order No 32, 2016	No Restricted Materials Above Threshold

PCB Mount Header, Horizontal, Wire-to-Board, 4 Position, 16 mm [.63 in] Centerline, Fully Shrouded, Silver (Ag), Dynamic 7000 Series



Current ECHA Candidate List: JUNE 2024 (241) Candidate List Declared Against: JUNE 2024 (241) Does not contain REACH SVHC

Not Low Halogen - contains Br or Cl > 900 ppm.

Wave solder capable to 265°C

Halogen Content

Solder Process Capability


Product Compliance Disclaimer

This information is provided based on reasonable inquiry of our suppliers and represents our current actual knowledge based on the information they provided. This information is subject to change. The part numbers that TE has identified as EU RoHS compliant have a maximum concentration of 0.1% by weight in homogenous materials for lead, hexavalent chromium, mercury, PBB, PBDE, DBP, BBP, DEHP, DIBP, and 0.01% for cadmium, or qualify for an exemption to these limits as defined in the Annexes of Directive 2011/65/EU (RoHS2). Finished electrical and electronic equipment products will be CE marked as required by Directive 2011/65/EU. Components may not be CE marked. Additionally, the part numbers that TE has identified as EU ELV compliant have a maximum concentration of 0.1% by weight in homogenous materials for lead, hexavalent chromium, and mercury, and 0.01% for cadmium, or qualify for an exemption to these limits as defined in the Annexes of Directive 2000/53/EC (ELV). Regarding the REACH Regulation, the information TE provides on SVHC in articles for this part number is based on the latest European Chemicals Agency (ECHA) 'Guidance on requirements for substances in articles' posted at this URL: https://echa.europa.eu/guidance-documents/guidance-on-reach

Compatible Parts




Also in the Series | Dynamic 7000 Series




PCB Mount Header, Horizontal, Wire-to-Board, 4 Position, 16 mm [.63 in] Centerline, Fully Shrouded, Silver (Ag), Dynamic 7000 Series





Customers Also Bought





EXT TOOL, SIZE 16, 16-18 AWG, T, LT BLU Receptacle and Tab Housing: 16 mm Pitch, 630V



TE Part #2-5767004-2 MICTOR RECEPT ASSY, 38 POS.

Documents

Product Drawings DYNAMIC D7100 HDR ASSY H 4P XX SQ

Japanese

CAD Files

Customer View Model

ENG_CVM_CVM_1981823-1_G.2d_dxf.zip

English

3D PDF

S For support call+1 800 522 6752

PCB Mount Header, Horizontal, Wire-to-Board, 4 Position, 16 mm [.63 in] Centerline, Fully Shrouded, Silver (Ag), Dynamic 7000 Series



3D

Customer View Model ENG_CVM_CVM_1981823-1_G.3d_igs.zip

English

Customer View Model

ENG_CVM_CVM_1981823-1_G.3d_stp.zip

English

By downloading the CAD file I accept and agree to the **Terms and Conditions** of use.

Datasheets & Catalog Pages 1-1773721-5_DYNAMIC_SERIES_QRG

English

Product Specifications Product Specification

Japanese

Agency Approvals TUV Certificate

English