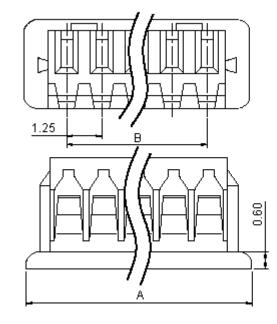
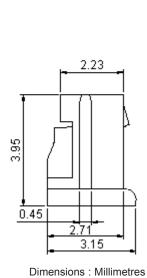
	PART NO.	REVISIONS									
	1250HM-02	ECN #	REV	DESCRIPTION	DRAWN	DATE	CHECKD	DATE	APPRVD	DATE	
		-	А	RELEASED	Veena	02/8/08	Suresh	02/8/08	G. C	17/8/08	





Specifications:

- Current rating Voltage rating Maximum contact resistance Minimum insulation resistance Withstanding voltage Temperature range **Material:** Insulator Contact Material Contact
- : 1A ac/dc. : 125V ac/dc. : 20mΩ.
- : 100MΩ.
- : 250V/minute.
- : -40°C to +85°C.
- : High temperature material.
- : Phosphor bronze.
- : Tin plated.

This data sheet and its contents (the "Information") belong to the Premier Farnell Group (the "Group") or are licensed to it. No licence is granted for the use of it other than for	TOLERANCES:	DRAWN BY:	DATE:	DRAWING TITLE:			
information purposes in connection with the products to which it relates. No licence of any intellectual property rights is granted. The Information is subject to change with- out notice and replaces all data sheets previously supplied. The Information supplied is believed to be accurate but the Group assumes no responsibility for its accuracy or completeness, any error in or ormission from it or for any use made of it. Users of this data sheet should check for themselves the Information and the suitability of the prod- ucts for their purpose and not make any assumptions based on information included or ormitted. Liability for loss or damage resulting from any reliance on the Information or	UNLESS OTHERWISE	Veena	02/08/08		2 Way		
	SPECIFIED, DIMENSIONS ARE FOR REFERENCE PURPOSES ONLY.	CHECKED BY:	DATE:	SIZE DWG NO.		ELECTRONIC FILE	REV
		Suresh	02/08/08	Δ	M10001365	250HM -XX(PC2025)_1_DWG	Α
		APPROVED BY:	DATE:				
		G.Cook	17/08/08	SCALE: NTS	U.O.M.: mm	SHEET: 1 OF	: 2

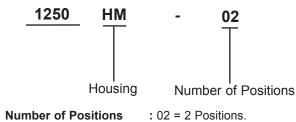
	PART NO.		REVISIONS									
	1250HM-02	ECN #	REV	DESCRIPTION	DRAWN	DATE	CHECKD	DATE	APPRVD	DATE		
		-	Α	RELEASED	Veena	02/8/08	Suresh	02/8/08	G. C	17/8/08		

Specification Table

Number of Positions	Α	В	Part Number					
2	4.25	1.25	1250HM-02					
Dimensione - Millimetree								

Dimensions : Millimetres

Part Number Explanation:



http://www.farnell.com

http://www.newark.com

http://www.cpc.co.uk

(the Group) of are indensed to it. No licence is granied for the base of it ofther trian for information purposes in connection with the products to which it relates. No licence of any intellectual property rights is granted. The information is subject to change with- out notice and replaces all data sheets previously supplied. The Information supplied is believed to be accurate but the Group assumes no responsibility for its accuracy or completeness, any error in or ornision from it or for any use made of it. Users of this data sheet should check for themselves the Information and the suitability of the prod- ucts for their purpose and not make any assumptions based on information included or omitted. Liability for loss or damage resulting from any relance on the Information or	TOLERANCES:	DRAWN BY:	DATE:	DRAWING TITLE:				
	UNLESS OTHERWISE SPECIFIED, DIMENSIONS ARE FOR REFERENCE PURPOSES ONLY.	Veena	02/08/08	Receptacle - 2 Way				
		CHECKED BY:	DATE:	SIZE DWG NO.	M10001365	ELECTRONIC FILE	REV	
		Suresh	02/08/08	Δ		250HM -XX(PC2025)_1_DWG		
		APPROVED BY:	DATE:				·	
		G.Cook	17/08/08	SCALE: NTS	U.O.M.: mm	SHEET: 2 OF	F 2	