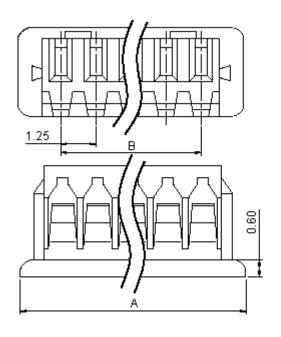
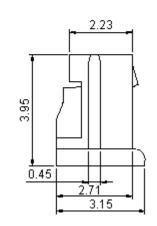


PART NO.

1250HM-07

REVISIONS								
ECN #	REV	DESCRIPTION	DRAWN	DATE	CHECKD	DATE	APPRVD	DATE
-	Α	RELEASED	Veena	02/8/08	Suresh	02/8/08	G. C	17/8/08





Dimensions: Millimetres

Specifications:

 $\begin{array}{lll} & \text{Current rating} & : 1 \text{A ac/dc.} \\ & \text{Voltage rating} & : 125 \text{V ac/dc.} \\ & \text{Maximum contact resistance} & : 20 \text{m}\Omega. \\ & \text{Minimum insulation resistance} & : 100 \text{M}\Omega. \\ & \text{Withstanding voltage} & : 250 \text{V/minute.} \\ & \text{Temperature range} & : -40 ^{\circ}\text{C to } +85 ^{\circ}\text{C.} \end{array}$

Material:

Insulator : High temperature material.

Contact Material : Phosphor bronze.

Contact : Tin plated.

This data sheet and its contents (the "Information") belong to the Premier Farnell Group (the "Group") or are licensed to it. No licence is ig rantled for the use of it other than for information purposes in connection with the products to which it relates. No licence of any intellectual property rights is granted. The Information is subject to change without notice and replaces all data sheets previously supplied. The Information supplied is believed to be accurate but the Group assumes no responsibility for its accuracy or completeness, any error in or omission from it or for any use made of it. Users of this data sheet should check for themselves the Information and the suitability of the products for their purpose and not make any assumptions based on information included or omitted. Liability for loss or damage resulting from any reliance on the Information or use of it (including liability resulting from engligence or where the Group was aware of the possibility of such loss or damage arising) is excluded. This will not operate to limit or restrict the Group's liability for death or personal injuny resulting from its registered trademark of the Group. © Premier Farnell plc 2008.

TOLERANCES:

UNLESS OTHERWISE SPECIFIED, DIMENSIONS ARE FOR REFERENCE PURPOSES ONLY.

DRAWN BY:	DATE:
Veena	02/08/08
CHECKED BY:	DATE:
Suresh	02/08/08
APPROVED BY:	DATE:
G.Cook	17/08/08

DRAWING TITLE:									
	Receptacle - 7 Way								
	SIZE A	DWG NO.	M10001463	ELECTRONIC FILE 1250HM -XX(PC2025)_6_DWG			REV A		
_	SCALE: NTS		U.O.M.: mm		SHEET:	1	OF	2	



PART NO.

1250HM-07

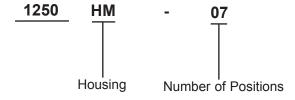
	REVISIONS							
ECN #	REV	DESCRIPTION	DRAWN	DATE	CHECKD	DATE	APPRVD	DATE
-	Α	RELEASED	Veena	02/8/08	Suresh	02/8/08	G. C	17/8/08

Specification Table

Number of Positions	Α	В	Part Number		
7	10.50	7.50	1250HM-07		

Dimensions: Millimetres

Part Number Explanation:



Number of Positions : 07 = 7 Positions.

http://www.farnell.com

http://www.newark.com

http://www.cpc.co.uk

This data sheet and its contents (the "Information") belong to the Premier Farnell Group (the "Group") or are licensed to it. No licence is granted for the use of it other than for information purposes in connection with the products to which it relates. No licence of any intellectual property rights is granted. The Information is subject to change without notice and replaces all data sheets previously supplied. The Information supplied is believed to be accurate but the Group assumes no responsibility for its accuracy or completeness, any error in or omission from it or for any use made of it. Users of this data sheet should check for themselves the Information and the suitability of the products for their purpose and not make any assumptions based on information included or omitted. Liability for loss or damage resulting from any reliance on the Information included or omitted. Liability for loss or damage resulting from any reliance on the Information or use of it (including liability resulting from negligence or where the Group was aware of the possibility of such loss or damage arising) is excluded. This will not operate to limit or restrict the Group's liability for death or personal injury resulting from this negligence. SPC MULTICOMP is the registered trademark of the Group. © Premier Famell plc 2008.

TOLERANCES:
UNLESS OTHERWISE SPECIFIED, DIMENSIONS ARE FOR REFERENCE PURPOSES ONLY.
SPECIFIED,
DIMENSIONS ARE
FOR REFERENCE
PURPOSES ONLY.

DRAWN BY:	DATE:
Veena	02/08/08
CHECKED BY:	DATE:
Suresh	02/08/08
APPROVED BY:	DATE:
G.Cook	17/08/08

	DRAWING TITLE:								
			Receptacle - 7 Way						
	SIZE A	DWG NO.	M10001463	l -	TRONIC FIL -XX(PC2025)		wg	REV A	
_	SCALE: NTS		U.O.M.: mm		SHEET:	2	OF	2	