

Cree® 5-mm Round LED Model # LC503UYL1-30Q-A Data Sheet

30-degree, 5-mm round LED lamp in amber color with water-transparent lens and no stopper

Applications

- Advertising Signs
- Indicators
- Traffic Lights
- Automotive Lighting

Absolute Maximum Ratings $(T_A = 25^{\circ}C)$

Items	Symbol	Absolute Maximum Rating	Unit	
Forward Current	$I_{_{\rm F}}$	50	mA	
Peak Forward Current Note	I _{FP}	200	mA	
Reverse Voltage	V_R	5	V	
Power Dissipation	$P_{_{D}}$	130	mW	
Operation Temperature	T _{opr}	-40 ~ +95	°C	
Storage Temperature	T_{stg}	-40 ~ +100	°C	
Lead Soldering Temperature	T_{sol}	Max. 260°C for 3 sec. max. (3 mm from the base of the epoxy bulb)		
Electrostatic Discharge Classification(MIL-STD-883E)	ESD	Class 2		

Note: Pulse width ≤ 0.1 msec, duty $\leq 1/10$.

Typical Electrical & Optical Characteristics ($T_A = 25$ °C)

Characteristics	Symbol	Condition	Unit	Minimum	Typical	Maximum
Forward Voltage	V_{F}	$I_F = 20 \text{ mA}$	V		2.1	2.6
Reverse Current	I_R	$V_R = 5 V$	μΑ			100
Dominant Wavelength	$\lambda_{_{D}}$	$I_F = 20 \text{ mA}$	nm	584	591	596
Luminous Intensity	I_{v}	$I_F = 20 \text{ mA}$	mcd	3000	4800	
50% Power Angle	2θ1⁄2H-H	$I_F = 20 \text{ mA}$	deg		30	




Standard Bins for LC503UYL1-30Q-A ($I_F = 20 \text{ mA}$)

Lamps are sorted to luminous intensity (I_{v}) and dominant wavelength (λ_{n}) bins shown.

Orders for LC503UYL1-30Q-A may be filled with any or all bins contained as below.

All luminous intensity (I_v) and dominant wavelength (λ_D) values shown and specified are at I_F = 20 mA.

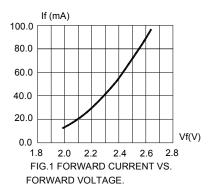


Important Notes:

- 1. All ranks will be included per delivery; rank ratio will be based on the dice distribution.
- 2. Pb content <1000 ppm.
- 3. Tolerance of measurement of luminous intensity is $\pm 15\%$.
- 4. Tolerance of measurement of dominant wavelength is ± 1 nm.
- 5. Tolerance of measurement of $V_{\rm c}$ is ± 0.05 V.
- 6. Packaging methods are available for selection; please refer to the "Cree LED Lamp Packaging Standard" document.
- 7. Please refer to the "Cree LED Lamp Reliability Test Standards" document for reliability test conditions.
- 8. Please refer to the "Cree LED Lamp Soldering & Handling" document for information about how to use this LED product safely.



Graphs



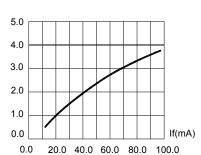
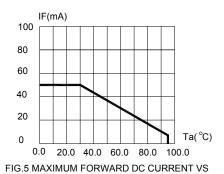


FIG.3 RELATIVE LUMINOUS INTENSITY VS. FORWARD CURRENT.



AMBIENT TEMPERATURE (Tjmax= 105° C)

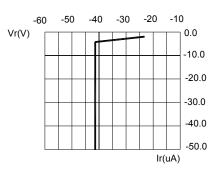
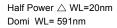
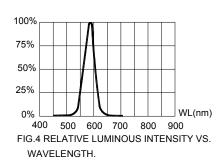


FIG.2 REVERSE CURRENT VS.
REVERSE VOLTAGE.





50% Power Angle: 30°

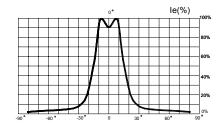


FIG.6 FAR FIELD PATTERN

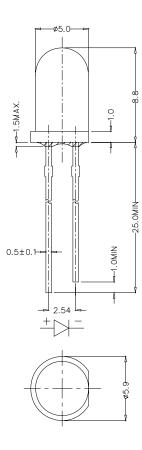


Mechanical Dimensions

All dimensions are in mm. Tolerance is ± 0.25 mm unless otherwise noted.

An epoxy meniscus may extend about 1.5 mm down the leads.

Burr around bottom of epoxy may be 0.5 mm max.



Notes

RoHS Compliance

The levels of environmentally sensitive, persistent biologically toxic (PBT), persistent organic pollutants (POP), or otherwise restricted materials in this product are below the maximum concentration values (also referred to as the threshold limits) permitted for such substances, or are used in an exempted application, in accordance with EU Directive 2002/95/EC on the restriction of the use of certain hazardous substances in electrical and electronic equipment (RoHS), as amended through April 21, 2006.

Vision Advisory Claim

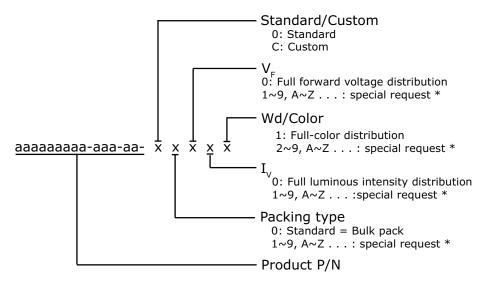
Users should be cautioned not to stare at the light of this LED product. The bright light can damage the eye.



Kit Number System

Cree LED lamps are tested and sorted into performance bins. A bin is specified by ranges of color, forward voltage, and brightness. Sorted LEDs are packaged for shipping in various convenient options. Please refer to the "Cree LED Lamp Packaging Standard" document for more information about shipping and packaging options.

Cree LEDs are sold by order codes in combinations of bins called kits. Order codes are configured in the following manner:



^{*} Contact your Cree sales representative for ordering information.

Standard Available Kits*

Kit Number	Description
LC503UYL1-30Q-A-00001	5mm Round 30 Amber, Full Rank, Bulk Pack
LC503UYL1-30Q-A-00002	5mm Round 30 Amber, IV: Full Rank, Hue: X2-X4, Bulk Pack
LC503UYL1-30Q-A-00003	5mm Round 30 Amber, IV: Full Rank, Hue: X3-X5, Bulk Pack
LC503UYL1-30Q-A-00004	5mm Round 30 Amber, IV: Full Rank, Hue: Consecutive 2 Hue of X2-X4, Bulk Pack
LC503UYL1-30Q-A-00005	5mm Round 30 Amber, IV: Full Rank, Hue: Consecutive 2 Hue of X3-X5, Bulk Pack

^{*} Please contact your Cree representative about the availability of non-standard kits.