

KA317

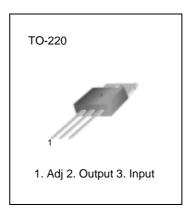
3-terminal posifive adjustable regulator

Features

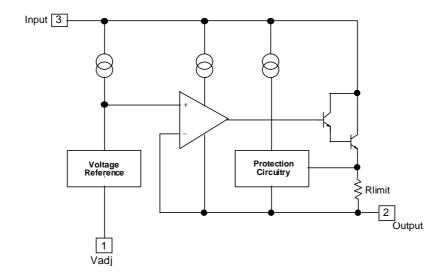
- Output Current In Excess of 1.5A
- · Output Adjustable Between 1. 2V and 37V
- Internal Thermal-Overload Protection
- Internal Short-Circuit Current-Limiting
- Output Transistor Sate-Area Compensation
- · TO-220 Package

Description

This monolithic integrated circuit is an adjustable 3-terminal positive voltage regulator designed to supply more than 1.5A of load current with an output voltage adjustable over a 1.2 to 37V. It employs internal current limiting, thermal shutdown and safe area compensation.



Internal Block Diagram



Absolute Maximum Ratings

Parameter	Symbol	Value	Unit
Input-Output Voltage Differential	Vı - Vo	40	V
Lead Temperature	TLEAD	230	°C
Power Dissipation	PD	Internally limited	W
Operating Temperature Range	TOPR	0 ~ +125	°C
Storage Temperature Range	TSTG	-65 ~+125	°C
Temperature Coefficient of Output Voltage	ΔVο/ΔΤ	±0.02	%/°C

Electrical Characteristics

 $(V_I - V_O = 5V, I_O = 0.5A, 0^{\circ}C \leq T_J \leq +125^{\circ}C, I_{MAX} = 1.5A, P_{MAX} = 20W, unless \ otherwise \ specified)$

Parameter	Symbol	Conditions	Min	Тур.	Max.	Unit
Line Regulation	Rline	T _A = +25°C 3V ≤ V _I - V _O ≤ 40V	-	0.01	0.04	%/V
		3V ≤ V _I - V _O ≤ 40V	-	0.02	0.07	%/V
Load Regulation	Rload	$T_A = +25^{\circ}C$, $10mA \le I_O \le I_{MAX}$ $V_O < 5V$ $V_O \ge 5V$	-	18 0.4	25 0.5	mV %/VO
		$10\text{mA} \le I_O \le I_{MAX}$ $V_O < 5V$ $V_O \ge 5V$	-	40 0.8	70 1.5	mV %/Vo
Adjustable Pin Current	ladj	-	-	46	100	μΑ
Adjustable Pin Current Change	Δladj	$3V \le V_I - V_O \le 40V$ $10mA \le I_O \le I_{MAX}$ $P_D \le P_{MAX}$	-	2.0	5	μА
Reference Voltage	VREF	$3V \le V_{IN} - V_O \le 40V$ $10mA \le I_O \le I_{MAX}$ $P_D \le P_{MAX}$	1.20	1.25	1.30	V
Temperature Stability	STT	-	-	0.7	-	%/Vo
Minimum Load Current to Maintain Regulation	L(MIN)	VI - VO = 40V	-	3.5	12	mA
Maximum Output Current	IO(MAX)	V_I - $V_O \le 15V$, $P_D \le P_{MAX}$ V_I - $V_O \le 40V$, $P_D \le P_{MAX}$ $T_A=25$ °C	1.0	2.2 0.3	-	А
RMS Noise, % of VOUT	eN	T _A = +25°C, 10Hz ≤ f ≤ 10KHz	-	0.003	0.01	%/Vo
Ripple Rejection	RR	V _O = 10V, f = 120Hz without C _{ADJ} C _{ADJ} = 10μF	66	60 75	-	dB
Long-Term Stability, T _J = THIGH	ST	TA = +25°C for end point measurements, 1000HR	-	0.3	1	%
Thermal Resistance Junction to Case	RθJC	-	-	5	-	°C/W

[•] Load and line regulation are specified at constant junction temperature. Change in V_D due to heating effects must be taken into account separately. Pulse testing with low duty is used. (PMAX = 20W)

Typical Perfomance Characteristics

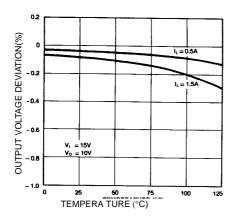


Figure 1. Load Regulation

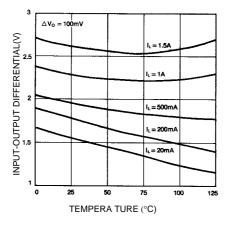


Figure 3. Dropout Voltage

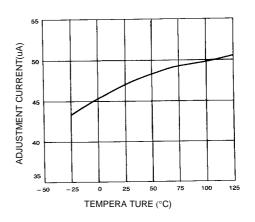


Figure 2. Adjustment Current

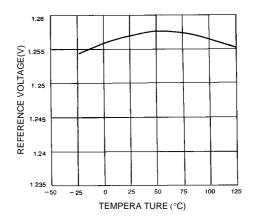
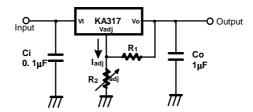


Figure 4. Reference Voltage

Typical Application



 $V_0 = 1.25V (1 + R_2/R_1) + I_{adj}R_2$

Figure 5. Programmable Regulator

Ci is required when regulator is located an appreciable distance from power supply filter.

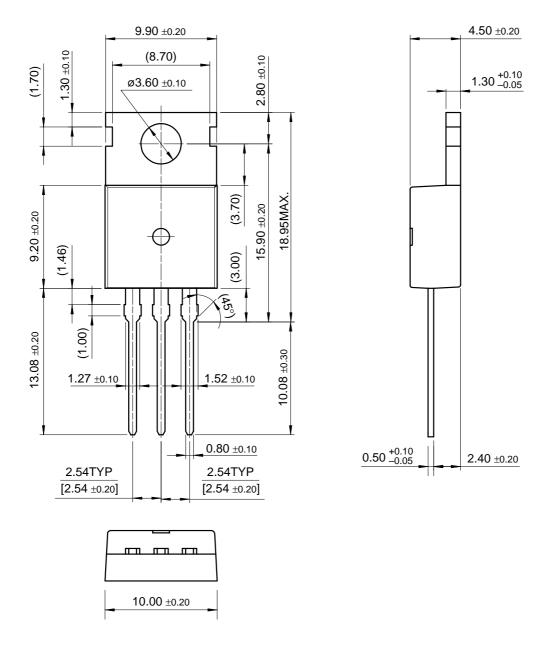
Co is not needed for stability, however, it does improve transient response.

Since IADJ is controlled to less than 100µA, the error associated with this term is negligible in most applications.

Mechanical Dimensions

Package

TO-220



Ordering Information

Product Number	Package	Operating Temperature
KA317	TO-220	0°C to + 125°C

LIFE SUPPORT POLICY

FAIRCHILD'S PRODUCTS ARE NOT AUTHORIZED FOR USE AS CRITICAL COMPONENTS IN LIFE SUPPORT DEVICES OR SYSTEMS WITHOUT THE EXPRESS WRITTEN APPROVAL OF THE PRESIDENT OF FAIRCHILD SEMICONDUCTOR INTERNATIONAL. As used herein:

- Life support devices or systems are devices or systems which, (a) are intended for surgical implant into the body, or (b) support or sustain life, and (c) whose failure to perform when properly used in accordance with instructions for use provided in the labeling, can be reasonably expected to result in a significant injury of the user.
- A critical component in any component of a life support device or system whose failure to perform can be reasonably expected to cause the failure of the life support device or system, or to affect its safety or effectiveness.

www.fairchildsemi.com