# Universal 50 MHz Current Probes for use with oscilloscope, PR 50 and PR 50/SP16



- Bandwidth DC up to 50 MHz
- Nominal current 30 A
- Max. current 50 A, < 10 s
- Automatic zero adjustment and degauss functions
- Overheating and Head Unlocked warning
- Rise time < 7 ns</li>
- External magnetic field rejection rate AC and DC 60 dB
- Rejection rate of fast dv/dt (5kV/µs) < 15 mA t</li>
- 2 metres (PR50) or 8 metres (PR50/SP16) cable length available

#### Description

Designed for use with all types of oscilloscopes, the PR 50 Current Probe offers an ergonomic, robust and high performing solution for the measurement of DC and AC currents up to 50 MHz and up to 50 A.

## Applications

All current measurements DC, AC and complex waveforms with or without DC components.

- Controllers and Inverters

- Static UPS systems
- Switch-mode power supplies (SMPS)
- Welding equipment, etc.
- Electronic ballast

## Safety - Standards

The probe has been designed to comply with: EN 61010-1 EN 61010-2-032 Working Voltage : pollution degree 1 300 V DC or RMS, over voltage cat. I or 150 V DC or RMS, over voltage cat. II 73/23/EEC Low voltage directive EN 50081-1 EN 50082-1 89/336/EEC EMC directive

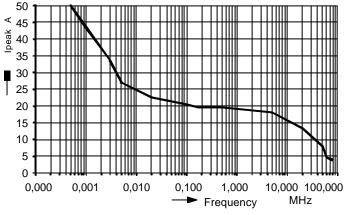


Fig. 1 Frequency Derating

## **Technical Support**

You can address all your technical questions in English to our users' dedicated mailbox: support-pr50@lem.com

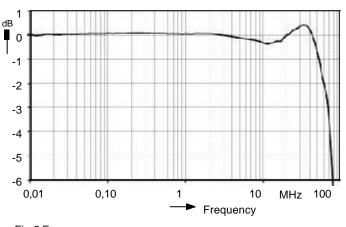


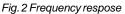
## **Key Elements**

- Standard BNC connector output suitable for use with any oscilloscope.
- Auto zero function is started automatically when the probe is powered. Aditionally it should be used whenever the probe is subjected to current overloads or variation of environmental conditions.
- Auto degauss button which is used to degauss the measuring head optimising the use of the probe performance.
- LED indicators for overheating and unlocked probe head, prevent damaging the probe.
- The probe can be powered from a standard  $\pm 12 \text{ V}/1.3 \text{ A}$  power supply as well as a dedicated LEM power supply type LS 50. The power supply is capable of powering two PR 50's and it complies with the EN 50082 EMC standard.

#### **Electrical data**

l <sub>pn</sub> L	Nominal current Measuring range (max. dura	ation 10 s)	±30	А	
Ρ	<b>U</b>	PR 50	±50	А	
		PR 50/SP16	±43	А	
I <sub>c</sub>	Currentconsumption				
	at nominal current		550	mA	
	during degauss of 6 s		1.3	Α	
$V_{out}$ Output voltage (external load 1M $\Omega$ )					
	Low range, up to 3 A		1	V/A	
	High range, up to 50 A		100	mV/A	
f	Bandwidth (- 3dB)	D	C50	MHz	
X Overall accuracy (DC to 100 Hz at 25°C)					
	at I <sub>PN</sub>	ty	p ±0.5	%	
	atl <sub>PN</sub>	ma	x. ±1.5	%	
t <sub>r</sub>	Risetime		<7	ns	
t <sub>d</sub>	Delay time	PR 50	< 25	ns	
ťď	Delay time	PR 50/SP16	< 50	ns	
External magnetic field rejection rate AC and DC			60	dB	
Rejection rate of fast dv/dt at 5 kV/ $\mu$ s			< 15	mAt	
Output noise level, RMS value					
(measured with 25 MHz filter), typical 1 Insertion impedance					





Reference

**PR50** 

Figure 3 Step response

The probe provides a high quality harmonic response thanks to no pre-shoot and oscillation during the rising edge of a fast current pulse . (see fig. 3).

.



up to 10 MHz

from 10 MHz to 50 MHz

Din	nensions:				
Probe:		L 191 mm x W 29 mm x H 41			
mm					
	Max. conductor size		5 x 5	mm	
	Cablelength	PR 50	2	m	
	C C	PR 50/SP16	8	m	
T <sub>A</sub>	Operating temperature rar	ige	040	°C	
Ť,	Storagetemperature		-1060	°C	
5	Maximum relative humidit	yat31°C	80	%	
	Maximum primary conduc	tor temp.	60	°C	
m	n Weight (probe head, cable and terminal box)				
		PR 50	400	g	
		PR 50/SP16	610	g	
	Environment	indoor use		-	
	Maximum altitude		2000	m	

#### Accessories

The following items are supplied with the PR 50 and with PR 50/SP16:

- Current probe
- Carryingcase
- Power supply cable
- Power supply adapter • Earthinglead
- Operatorsmanual
- Calibration certificate

< 0.1

< 0.4

Ω

Ω



10 ns/dv

LS 50 Power supply

Carrying case

LEM Probes 1 Penketh Place West Pimbo, Skelmersdale Tel. +44/1695/72 05 35, Fax +44/1695/5 02 79 e-mail: probe@lem.com; http://www.lem.com Publication GB 22601 E (03.02)

