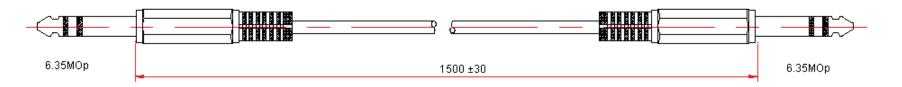
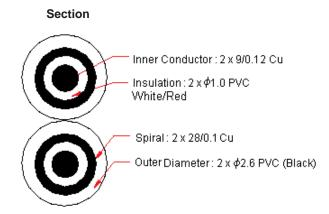


PART	NO.
PARI	MO.

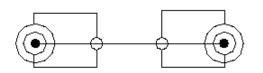
## AV00939

REVISIONS								
ECN#	REV	DESCRIPTION	DRAWN	DATE	CHECKD	DATE	APPRVD	DATE
-	Α	RELEASED	Kiran	03/04/09	Veena	03/04/09	Farnell	17/04/09





## Wring Diagram



Dimensions: Millimetres

## **Part Number Table**

Description	Part Number		
Lead, 6.35mm S Jack Plug to Plug, 1.5M	AV00939		

http://www.farnell.com

http://www.newark.com

http://www.cpc.co.uk

60462\_DWG

Α

This data sheet and its contents (the "Information") belong to the Premier Farnell Group (the "Group") or are licensed to it. No licence is granted for the use of it other than for information purposes in connection with the products to which it relates. No licence of any intellectual property rights is granted. The Information is subject to change without notice and replaces all data sheets previously supplied. The Information supplied is believed to be accurate but the Group assumes no responsibility for its accuracy or completeness, any error in or omission from it or for any use made of it. Users of this data sheet should check for themselves the Information and the suitability of the products for their purpose and not make any assumptions based on information included or omitted. Liability for loss or damage resulting from any reliance on the Information or use of it (including liability resulting from engligence or where the Group was aware of the possibility of such loss or damage arising) is excluded. This will not operate to limit or restrict the Group's liability for death or personal injury resulting from its negligence. SPC pro-SIGNAL is the registered trademark of the Group. © Premier Farnell plc 2009.

UNLESS OTHERWISE SPECIFIED, DIMENSIONS ARE FOR REFERENCE PURPOSES ONLY.

**TOLERANCES:** 

DRAWN BY:	DATE:
Kiran	03/04/09
CHECKED BY:	DATE:
Veena	03/04/09
APPROVED BY:	DATE:
Farnell	17/04/09

DRAW	ING TITLE:			
		Lead - 6.35mm S Jac	k Plug to Plug, 1.5	M
SIZE	DWG NO.		ELECTRONIC FILE	REV

SCALE: NTS U.O.M.: mm SHEET: 1 OF 1