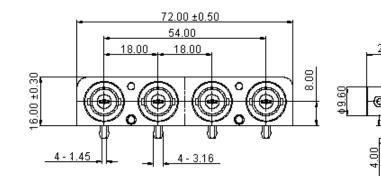
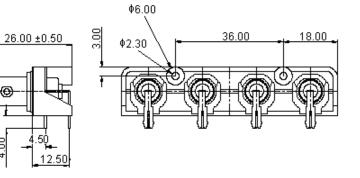
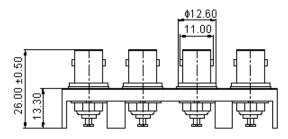
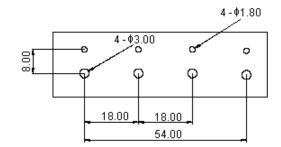
	PART NO.		REVISIONS							
	- I	ECN #	REV	DESCRIPTION	DRAWN	DATE	CHECKD	DATE	APPRVD	DATE
		-	А	RELEASED	Kiran	09/4/09	Veena	09/4/09	Farnell	23/04/09

0









PCB Layout

Dimensions : Millimetres

Specifications

Item	Description	Material	Finish	Part Number	
1	Housing	ABS	Black		
2	Body	Zinc	Nickel Plated		
3	Insulator	POM	Natural	SB124 (1X4)	
4	Center Contact		Nickel Plated		
5	Contact Pin	Brass			
6	Sheet Copper				

http://www.farnell.com

http://www.newark.com

http://www.cpc.co.uk

(the Gloup) of ale licensed of it. No licence is granted for the use of it often tran for information purposes in connection with the products to which it relates. No licence of any intellectual property rights is granted. The Information is subject to change with- out notice and replaces all data sheets previously supplied. The Information supplied is believed to be accurate but the Group assumes no responsibility for its accuracy or completeness, any error in or omission from it or for any use made of it. Users of this data sheet should check for themselves the Information and the suitability of the prod- ucts for their purpose and not make any assumptions based on information included or omitted. Liability for loss or damage resulting from any reliance on the Information or	TOLERANCES:	DRAWN BY:	DATE:	DRAWING TITLE:			
	UNLESS OTHERWISE SPECIFIED, DIMENSIONS ARE FOR REFERENCE PURPOSES ONLY.	Kiran	09/04/09	Four BNC Female in One Row - 9			0
		CHECKED BY:	DATE:	SIZE DWG NO.	M10002104	ELECTRONIC FILE	REV
		Veena	09/04/09	Δ		77134 DWG	А
		APPROVED BY:	DATE:				
or restrict the Group's liability for death or personal injury resulting from its negligence. SPC MULTICOMP is the registered trademark of the Group. © Premier Farnell plc 2009.		Farnell	23/04/09	SCALE: NTS	U.O.M.: mm	SHEET: 1 OI	F 1