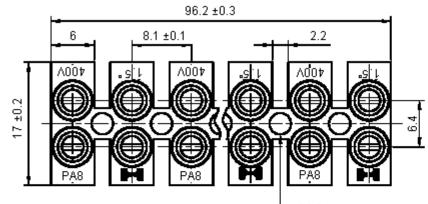
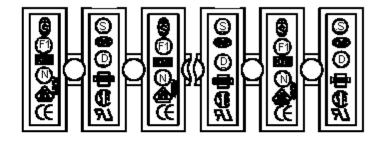
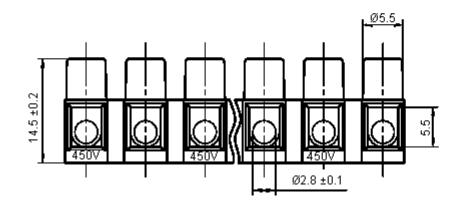
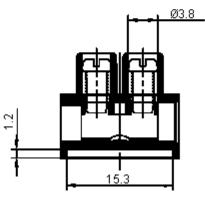
	PART NO.		REVISIONS								
		ECN #	REV	DESCRIPTION	DRAWN	DATE	CHECKD	DATE	APPRVD	DATE	
	PA8H	-	А	RELEASED	Naveen	26/6/10	Jagan	26/6/10	Farnell	12/7/10	

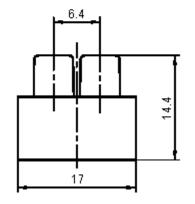


- Ø2.9









Dimensions : Millimetres

(the 'Group') or are licensed to it. No licence is granted for the use of it other than for information purposes in connection with the products to which it relates. No licence of any intellectual property rights is granted. The Information is subject to change with- out notice and replaces all data sheets previously supplied. The Information supplied is believed to be accurate but the Group assumes no responsibility for its accuracy or completeness, any error in or omission from it or for any use made of it. Users of this data sheet should check for themselves the Information and the suitability of the prod- ucts for their purpose and not make any assumptions based on information included or omitted. Liability for loss or damage resulting from any relance on the Information or	TOLERANCES:	DRAWN BY:	DATE:	DRAWING TITLE:					
	UNLESS OTHERWISE SPECIFIED, DIMENSIONS ARE FOR REFERENCE PURPOSES ONLY.	Naveen	26/06/10		Terminal Block - Without Wire Protector				
		CHECKED BY:	DATE:	SIZE DWG NO.		ELECTRONIC FILE	REV		
		Jagan	26/06/10	Α	M10002440	PA8H_DWG	Α		
		APPROVED BY:	DATE:						
or restrict the Group's liability for death or personal injury resulting from its negligence. SPC MULTICOMP is the registered trademark of the Group. © Premier Farnell plc 2010.		Farnell	12/07/10	SCALE: NTS	U.O.M.: mm	SHEET: 1 OI	F 2		

	PART NO.		REVISIONS									
		ECN #	REV	DESCRIPTION	DRAWN	DATE	CHECKD	DATE	APPRVD	DATE		
	PA8H	-	А	RELEASED	Naveen	26/6/10	Jagan	26/6/10	Farnell	12/7/10		

Specifications:

Housing material	: Nylon 66, UL94V-2, natural.
Terminal insert	: Brass metal alloy, nickel plated.
Screws	: Zinc plated, yellow chromed.
Working temperature	: 110°C.

Part Number Table

Description	Part Number					
Terminal Block, 12Way, 6A, PA	PA8H					

http://www.farnell.com

http://www.newark.com

http://www.cpc.co.uk

Information purposes in connection with the products to which it relates. No licence of any intellectual property rights is granted. The Information is subject to change with- out notice and replaces all data sheets previously supplied. The Information supplied is believed to be accurate but the Group assumes no responsibility for its accuracy or completeness, any error in or ornision from it or for any use made of it. Users of this data sheet should check for themselves the Information and the suitability of the prod- ucts for their purpose and not make any assumptions based on information included or omitted. Liability for loss or damage resulting from any reliance on the Information or	TOLERANCES:	DRAWN BY:	DATE:	DRAWING TITLE:			
	UNLESS OTHERWISE SPECIFIED, DIMENSIONS ARE FOR REFERENCE PURPOSES ONLY.	Naveen	26/06/10	Terminal Block - Without Wire Protect			
		CHECKED BY:	DATE:	SIZE DWG NO.		ELECTRONIC FILE	REV
		Jagan	26/06/10	Δ	M10002440	PA8H DWG	Α
		APPROVED BY:	DATE:				<u> </u>
		Farnell	12/07/10	SCALE: NTS	U.O.M.: mm	SHEET: 2 OI	F 2