

# **General information**

#### Signal Lamps with integral lamps/LEDs

The soldered lamps/LEDs without base cannot be replaced.

### Signal Lamps with lamp socket

An integral lamp socket allows replacement of lamps/LEDs of the appropriate type.

#### Filament operating life

Operating life specifications refer to AC voltage operation. If operated with DC voltage, these values are reduced by 40%.

#### Color and lenses

**transparent** = clear, grooved on inner surface for better

light diffusion

opaque = translucent but not clear

#### Standard mounting dimensions

We recommend use of mounting hole diameters 16, 22 and 30 mm, as these comply with international standard recommendations and DIN standards.

#### **Limit values**

The voltage specified as the limit value is the standard insulating voltage for the signal lamps.

The permitted ambient temperatures are always specified in conjunction with the maximum power of the lamps used, and the signal lamp should be located outside of the space subject to increased temperature.

## **CE-Conformity**

The CE-Conformity of the products of Chapter "Signal Lamps" can be divided into the following groups – corresponding to the Low-Voltage Directives 72/23/EWG:

### All products with voltage > 50 V

For these components the Low-Voltage Directive 73/23/ EWG aplies.

### All products with voltage < 50 V

No directive applies for these components.

### **EMC-Law**

The components of this catalogue are within the meaning of the law concerning the electromagnetic conformity (= EMC-Law) "basic components as, for ex., switches, signal lamps or like" and, therefore, do not fall within the scope of the EMC-Law.

#### **Declaration of conformity**

Declarations of conformity for all concerned products are available and can be delivered upon request. Please always state the exact order reference of the desired product.

#### Marking

The marking will be corresponding to the Low-Voltage Directive 73/23/EWG resp. the Directive "CE-Marking 93/68/EWG" either on the packing or on the product itself.

3 - 2 Signal lamps



## Lens colour suitability for illumination

Lens color	Suitable for:		Lens colour	Suitable for:	
transparent	Filament lamps Neon lamps opaque	Filament lamps	Neon lamps		
colourless	limited	good	white	limited	not suitable
red	good	good	red	good	not suitable
yellow	good	good	yellow	good	not suitable
green	good	limited*	green	limited	not suitable
blue	limited	limited*	blue	limited	not suitable

<sup>\*</sup>Neon glow lamps are well suitable

#### **Neon lamps**

Neon lamps may glow on a short time after having been switched off, for example in combination with long wires.

To avoid this, a parallel resistor with 1,2 M $\Omega$   $^{1}\!/_{4}$  W, can be used

## **Engraving and Hot Stamping**

Custom-made legend inserts, photographic film inserts or customer-specific inserts. Standard font DIN 30 640, thin

type setting A or narrow-spaced semi-bold type E, however, with rounded ends of characters.

Type size*	Line thickness	Standard colour combinations		
in mm	in mm	Lens colour	Legend	
3	0,35	transparent:		
4	0,5	colourless and red yellow, green, blue	white white	
5	0,6	yellow, green, blue	Wille	
6	0,7	opaque:		
8	0,8	black and dark grey white, red, yellow, green	white black	
10	1	blue and light grey	black	
12,5	1,2			

<sup>\*</sup>The selected type size depends on text length and lens size.

Signal lamps 3 - 3



### **General data**

Signal lamps with integral LED, mounting hole diameter from 5 to 10 mm. The mm specification in the product name indicates the appropriate mounting hole diameter of the signal lamps.

### Content

Signal lamps with integrated LED, 5 mm Signal lamps with integrated LED, 5 mm, protruding LED Signal lamps with integrated LED, 5 mm, round protruding lens Signal lamps with integrated LED, 5 mm, round flush lens Signal lamps with integrated LED, 5 mm, triangular flush lens	3-6 3-7 3-8 3-8
Signal lamps with integrated LED, 7.0 mm Signal lamps with integrated LED, 7.0 mm, round protruding lens	<b>3 - 10</b> 3 - 11
Signal lamps with integrated LED, 9.1 mm Signal lamps with integrated LED, 9.1 mm, round lens Signal lamps with integrated LED, 9.1 mm, round protruding lens	<b>3 - 12</b> 3 - 13 3 - 13
Signal lamps with integrated LED, 10 mm Signal lamps with integrated LED, 10 mm, protruding LED Signal lamps with integrated LED, 10 mm, round lens	<b>3 - 1</b> 4 3 - 15 3 - 16

Signal lamps 3 - 5



### **Technical data**

General	information
Form of	: lens

see order block Colour of lens see order block Diameter of collar see order block

#### **Dimensions**

see order block Length of collar Overall height see order block Mounting depth see order block Mounting hole 5 mm

### Mechanical design

pressing into hole Mounting Terminals solder terminals Lamp socket

see order block Lamp

### **Electrical characteristics**

Operating voltage UB see order block

Forward voltage U<sub>F</sub> at 25°C

at 10 mA forward current

2.2

Reverse voltage U<sub>R</sub> at 25°C 3 V

Forward current, I<sub>F</sub> at 25°C see order block

Reverse current 100 μA

I<sub>R</sub> at 25°C Power dissipation

P<sub>tot</sub> at 25°C max. 120 mW

# Other specifications

Degree of protection from front side IP40 Weight 0,35 g

### Operating voltage U<sub>B</sub>: DC voltage from 5 to 28 V

A suitable series resistor is installed in the unit; versions without series resistor must be fitted with an external one.

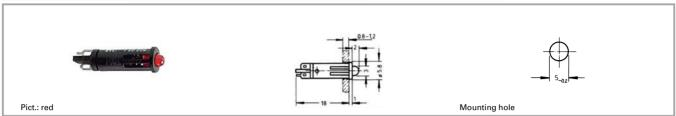
External resistor:  $R_V = (U_B - U_F):I_F$ 

Recommended ratings of external resistors:

- for 5 7 V = 330  $\Omega$  0.25 W for 12 16 V = 1.1 k $\Omega$  0.25 W for 24 28 V = 2.4 k $\Omega$  0.5 W



## Signal lamps with integrated LED, 5 mm, protruding LED

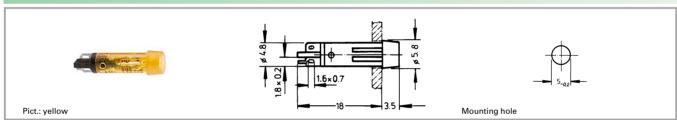


				·	
Integrated currency resistor	Operating voltage U <sub>B</sub>	Forward current, I <sub>F</sub> at 25°C	Lamp	Colour of lens	Order no.
yes	24 - 28 V	8 - 12 mA	LED red	transparent red	1.69.508.804/0000
yes	24 - 28 V	8 - 12 mA	LED green	transparent green	1.69.508.810/0000
yes	24 - 28 V	8 - 12 mA	LED yellow	transparent yellow	1.69.508.816/0000

Technical data see page 3 - 6

Long terminal is anode.

# Signal lamps with integrated LED, 5 mm, round protruding lens



Integrated currency resistor	Operating voltage U <sub>B</sub>	Forward current, I <sub>F</sub> at 25°C	Lamp	Colour of lens	Order no.
yes	24 - 28 V	8 - 12 mA	LED red	transparent red	1.69.508.834/1301
yes	24 - 28 V	8 - 12 mA	LED green	transparent green	1.69.508.840/1503
yes	24 - 28 V	8 - 12 mA	LED yellow	transparent yellow	1.69.508.846/1402
yes	24 - 28 V	8 - 12 mA	LED super bright red	transparent red	1.69.508.835/1300
yes	24 - 28 V	8 - 12 mA	LED super bright yellow	transparent yellow	1.69.508.847/1400

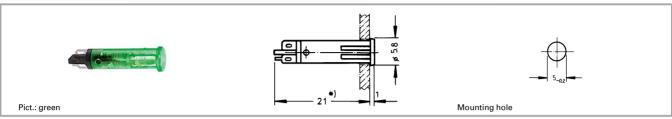
Technical data see page 3 - 6

Long terminal is anode.

Integr.



# Signal lamps with integrated LED, 5 mm, round flush lens



Integrated currency resistor	Operating voltage U <sub>B</sub>	Forward current, I <sub>F</sub> at 25°C	Lamp	Colour of lens	Order no.
no	according to series resistor 5 - 28 V	max. 20 mA	LED red	transparent red	1.69.508.861/1301
no	according to series resistor 5 - 28 V	max. 20 mA	LED green	transparent green	1.69.508.867/1503
no	according to series resistor 5 - 28 V	max. 20 mA	LED yellow	transparent yellow	1.69.508.873/1402
yes	24 - 28 V	8 - 12 mA	LED red	transparent red	1.69.508.864/1301
yes	24 - 28 V	8 - 12 mA	LED green	transparent green	1.69.508.870/1503
yes	24 - 28 V	8 - 12 mA	LED yellow	transparent yellow	1.69.508.876/1402
yes	24 - 28 V	8 - 12 mA	LED super bright red	transparent red	1.69.508.865/1300
yes	24 - 28 V	8 - 12 mA	LED super bright yellow	transparent yellow	1.69.508.877/1400

Technical data see page 3 - 6

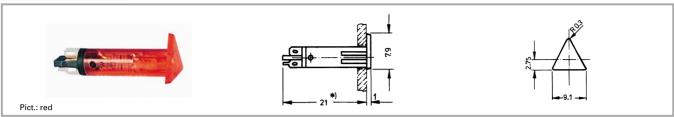
Integr.

Long terminal is anode.

<sup>\*</sup> Without series resistor, mounting depth = 18 mm.



## Signal lamps with integrated LED, 5 mm, triangular flush lens



Integrated currency resistor	Operating voltage U <sub>B</sub>	Forward current, I <sub>F</sub> at 25°C	Lamp	Colour of lens	Order no.
yes	24 - 28 V	8 - 12 mA	LED red	transparent red	1.69.508.934/1301
yes	24 - 28 V	8 - 12 mA	LED green	transparent green	1.69.508.940/1503
yes	24 - 28 V	8 - 12 mA	LED yellow	transparent yellow	1.69.508.946/1402
yes	24 - 28 V	8 - 12 mA	LED super bright red	transparent red	1.69.508.935/1300
yes	24 - 28 V	8 - 12 mA	LED super bright yellow	transparent yellow	1.69.508.947/1400

Technical data see page 3 - 6

Long terminal is anode.

\* Without series resistor, mounting depth = 18 mm.

# Signal lamps with integrated LED, 7.0 mm





Pict.: yellow Mounting hole

### **Technical data**

### **General information**

Form of lens Colour of lens Diameter of collar

### **Dimensions**

Overall height Mounting depth Mounting hole

### Mechanical design

Mounting Terminals Lamp socket Lamp round protruding see order block 8.5 mm

5 mm 27.5 mm 7.0 mm

pressing into hole solder terminals no see order block

### **Electrical characteristics**

 $\begin{array}{c} \text{Operating voltage} \\ \text{U}_{\text{B}} & \text{24 - 28 V} \\ \text{Forward voltage} \end{array}$ 

U<sub>F</sub> at 25°C at 20 mA forward current 2.4 V

Reverse current  $I_R$  at 25°C 3 V

Forward current,

 $I_{F}$   $$\rm max.~20~mA$$  Reverse current  $I_{R}$  at 25°C  $$\rm 100~\mu A$$ 

Power dissipation
Ptot at 25°C max. 120 mW
Light intensity see order block

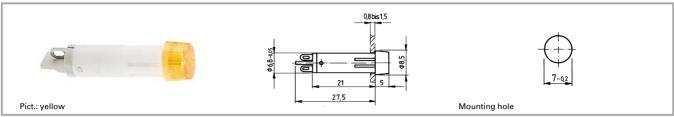
Other specifications Degree of protection

from front side IP40

3



# Signal lamps with integrated LED, 7.0 mm, round protruding lens



Operating voltage U <sub>B</sub>	Forward current, I <sub>F</sub>	Lamp	Colour of lens	Light intensity	Order no.
24 - 28 V	max. 20 mA	LED white	transparent colourless	400 mcd	1.69.511.101/1000
24 - 28 V	max. 20 mA	LED red	transparent red	200 mcd	1.69.511.102/1300
24 - 28 V	max. 20 mA	LED yellow	transparent yellow	200 mcd	1.69.511.103/1400
24 - 28 V	max. 20 mA	LED green	transparent green	1000 mcd	1.69.511.104/1500
24 - 28 V	max. 20 mA	LED blue	transparent blue	300 mcd	1.69.511.105/1600

Technical data see page 3 - 10





# Signal lamps with integrated LED, 9.1 mm





Pict.: red colourless Mounting hole

### **Technical data**

**General information Electrical characteristics** Form of lens round protruding Operating voltage Colour of lens see order block UB 24 - 28 V Diameter of collar 11 mm Forward voltage U<sub>F</sub> at 25°C at 20 mA forward current **Dimensions** 2.4 V Reverse voltage Overall height see order block Mounting depth 30.5 mm U<sub>R</sub> at 25°C 3 V Mounting hole Reverse current 9.1 mm I<sub>R</sub> at 25°C 100 µA

Mechanical designPower dissipationMountingring nutPtot at 25°Cmax. 120 mWTerminalssolder terminalsLight intensity at 20 mAsee order blockLamp socketno

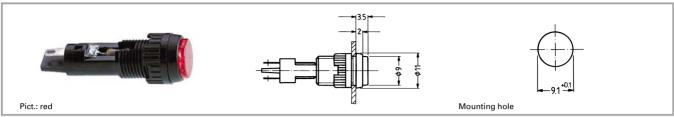
Lamp see order block Other specifications
Degree of protection
from front side IP40
Weight 1 g

## Accessories Signal lamps with integrated LED, 9.1 mm

Description	Photo	Order no.	Page
Fixing spanner M 9, M 10		5.58.002.025/0105	5 - 23



## Signal lamps with integrated LED, 9.1 mm, round lens



Operating voltage U <sub>B</sub>	Light intensity at 20 mA	Lamp	Colour of lens	Order no.
24 - 28 V	200 mcd	LED super bright red	transparent red	1.02.157.105/1300
24 - 28 V	1000 mcd	LED super bright green	transparent green	1.02.157.110/1500
24 - 28 V	200 mcd	LED super bright yellow	transparent yellow	1.02.157.115/1400
24 - 28 V	300 mcd	LED super bright blue	transparent blue	1.02.157.120/1600
24 - 28 V	400 mcd	LED super bright white	transparent colourless	1.02.157.125/1000

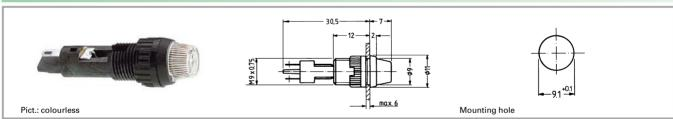
Technical data see page 3 - 12

#### Accessories:

Fixing spanner M 9, M 10: 5.58.002.025/0105

With integrated series resistor. Other voltages on request.

# Signal lamps with integrated LED, 9.1 mm, round protruding lens



Operating voltage U <sub>B</sub>	Light intensity at 20 mA	Lamp	Colour of lens	Order no.
24 - 28 V	200 mcd	LED super bright red	transparent red	1.02.157.505/1300
24 - 28 V	1000 mcd	LED super bright green	transparent green	1.02.157.510/1500
24 - 28 V	200 mcd	LED super bright yellow	transparent yellow	1.02.157.515/1400
24 - 28 V	300 mcd	LED super bright blue	transparent blue	1.02.157.520/1600
24 - 28 V	400 mcd	LED super bright white	transparent colourless	1.02.157.525/1000

Technical data see page 3 - 12

### Accessories:

Fixing spanner M 9, M 10: 5.58.002.025/0105

With integrated series resistor. Other voltages on request.

## Signal lamps with integrated LED



## Signal lamps with integrated LED, 10 mm



### **Technical data**

Conoral	information
General	information

Form of lens Colour of LED / lens Diameter of collar

**Dimensions** 

Overall height Mounting depth Mounting hole

Mechanical design

Mounting **Terminals** 

Lamp socket Lamp

see order block see order block 12.5 mm

see order block 30.5 mm 10 mm

pressing into hole quick connecter 2.8 x 0.8 tin-plated

see order block

**Electrical characteristics** 

Operating voltage UB see order block

Forward voltage U<sub>F</sub> at 25°C at 20 mA forward current 2.4 V

Reverse voltage U<sub>R</sub> at 25°C 3 V

Forward current, see order block

Reverse current I<sub>R</sub> at 25°C 100 μA

Power dissipation

max. 120 mW  $P_{tot}\,$  at 25°C Light intensity see order block Protecting diode see order block

Other specifications

Degree of protection from front side IP40 Weight 2,44 g

Operating voltage U<sub>B</sub>: DC voltage from 6 - 28 V

A suitable series resistor is installed in the unit; the version without resistor must be fitted with an external one. A version with an additional protective diode is available to protect the LED against any voltage peaks.

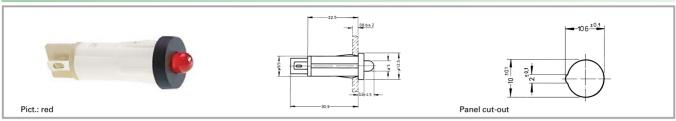
External resistor:  $R_V = (U_B - U_F) : I_F$ 

Recommended ratings of external resistors:

- for 6 7 V = 330  $\Omega$  0.25 W for 12 16 V = 680  $\Omega$  0.5 W
- for 24 28 V = 1500  $\Omega$  1 W

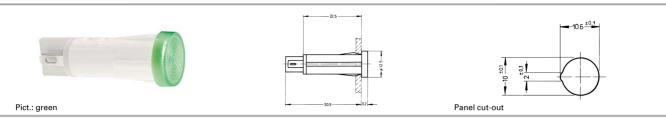
# Signal lamps with integrated LED

## Signal lamps with integrated LED, 10 mm, protruding LED



Integrated currency resistor	Protecting diode	Operating voltage U <sub>B</sub>	Forward current, I <sub>F</sub>	Colour of LED / lens	Light intensity	Order no.
no	yes	according to series resistor 6 - 28 V	max. 20 mA	red	1000 mcd	1.69.525.051/0000
no	yes	according to series resistor 6 - 28 V	max. 20 mA	green	1000 mcd	1.69.525.056/0000
no	yes	according to series resistor 6 - 28 V	max. 20 mA	yellow	200 mcd	1.69.525.061/0000
no	no	according to series resistor 6 - 28 V	max. 20 mA	red	200 mcd	1.69.525.001/0000
no	no	according to series resistor 6 - 28 V	max. 20 mA	green	1000 mcd	1.69.525.006/0000
no	no	according to series resistor 6 - 28 V	max. 20 mA	yellow	200 mcd	1.69.525.011/0000
yes	yes	24 - 28 V	15 - 20 mA	red	200 mcd	1.69.525.054/0000
yes	yes	24 - 28 V	13 - 18.5 mA	green	1000 mcd	1.69.525.059/0000
yes	yes	24 - 28 V	13 - 18.5 mA	yellow	200 mcd	1.69.525.064/0000
yes	no	24 - 28 V	15 - 20 mA	red	200 mcd	1.69.525.004/0000
yes	no	24 - 28 V	13 - 18.5 mA	green	1000 mcd	1.69.525.009/0000
yes	no	24 - 28 V	13 - 18.5 mA	yellow	200 mcd	1.69.525.014/0000

Technical data see page 3 - 14



Integrated currency resistor	Protecting diode	Operating voltage U <sub>B</sub>	Forward current, I <sub>F</sub>	Colour of LED / lens	Light intensity	Order no.
yes	yes	24 - 28 V	15 - 20 mA	red / red	200 mcd	1.69.525.255/1300
yes	yes	24 - 28 V	13 - 18.5 mA	green / green	1000 mcd	1.69.525.260/1500
yes	yes	24 - 28 V	13 - 18.5 mA	yellow / yellow	200 mcd	1.69.525.265/1400
yes	yes	24 - 28 V		blue / blue	300 mcd	1.69.525.266/1600
yes	yes	24 - 28 V		colourless / white	400 mcd	1.69.525.271/1000
yes	no	24 - 28 V	15 - 20 mA	red / red	200 mcd	1.69.525.205/1300
yes	no	24 - 28 V	13 - 18.5 mA	green / green	1000 mcd	1.69.525.210/1500
yes	no	24 - 28 V	13 - 18.5 mA	yellow / yellow	200 mcd	1.69.525.215/1400
yes	no	24 - 28 V		blue / blue	300 mcd	1.69.525.216/1600
yes	no	24 - 28 V		colourless / white	400 mcd	1.69.525.221/1000

Technical data see page 3 - 14

3