



## Farnell Order Code: 1538939

# FOX MODEL: FXO-HC735R-106.25 FOX Part Number: 768-106.25-22

HCMOS, CERAMIC, SMD, OSCILLATOR

### A. Specifications

A. Specifications	
Parameters	
Frequency	106.25 MHz
Frequency Stability <sup>1</sup>	±50 PPM
Temperature Range Operating (T <sub>OPR</sub> ) Storage (T <sub>STG</sub> )	-40°C ~ +85°C -55°C ~ +125°C
Supply Voltage (V <sub>DD</sub> )	3.3V ± 5%
Input Current (I <sub>DD</sub> )	47 mA Max
Output Voltage (Vol) (VoH)	10% V <sub>DD</sub> Max 90% V <sub>DD</sub> Min
Output Symmetry (50% V <sub>p-p</sub> Level)	45% ~ 55%
Rise Time (10% ~ 90% V <sub>p-p</sub> ) (TR) Fall Time (90% ~ 10% V <sub>p-p</sub> ) (TF)	3 nS Max 3 nS Max
Output Load (HCMOS)	15 pF Max
Startup Time (T <sub>S</sub> )	10 ms Max
Output Enable / Disable Time <sup>2</sup>	100 nS Max
Phase Jitter (12kHz ~ 20MHz)	0.85 pS Typ.
Maximum Soldering Temp / Time	260°C / 10 Seconds
Moisture Sensitivity Level (MSL)	1
Termination Finish	Au

 $<sup>^{\</sup>rm 1}$  Inclusive of 25°C tolerance, operating temperature range, input voltage change, load change, aging, shock, and vibration.

<sup>&</sup>lt;sup>2</sup>An internal pullup resistor from pin 1 to pin 4 allows active output if pin 1 is left open.

ENABLE/DISABLE FUNCTION <sup>2</sup>			
Pin 1	OUTPUT (Pin 3)		
OPEN <sup>2</sup>	ACTIVE		
'1' Level VIH ≥ 70%V <sub>DD</sub>	ACTIVE		
'0' Level VIL ≤ 30%V <sub>DD</sub>	High Z		

**NOTE** A  $0.01\mu F$  bypass capacitor should be placed between V  $_{DD}$  (Pin4) and GND (Pin 2) to minimize power supply line noise.

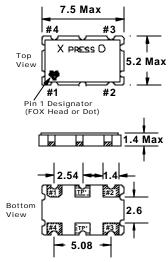
#### RoHS Compliance Status: Compliant

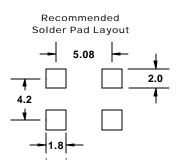


Drawing is for reference to critical specifications defined by size measurements

Certain non-critical visual attributes, such as side castellations, reference pin shape, etc. may vary

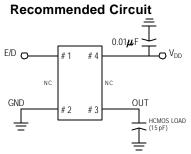
#### B. Mechanical / Dimensions (millimeters):





Note: X PRESSO HCMOS XOs are designed to fit or industry standard, 4 pad, layouts.

Pin Connections #1) E/D #3 Output #2 GND #4 VDD \*TP are test points and are NC



<u>NOTE</u>: The above specifications, having been carefully prepared and checked, is believed to be accurate at the time of publication; however, no responsibility is assumed by Fox Electronics for inaccuracies.

respensionly is assumed by the Electronics for massuration.				
Reference / Comments	Title / Description: Product Specifications			
	Drawing Number: DWG-4549-2 Rev: 1		Size: A	
	Part Number: 768-106.25-22 Draftsperson: AR Approved: BN		Cage: 61429	
			Date: 01/15/2008	
Page 1 of 1				