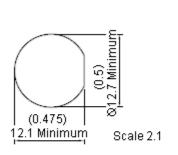
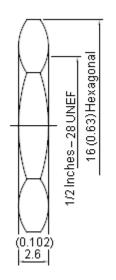


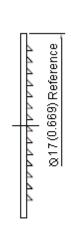
PART NO.

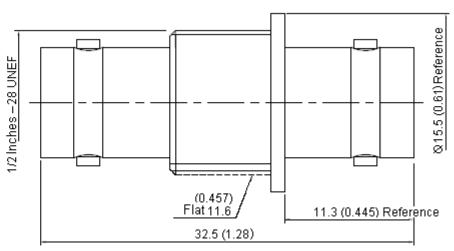
13-29-7

REVISIONS								
ECN #	REV	DESCRIPTION	DRAWN	DATE	CHECKD	DATE	APPRVD	DATE
-	Α	RELEASED	Shashi	16/1/12	Jagan	16/1/12		30/1/12









Dimensions: Millimetres (Inches)

## **Specifications:**

Electrical:

Frequency range : DC-4 GHz Nominal impedance : 50  $\Omega$ 

Materials:

Bodies : Brass per JIS-C3604 Center contact : Brass per JIS-C360

Insulation : Teflon per ASTM D1457 and ASTM D1710

Mechanical:

Interface in accordance with MIL-STD-348A

**Environmental:** 

Operating temperature range : -40°C to +60°C

Important Notice: This data sheet and its contents (the "Information") belong to the members of the Premier Farnell group of companies (the "Group") or are licensed to it. No licence is granted for the use of it other than for information purposes in connection with the products to which it relates. No licence of any intellectual property rights is granted. The Information is subject to change without notice and replaces all data sheets previously supplied. The Information supplied is believed to be accurate but the Group assumes no responsibility for its accuracy or completeness, any error in or omission from it or for any use made of it. Users of this data sheet should check for themselves the Information and the suitability of the products for their purpose and not make any assumptions based on information included or omitted. Liability for loss or damage resulting from any reliance on the Information or use of it (including liability resulting from negligence or where the Group was aware of the possibility of such loss or damage arising) is excluded. This will not operate to limit or restrict the Group Is liability for death or personal injury resulting from its negligence. Multicomp is the registered trademark of the Group. © Permier Farnell plc 2012.

TOLERANCES:	DRAWN BY:	DATE:
UNLESS OTHERWISE	Shashi	16/01/12
SPECIFIED,	CHECKED BY:	DATE:
DIMENSIONS ARE FOR REFERENCE	Jagan	16/01/12
PURPOSES ONLY.	APPROVED BY:	DATE:
		30/01/12

DRAWING TITLE:								
	Adaptor -	BNC Jack - Jac	k, Bu	ılkhead	, 50	Ohm		
SIZE <b>A</b>	DWG NO.	M10001978	_	TRONIC FIL		REV A		
SCALE: NTS		U.O.M.: mm (Inches)		SHEET:	1 0	F 2		



PART NO.

13-29-7

REVISIONS								·
ECN #	REV	DESCRIPTION	DRAWN	DATE	CHECKD	DATE	APPRVD	DATE
-	Α	RELEASED	Shashi	16/1/12	Jagan	16/1/12		30/1/12

## **Specification Table**

Description	Material	Finish	Part Number		
Nut	Brass	Nickel			
Washer	Steel	NICKEI			
Insulation	POM	None			
Body	Brass	Nickel 100 μ Inches Minimum	13-29-7		
Insulation	ABS	None			
Center Contact	Brass	Gold 100 μ Inches			
Washer	ыазэ	Nickel			

www.element14.com www.farnell.com www.newark.com

Important Notice: This data sheet and its contents (the "Information") belong to the members of the Premier Farnell group of companies (the "Group") or are licensed to it. No licence is granted for the use of it other than for information purposes in connection with the products to which it relates. No licence of any intellectual property rights is granted. The Information supplied is believed to be accurate but the Group assumes no responsibility for its accuracy or completeness, any error in or omission from it or for any use made of it. Users of this data sheet should check for themselves the Information and the suitability of the products for their purpose and not make any assumptions based on information included or omitted. Liability for loss or damage resulting from any reliance on the Information are of it (including liability resulting from negligence or where the Group was aware of the possibility of such loss or damage arising) is excluded. This will not operate to limit or restrict the Group's liability for death or personal injury resulting from its negligence. Multicomp is the registered trademark of the Group. © Premier Farnell ptc 2012.

UNLESS OTHERWISE SPECIFIED, DIMENSIONS ARE FOR REFERENCE PURPOSES ONLY.

TOLERANCES:

DRAWN BY:	DATE:
Shashi	16/01/12
CHECKED BY:	DATE:
Jagan	16/01/12
APPROVED BY:	DATE:
	30/01/12

DRAWING TITLE:

Adaptor - BNC Jack - Jack, Bulkhead, 50 Ohm

| SIZE | DWG NO. | M10001978 | ELECTRONIC FILE | REV | 1169703-TDS\_DWG | A

SCALE: NTS U.O.M.: mm (Inches) SHEET: 2 OF 2