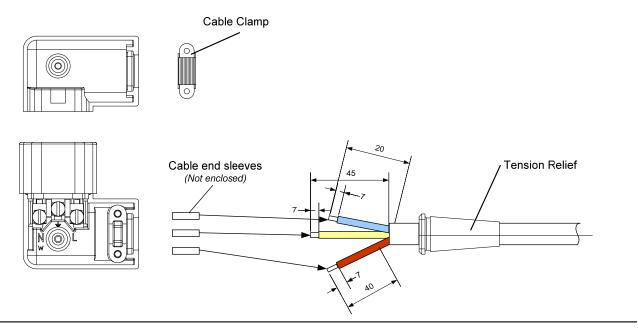
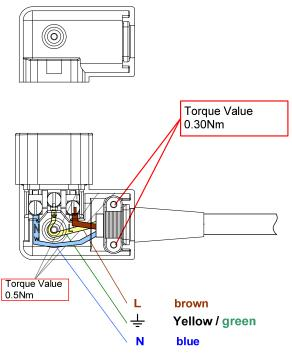
MOUNTING DESCRIPTION



2. Wiring for 4733 & 4736





Applicable Cable Types:

Cable Type:

4733/4736: According to IEC60227-5 or IEC60245-4

Type 60227 IEC 53 or Type 60245 IEC 53

SJT (10A/125V) SJT (15A/250V)

Max. Cable Diameter:

Ø 8.5mm for 4733.0X00 Ø 10.0mm for 4736.0X00

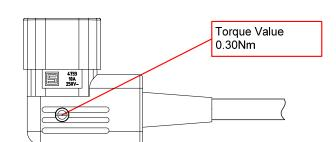
Max. Wire Size:


3x1.0mm² for 10A 3x16AWG for 15A

Min. Wire Size:

3x0.75mm² for 10A 3x18AWG for 15A

if cord has a length exeeding 2m, nominal crosssectional areas shall be 1.0mm²/16AWG





4733 & 4736						0115.0056	
Created date:	Created by:	Released date:	Released by:	Notification-Nr.	Index	Page	
29.06.2011 14:24:50	sha	25.04.2012	sha	23436	а	1 von 2	

MOUNTING DESCRIPTION



3. Assembly Instruction

Disconnect power before wiring.

Keep removed piece parts at a safe place to have them ready for reassembling.

- 1. Loosen cover screw and remove cover.
- 2. Loosen strain relief screws and remove strain relief.
- 3. Insert cord into PVC-guard.
- 4. Remove outer jacket on cord 45 mm. Make sure not to hurt insulation of single conductors.
- 5. Cut the single wires into length as shown.
- 6. Strip bare each copper conductor 7 mm. Do not strip more than 10 mm.
- 7. Loosen terminal screws but do not remove screws.
- 8. Connect green or green/yellow (ground) wire to center clamp marked with ground symbol.
- 9. Connect blue (white or light grey) wire to clamp marked "N" (neutral).
- 10. Connect brown (black / "hot") wire to clamp marked "L" (line).
- 11. Tighten all wire clamp screws with a torque of 0.5 Nm.
- 12. Insert shoulder of PVC-guard into cutout of base unit.
- 13. Assemble strain relief bar over cut-off end of outer jacket of the cord and tighten strain relief screws with a torque of 0.3 *Nm*.
- 14. Assemble cover unit and tighten cover screw with a torque of 0.3 Nm.

Warning: Failure to wire as instructed may cause personal injury or damage to device or equipment. To be installed or checked by an qualified person only. For factory assembly only.

4733 & 4736						0115.0056	
Created date:	Created by:	Released date:	Released by:	Notification-Nr.	Index	Page	
29.06.2011 14:24:50	sha	25.04.2012	sha	23436	а	2 von 2	