

9190A Ultra-Cool Field Metrology Well

Ultra-cool dry-block calibrator with best-in-class stability

Technical Data



The Fluke Calibration 9190A Ultra-Cool Field Metrology Well is the most accurate and stable, cold temperature dry-block on the market. It's ideal for applications that demand strict quality control and regulatory process compliance. These applications include on-location validation and calibration of RTDs, thermocouples, thermometers, and sensors used with process control equipment such as medical freezers, laboratory refrigerators, cold rooms, blood banks, sterilizers (autoclaves), and freeze dryers.

Great for cleanroom environments

Calibration baths are the most stable and uniform temperature sources available, but they aren't a good fit for cleanrooms. The size of a bath limits its portability; it uses fluids that produce fumes that can easily be spilled. The 9190A Ultra-Cool Field Metrology Well is a great alternative. Its wide temperature range brackets the coldest and highest temperature ranges required for pharmaceutical, biomedical and food processing applications. The 9190A is small and lightweight, making it easy to transport. There are no fluids so cleanrooms stay clean. And the 9190A cooling and heating times are faster than a calibration bath—that means calibration work gets done more quickly.

An accurate temperature source is critical for dependable process measurements

Unreliable process measurements can have a damaging impact on business, leading to poor product quality, recalls, fines, waste, and lost profits. Ultimately, measurements are only as good as the temperature sources used to calibrate the measurement equipment.

The 9190A Ultra-Cool Field Metrology Well incorporates the best technology and design expertise gained from decades of dry-block development experience. The 9190A conforms to EURAMET cg-13, guidelines for best measurement practices for temperature block calibrators. As a result, the 9190A specifications for accuracy, stability, axial (vertical) uniformity, radial (well-to-well) uniformity, loading, and hysteresis have been thoroughly and carefully defined and tested. With a 9190A Ultra-Cool Field Metrology Well, you can be confident you're using the most accurate and stable ultra-cool dry-block calibrator available. And that will have a positive impact on your business.

Calibration equipment accuracy and stability

Lower calibration uncertainty

Improved process control

Increased measurement reliability

Business results



Calibration



Features at a glance

Wide temperature range

From -95 °C to 140 °C

Excellent accuracy

Accuracy using built-in reference thermometer readout: ± 0.05 °C full range

Display accuracy: ± 0.2 °C full range

Best-in-class stability

 \pm 0.015 °C full range

Fast cooling time

23 °C to -90 °C: 80 minutes 23 °C to -95 °C: 90 minutes 140 °C to 23 °C: 60 minutes

Portability

Weighs only 16 kg (35 lb)
Built-in front and back handles
for easy two-handed carry

Best measurement practices

Conforms to EURAMET cg-13 guidance on measurement practices for temperature block calibrators

Ergonomics

- Two-handed carry; built-in handles on front and back
- All controls and inputs on the front panel

Stability indicator

 Shows whether block temperature is stable and within limits defined by the user

PC interface

 USB and RS-232 support remote operation from a computer

Dual heater zone

- Active heater zone control compensates for differential temperatures between zones
- Minimizes axial temperature gradients

Ramp-and-soak set-points

- Define up to eight set-point temperatures; automatically ramp to and "soak" at each set-point
- Specify soak time, number of cycles, and direction

Fast time to temperature and small footprint

 Compact, efficient free piston Stirling cooler technology (FPSC)

Optional process features

Reference sensor control

- Set-point temperature control gets passed from the internal sensor to external reference PRT
- 9190A controls the well temperature based on its measurement and position inside the well
- Helps minimize the effects of the axial gradient when reference PRT is aligned with short sensors

4-20 mA connectors

- Power a 4-20 mA transmitter from the drywell
- Supplies 24 V dc loop power

4-wire PRT/RTD input

- Reads a 4-wire, 3-wire, or 2-wire PRT/RTD
- Accuracy ± 0.02 °C
- 4-20 mA circuit fuses

Thermocouple input

- Accepts common thermocouples with mini-jack termination
- Types: J, K, T, E, R, S, M, L, U, N, C

Reference thermometer input

- Smart connector input accepts
 A terminated reference PRTs
- Accuracy ± 0.01 °C at -95 °C



Specifications

| Base unit specifications | |
|--|---|
| Temperature range at 23 °C | −95 °C to 140 °C (−139 °F to 284 °F) |
| Display accuracy | ± 0.2 °C full range |
| Accuracy with external reference [3] | ± 0.05 °C full range |
| Stability | ± 0.015 °C full range |
| Axial uniformity at 40 mm (1.6 in) | ± 0.05 °C full range |
| Radial gradient | ± 0.01 °C full range |
| Loading effect | (with a 6.35 mm reference probe and three 6.35 mm probes) |
| | ± 0.006 °C full range |
| | (versus display with one 6.35 mm probe) |
| | ± 0.25 °C at -95 °C |
| | ± 0.10 °C at 140 °C |
| Operating conditions | 0 °C to 35 °C, 0 % to 90 % |
| | RH (non-condensing) < 2000 m altitude |
| Environmental conditions for all specifications except temperature range | 13 °C to 33 °C |
| Immersion (well) depth | 160 mm (6.3 in) |
| Well diameter | 30 mm (1.18 in) |
| Heating time [1] | -95 °C to 140 °C: 40 min |
| Cooling time [1] | 23 °C to -90 °C: 80 min |
| | 23 °C to -95 °C: 90 min |
| | 140 °C to 23 °C: 60 min |
| Stabilization time [2] | 15 min |
| Resolution | 0.01 |
| Display | LCD, °C or °F user selectable |
| Size (H x W x D) | 480 mm x 205 mm x 380 mm (18.8 in x 8.0 in x 14.9 in) |
| Weight | 16 kg (35 lb) |
| Power requirements | 100 V to 115 V (± 10 %) 50/60 Hz, 575 W |
| - | 200 V to 230 V (± 10 %) 50/60 Hz, 575 W |
| System fuse ratings | 115 V: 6.3 A T 250 V |
| | 230 V: 3.15 A T 250 V |
| 4-20 mA Fuse (-P model only) | 50 mA F 250 V |
| Computer interface | RS-232, USB Serial, and 9930 Interface-It temperature calibration software included |
| Safety | IEC 61010-1, Installation Category II, Pollution degree 2 |
| Electromagnetic environment | IEC 61326-1: Basic |
| Refrigerants | R32 (Difluoromethane) |
| | < 20 g, ASHRAE safety group A2L |
| | R704 (Helium) |
| | < 20 g, ASHRAE safety group A1 |




Calibration

| -P Specifications | |
|---|--|
| Built-in reference thermometer readout | ± 0.010 °C at -95 °C |
| accuracy (4-wire reference probe) [3] | ± 0.013 °C at -25 °C |
| | ± 0.015 °C at 0 °C |
| | ± 0.020 °C at 50 °C |
| | ± 0.025 °C at 140 °C |
| Reference resistance range | 0 Ω to 400 Ω |
| Reference resistance accuracy [4] | 0 Ω to 42 Ω: ± 0.0025 Ω |
| • | 42 Ω to 400 Ω: \pm 60 ppm of reading |
| Reference characterizations | ITS-90, CVD, IEC-751, resistance |
| Reference measurement capability | 4 wire |
| Reference probe connection | 6-pin din with INFO-CON technology |
| Built-in RTD thermometer readout accuracy | NI-120: ± 0.015 °C at 0 °C |
| | PT-100 (385): ± 0.02 °C at 0 °C |
| | PT-100 (3926): ± 0.02 °C at 0 °C |
| | PT-100 (JIS): ± 0.02 °C at 0 °C |
| RTD resistance range | 0 Ω to 400 Ω |
| Resistance accuracy [4] | 0 Ω to 25 Ω: ± 0.002 Ω |
| | 25 Ω to 400 Ω: \pm 80 ppm of reading |
| RTD characterizations | PT-100 (385),(JIS),(3926), NI-120, resistance |
| RTD measurement capability | 2-wire, 3-wire, and 4-wire RTD with jumpers only |
| RTD connection | 4-terminal input |
| Built-in TC thermometer readout accuracy [5] | Type J: ± 0.70 °C at 140 °C |
| | Type K: ± 0.75 °C at 140 °C |
| | Type T: ± 0.60 °C at 140 °C |
| | Type E: ± 0.60 °C at 140 °C |
| | Type R: ± 1.60 °C at 140 °C |
| | Type S: ± 1.60 °C at 140 °C |
| | Type M: ± 0.65 °C at 140 °C |
| | Type L: ± 0.65 °C at 140 °C |
| | Type U: ± 0.70 °C at 140 °C |
| | Type N: ± 0.75 °C at 140 °C |
| | Type C: ± 1.00 °C at 140 °C |
| TC millivolt range | -10 mV to 75 mV |
| Voltage accuracy | 0.025 % of reading +0.01 mV |
| Internal cold junction compensation accuracy | ± 0.35 °C (ambient of 13 °C to 33 °C) |
| TC connection | Miniature connectors (ASTM E1684) |
| Built-in mA readout accuracy | 0.02 % of reading + 0.002 mA |
| mA range | Cal 4-22 mA, Spec 4-24 mA |
| mA connection | 2 terminal input |
| Loop power function | 24 V dc loop power |
| Built-in electronics temperature coefficient (0 °C to 13 °C, 33 °C to 50 °C) | ± 0.005 % of range per °C |

- [1] For ambient temperature of 23 °C.
 [2] Time from when the SETPOINT is reached to when the unit is with in stability specification.
- The temperature range may be limited by the reference probe connected to the readout.

 The built-in reference accuracy does not include the sensor probe accuracy. It does not include the probe uncertainty or probe characterization errors.
- Measurement accuracy specifications apply within the operating range and assume 4 wires for PRTs. With 3-wire RTDs add 0.05 Ω to the measurement accuracy plus the maximum possible difference between the resistances of the lead wires.
- [5] The thermocouple input readout is sensitive to EM fields in the frequency range of 500 MHz to 700 MHz.






FLUKE ®

Ordering Information

| 9190A Ultra-Cool Field Metrology Well | | |
|---------------------------------------|---|--|
| Model | Description | |
| 9190A-X | Ultra-Cool Field Metrology Well, -95 °C to 140 °C, with 9190-INSX | |
| 9190A-X-P | Ultra-Cool Field Metrology Well, -95 °C to 140 °C, with 9190-INSX, with Process Electronics | |

'X' in the above model numbers to be replaced with A, B, C, D, E, and F as appropriate for the desired insert. See the inserts illustration and listing below.

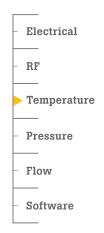
| Recommended accessories | |
|-------------------------|---|
| Model | Description |
| 9190-INSA | Insert "A" 9190, imperial miscellaneous holes |
| 9190-INSB | Insert "B" 9190, imperial comparison holes |
| 9190-INSC | Insert "C" 9190, 0.25 inch holes |
| 9190-INSD | Insert "D" 9190, metric comparison holes |
| 9190-INSE | Insert "E" 9190, metric miscellaneous holes with 0.25 inch hole |
| 9190-INSF | Insert "F" 9190, metric comparison miscellaneous holes with 0.25 inch hole |
| 9190-INSY | Insert "Y" 9190, custom insert Custom insert is based on a maximum of eight holes. Please contact your local sales representative if you have special requirements. |
| 9190-INSZ | Insert "Z" 9190, blank |



9190A-DW-156 - Ultra-Cool Field Metrology Well, -95 °C to 140 °C, with 9190-INSX and no inserts. 9190A-DW-P-156 - Ultra-Cool Field Metrology Well, -95 °C to 140 °C, with 9190-INSX, Process Electronics and no inserts.

Fluke Calibration.

Precision, performance, confidence.™



Fluke Calibration

PO Box 9090, Everett, WA 98206 U.S.A.

Fluke Europe B.V. PO Box 1186, 5602 BD

Eindhoven, The Netherlands

For more information call:

In the U.S.A. (877) 355-3225 or Fax (425) 446-5116 In Europe/M-East/Africa +31 (0) 40 2675 200 or Fax +31 (0) 40 2675 222 In Canada (800)-36-FLUKE or Fax (905) 890-6866 From other countries +1 (425) 446-5500 or

Fax +1 (425) 446-5116

Web access: http://www.flukecal.com

©2013 Fluke Calibration. Specifications subject to change without notice. Printed in U.S.A. 1/2013 4264972A D-EN-N Pub-ID 12027-eng

Modification of this document is not permitted without written permission from Fluke Calibration.