

PRODUCT DATASHEET Minnie series

last update 25/6/2014



Product number C12095_MINNIE-M

Family Minnie Type Reflector LED MT-G Color Metal Diameter 32.4 mm Heiaht 14.75 mm Style Round Optic Material PC Holder Material Glue Fastening

Status On production

C11862_MINNIE-W Product number

Family Minnie Type Reflector **LED** MT-G Color Metal Diameter 32.4 mm 14.75 mm Height Round Style Optic Material PC Holder Material Fastening Glue

On production Status

Product number C12097_MINNIE-WWW

Family Minnie Type Reflector **LED** MT-G Color Metal Diameter 32.4 mm Height 14.75 mm Style Round Optic Material PC Holder Material Fastening Glue

Status On production

FWHM 26 degrees Efficiency 92 %

cd/lm (simulated) 0.000 Gerber File Available

Version without holder, correct mounting height from

the PCB 1,0 mm

FWHM 36 degrees Efficiency 92 %

cd/lm (simulated) 0.000 Available

Version without holder, correct mounting height from

the PCB 1,0 mm

Gerber File

FWHM 74 degrees 90 % Efficiency

(simulated) 0.000 cd/lm

Gerber File Available

Version without holder, correct mounting height from

the PCB 1,0 mm

NOTE: The typical divergence will be changed by different color, chip size and chip position tolerance. The typical total divergence is the full angle measured where the luminous intensity is half of the peak value.



PRODUCT DATASHEET Minnie series

last update 25/6/2014

GENERAL INFORMATION

- Product series especially designed & optimized for MT-G series of LEDs.
- Special care taken to make light distribution as uniform as possible.
- Reflector is made of aluminium coated PC (120 degrees of Celcius / 248 degrees of Fahrenheit) with protective lacquer (short term 100 degrees of Celcius / 212 degrees of Fahrenheit).
- Fastening to PCB with appropriate adhesive. By clicking link below you can find Ledil recommended glue options.

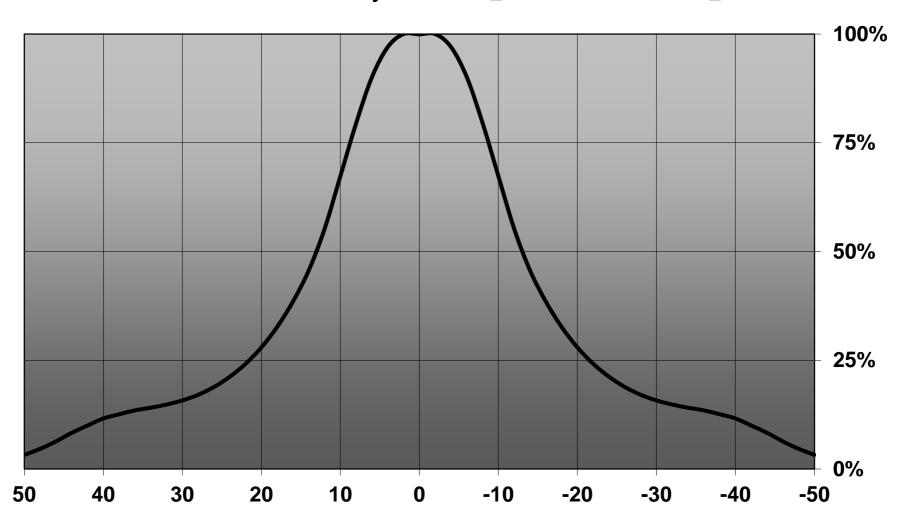
http://www.ledil.com/datasheets/DataSheet_GLUES.pdf

NOTE 1: We advise customer to ensure the suitability and sufficiency of the bond in the end product. For example, mechanical stress, vibration and holes on the surface of the circuit boar weaken the strength of the glue.

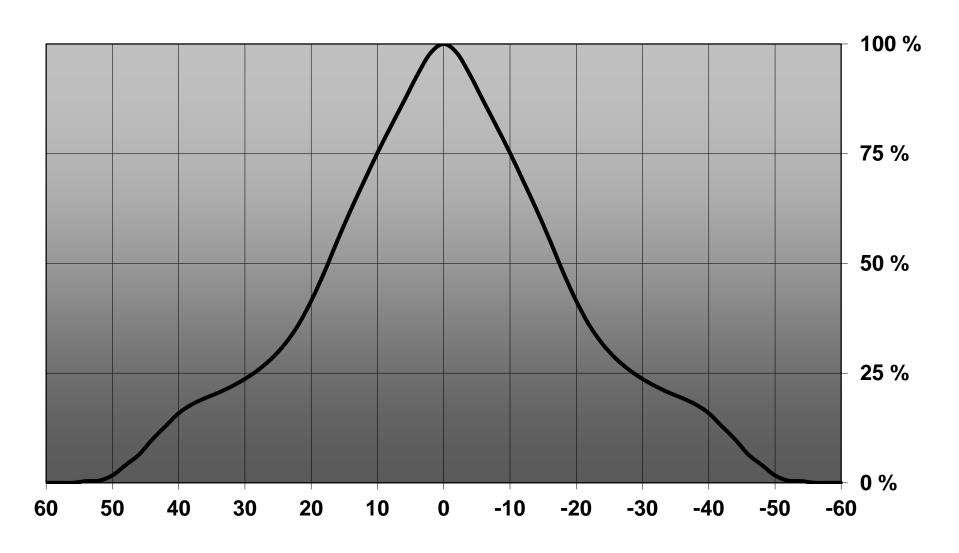
NOTE 2: All surfaces where glue is applied must be clean, dry and free from grease and dirt. If cleaning of PCB surfaces is needed, please follow strictly the cleaning instructions of your LED manufacturer -this is important as cleaning shall under no circumstances damage LEDs or other electronics components on the PCB.

Further note that optical components shall not be cleaned with any chemicals - only micro fiber cloth may be used to remove fingerprints or other traces from handling.

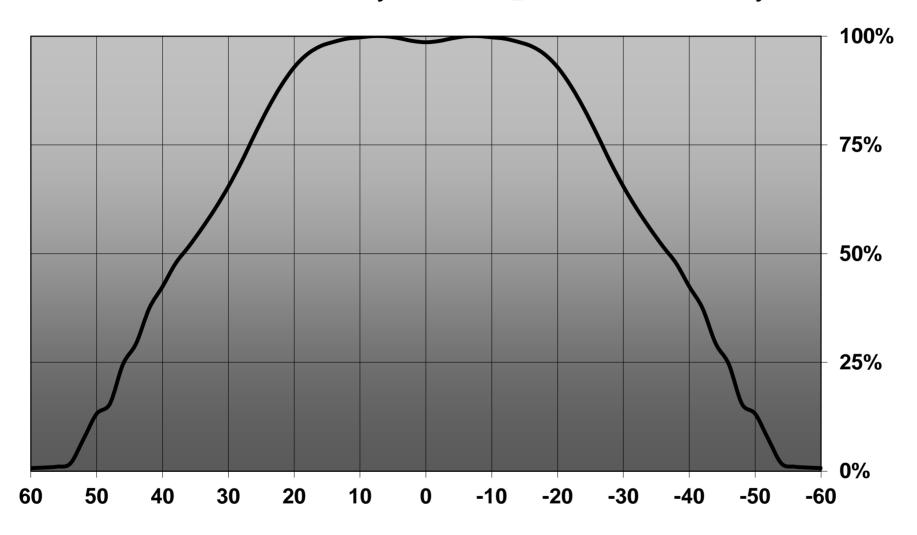
Relative intensity of C12095_MINNIE-M / CA12239_MINNIE-M

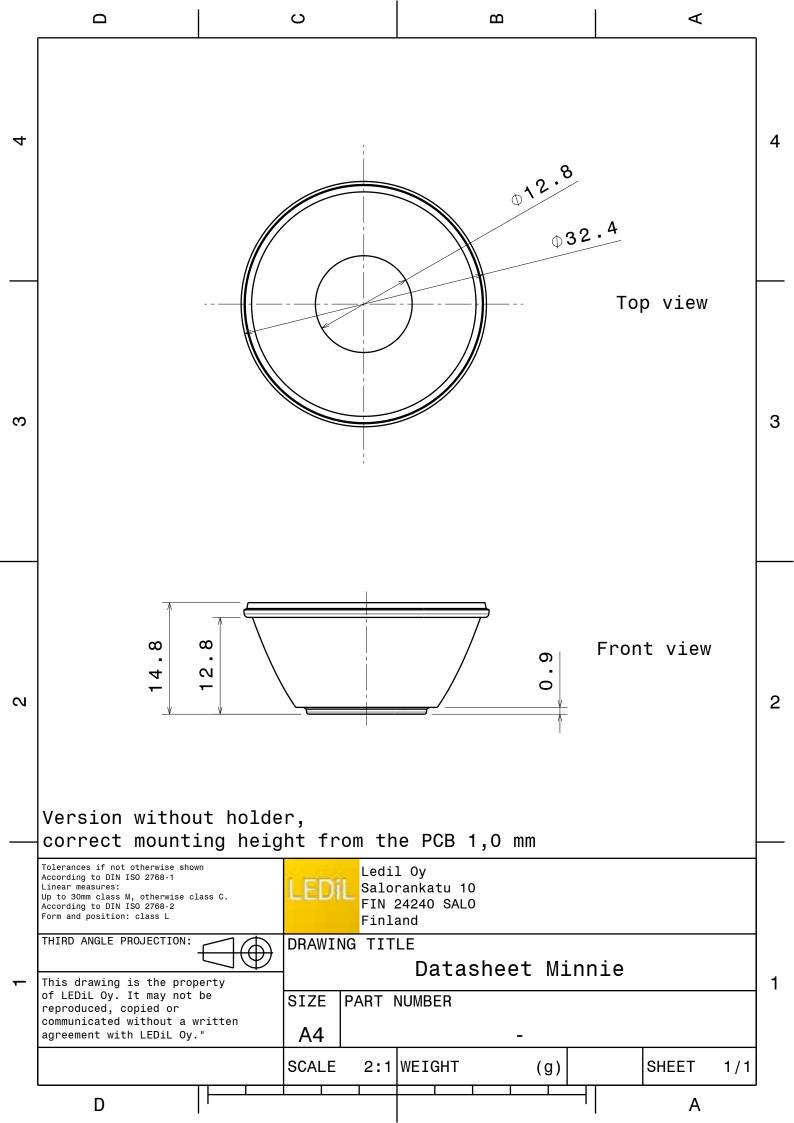


Relative intensity of Minnie-W-MTG

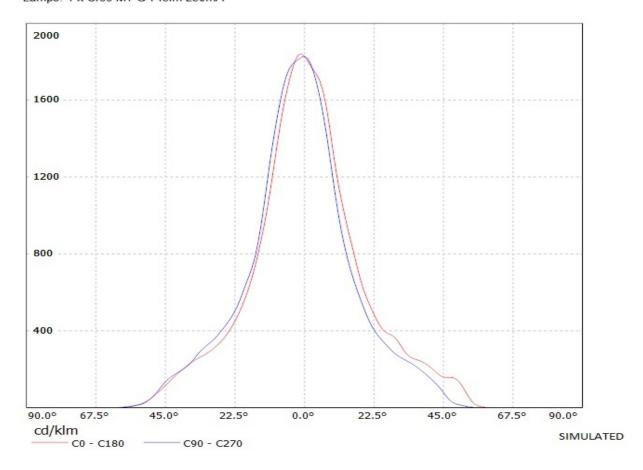


Relative intensity of CA12240_Minnie-WWW-MTG-assy

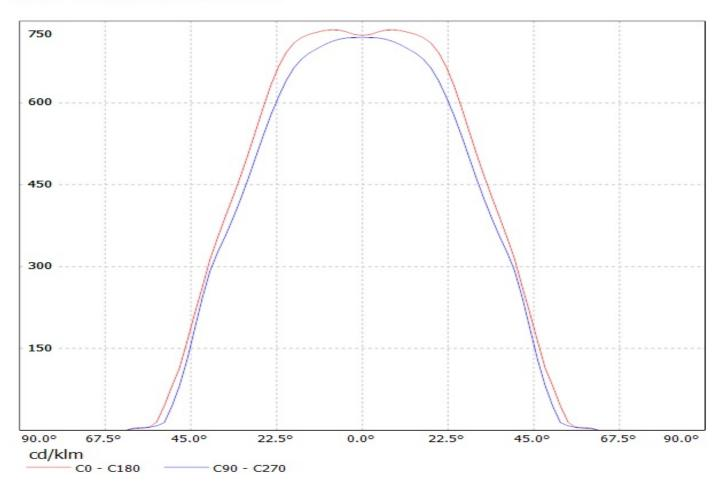




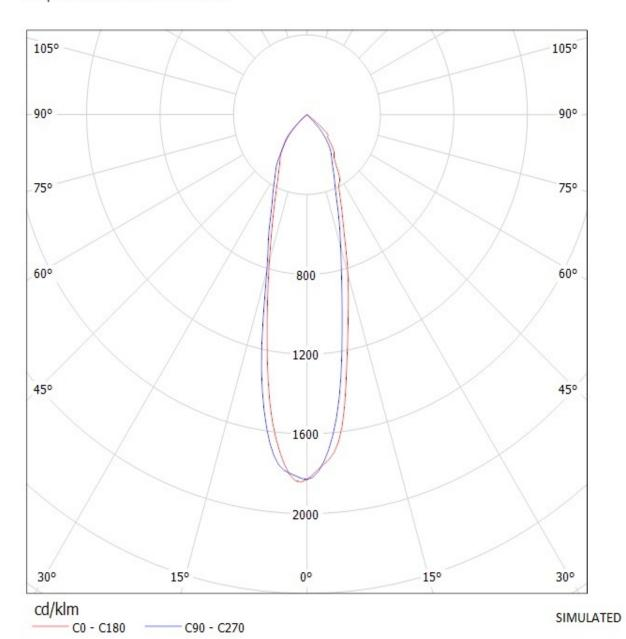
Luminaire: Ledil Oy CA12239_Minnie-M-MTG Lamps: 1 x Cree MT-G 745Im 250mA



Luminaire: Ledil Oy C12097_Minnie-WWW-MTG C12097_Minnie-WWW-MTG Lamps: 1 x Cree MT-G 36V 745lm 250m



Luminaire: Ledil Oy CA12239_Minnie-M-MTG Lamps: 1 x Cree MT-G 745Im 250mA



Luminaire: Ledil Oy C12097_Minnie-WWW-MTG C12097_Minnie-WWW-MTG Lamps: 1 x Cree MT-G 36V 745Im 250m

