
M II - Type Decorative Light - High Voltage

B20 3/5/10/25W Equivalent Ø20mm



Safety & Environment Specifications

M II - Type - B20 bulbs are manufactured to conform to the following safety approbation.





Base Type : E10 / E14 / BA15

Input Voltage : H23 230V LED Source : Ceramic Cover : Nichia Transparent Cover : Epistar Total Power Consumption : Ceramic Cover : 5W Equivalent : 0.9W±10% Transparent Cover : 3W Equivalent : 0.3W±10% 5W Equivalent : 0.6W±10% 10W Equivalent : 1.4W±10% 25W Equivalent : 1.6W±10%

Specification

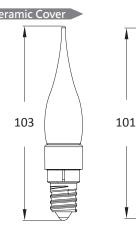
Polar Diagram	No.	Part Number	LED No.	LED Source	Input Voltage	Total Pow. +/-10%	Power Factor H23
Ceramic Cover							
-105-120 120 105 -90 -75 -60 -45 -30-15 0 15 30	1	BLMB20XXW-NVW402H23		Nichia 757	230V	0.9	0.6
	2	BLMB20XXCR-NVW402H23	4				
	3	BLMB20XXCG-NVW402H23					
	4	BLMB20XXCB-NVW402H23					
	5	BLMB20XXCA-NVW402H23					
			Transpa	arent Cover			
-105-120 120 105 -90 -75 -60 -45 -30-15 0 15 30	1	BLMB20XXBB-RVW03H23	_	EPISTAR COG	230V	0.3	0.6
	2	BLMB20XXCC-RVW03H23					
	3	BLMB20XXR-RVW03H23	- 1				
	4	BLMB20XXG-RVW03H23	1				
	5 1	BLMB20XXB-RVW03H23					
	6	BLMB20XXA-RVW03H23	-				
-105-120 120 105 -90 -75 -60 -45 -30-15 0 15 30	7	BLMB20XXBB-RVW06H23		EPISTAR COG	230V	0.6	0.6
	8	BLMB20XXCC-RVW06H23					
	9	BLMB20XXR-RVW06H23	- 1				
	10	BLMB20XXG-RVW06H23					
	11	BLMB20XXB-RVW06H23					
	12	BLMB20XXA-RVW06H23	_				
-105-120 120 105 -90 -75 -60 -45 -30-15 0 15 30	13	BLMB20XXBB-RVW1H23		EPISTAR COG	230V	1.4	0.6
	14	BLMB20XXCC-RVW1H23	-				
	15	BLMB20XXR-RVW1H23	- 1				
	16	BLMB20XXG-RVW1H23	- 1				
	17	BLMB20XXB-RVW1H23	-				
	18	BLMB20XXA-RVW1H23					
-105-120 120 105 -90 -75 -60 -45 -30-15 0 15 30 45	19	BLMB20XXBB-RVW21H23		EPISTAR COG	230V	1.6	0.6
	20	BLMB20XXCC-RVW21H23	_				
	21	BLMB20XXR-RVW21H23	- 2				
	22	BLMB20XXG-RVW21H23					
	23	BLMB20XXB-RVW21H23					
	24	BLMB20XXA-RVW21H23	_				
	e : H23 2 Cover : E					; A : Transparent Ambe	er Cover
tificate Approval :	CEI	EMC ErP 🗟 🔤					

Product Packing B20

Lamp body material



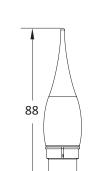
The LED Lamp is not compatible with all luminaires for halogen lamps. Before installation, please read following

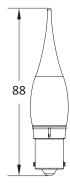


Base BA15D

Base BA15S Net Weight (g) 14

101





Luminaire Notice

-Not for integral primary optics.

guidelines:

-No sealed fixtures.

No sealed fixtures



This product was certified by IP65 and can be used outdoors

Base E14 Net Weight (g) 14

Transparent Cover

88

Base E10

Net Weight (g) 14

Net Weight (g) 14

90

Base E14 Net Weight (g) 14

Base BA15D Net Weight (g) 14

Base BA15S Net Weight (g) 14

Dimension (mm) - Ø: 20 Net Weight (g) Ceramic Cover >

Safety Label & Warning

- Do not cover lamp with paper, fabric, or any flammable material to avoid burning.
- Working Environmental Temperature: -20 \sim +40°
- Do not insert metal objects into the gap of lamp base.
- The appropriate combination of lamp and lamp base should be carefully selected for different voltage and wattage.
- Do not use in high-humidity environment or near water to avoid damage. (Except B.L.T.C. Outdoor IP65 version)
- Not suitable for use in automatic light sensor system, emergency lighting fixture and mercury fixture to avoid damage and burning.
- Do not use near flammable objects such as gasoline, spray, chemicals, paints, oil…etc.
- Do not use in place that is likely to be impacted by force or vibration.
- Do not use in acidic environment.
- Please turn the light off when installing or cleaning to avoid electrical shock.
- Please handle with care to avoid damage and collision.
- Do not touch any powered-on lamps or lamps that have just been turned off to avoid burning.
- Please ensure the lamp is tightly installed into the socket to avoid dropping.
- Please select the appropriate fixture based on lamp size and weight.

General Guideline

• Slight difference of color temperature and brightness is likely to occur for the same part number due to the difference of LED chips.

- Brightness, color temperature, and light distribution may vary with different types of bulbs.
- To avoid heat build-up and the shortening of product lifetime, sealed fixture is not recommended.
- Keep the lamp away from radio, video and television for a distance of 1 meter to avoid noise caused by interference.
- Do not install lamp in heal insulated fixture.
- Do not disassemble or reconstruct the lamp.
- Do not stare directly at the lamp to avoid eye injury.
- The light distribution may vary with different type of fixtures.
- Do not wash the lamp with water.
- Do not use the lamp outdoor if it is not marked as IP65.
- To avoid damage and poor insulation, do not use the lamp near water or in frosted environment if it is not marked as IP65.

• For lamps with a weight significantly higher than that of the lamps for which they are a replacement, attention should be drawn to the fact that the increased weight may reduce the mechanical stability of certain luminaires and lampholders and may impair contact making and lamp retention.