

Main

Commercial Status	Commercialised
Range of product	Phaseo
Product or component type	Power supply
Power supply type	Regulated switch mode
Input voltage	200500 V AC phase to phase, terminal(s): L1-L2 100120 V AC single phase, terminal(s): N-L1
Output voltage	24 V DC
Rated power in W	240 W
PFC filter	With PFC filter conforming to IEC 61000-3-2
Power supply output current	10 A
Output protection type	Thermal, protection technology: automatic reset Against undervoltage, protection technology: tripping if U < 21.6 V Against short-circuits, protection technology: manual or automatic reset Against overvoltage, protection technology: 3032 V, manual reset Against overload, protection technology: manual or automatic reset

Complementary

Complementary			
Input voltage limits	170550 V 85132 V		
Network frequency	4763 Hz		
Inrush current	<= 30 A for 2 ms		
Cos phi	0.69 at 120 V 0.68 at 240 V		
Efficiency	> 87 %		
Output voltage limits	2428.8 V adjustable		
Power dissipation in W	31 W		
Line and load regulation	13 %		
Holding time	>= 40 ms at 240 V >= 20 ms at 100 V >= 120 ms at 400 V		
Permissible temporary current boost	1.5 x In for 4 s		
Connections - terminals	Screw type terminals for output ground connection, connection capacity: 1 x 0.51 x 4 mm²AWG gauge2212 Screw type terminals for output connection, connection capacity: 4 x 0.54 x 4 mm²AWG gauge2212 Screw type terminals for input ground connection, connection capacity: 1 x 0.51 x 4 mm²AWG gauge2212 Screw type terminals for input connection, connection capacity: 3 x 0.53 x 4 mm²AWG gauge2212 Removable screw terminal block for diagnostic relay, connection capacity: 2 x 2.5 mm²		
Marking	CE		
Mounting support	35 x 15 mm symmetrical DIN rail 35 x 7.5 mm symmetrical DIN rail		
Operating position	Vertical		
Output coupling	Parallel Series		

Name of test	Harmonic current emission conforming to EN/IEC 61000-3-2 Surge conforming to EN/IEC 61000-4-5 Rapid transient conforming to IEC 61000-4-4 Radiated emissions conforming to EN 55022 Class B Radiated electromagnetic field conforming to EN/IEC 61000-4-3 Primary outage conforming to IEC 61000-4-11 Magnetic field conforming to EN 61000-4-8 Induced electromagnetic field conforming to EN/IEC 61000-4-6 Electrostatic discharges conforming to EN/IEC 61000-4-2 Conducted emissions on the power line conforming to EN 55022 Class B		
Status LED	1 LED green, red and orange for output current 1 LED green and red for output voltage		
Depth	155 mm		
Height	143 mm		
Width	165 mm		
Product weight	1 kg		
Product certifications	CCSAus C-Tick UL		
Environmental characteristic	Safety conforming to SELV Safety conforming to EN/IEC 61204-3 Safety conforming to EN/IEC 60950-1 EMC conforming to EN/IEC 61204-3 EMC conforming to EN/IEC 61000-6-4 EMC conforming to EN/IEC 61000-6-2 EMC conforming to EN 61000-6-3 EMC conforming to EN 61000-6-1		
	Safety conforming to EN/IEC 61204-3 Safety conforming to EN/IEC 60950-1 EMC conforming to EN/IEC 61204-3 EMC conforming to EN/IEC 61000-6-4 EMC conforming to EN/IEC 61000-6-2 EMC conforming to EN 61000-6-3		
IP degree of protection	Safety conforming to EN/IEC 61204-3 Safety conforming to EN/IEC 60950-1 EMC conforming to EN/IEC 61204-3 EMC conforming to EN/IEC 61000-6-4 EMC conforming to EN/IEC 61000-6-2 EMC conforming to EN 61000-6-3 EMC conforming to EN 61000-6-1		
IP degree of protection Ambient air temperature for storage	Safety conforming to EN/IEC 61204-3 Safety conforming to EN/IEC 60950-1 EMC conforming to EN/IEC 61204-3 EMC conforming to EN/IEC 61000-6-4 EMC conforming to EN/IEC 61000-6-2 EMC conforming to EN 61000-6-3 EMC conforming to EN 61000-6-1 IP20 conforming to EN/IEC 60529		
IP degree of protection Ambient air temperature for storage Relative humidity Class of protection against electric shock	Safety conforming to EN/IEC 61204-3 Safety conforming to EN/IEC 60950-1 EMC conforming to EN/IEC 61204-3 EMC conforming to EN/IEC 61000-6-4 EMC conforming to EN/IEC 61000-6-2 EMC conforming to EN 61000-6-3 EMC conforming to EN 61000-6-1 IP20 conforming to EN/IEC 60529 -4070 °C 095 % in storage		

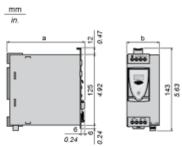


Product data sheet Dimensions Drawings

ABL8RPS24100

Regulated Switch Mode Power Supplies

Dimensions

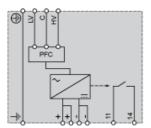


ABL 8	a in mm	a in in.	b in mm	b in in.
RPS24030	120	4.72	44	1.73
RPS24050	120	4.72	56	2.20
RPS24100	140	5.51	85	3.34
RPM24200	140	5.51	145	5.70
WPS24200	155	6.10	95	3.74
WPS24400	155	6.10	165	6.49

ABL8RPS24100

Regulated Switch Mode Power Supply

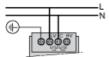
Internal Wiring Diagram



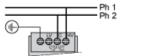
Regulated Switch Mode Power Supply

Line Supply Wiring Diagram

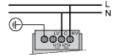
Single-phase (L-N) 100 to 120 V



Phase-to-phase (L1-L2) 200 to 500 V



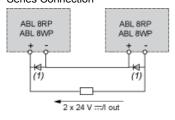
Single-phase (L-N) 200 to 500 V



Regulated Switch Mode Power Supplies

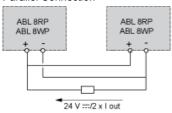
Series or Parallel Connection

Series Connection



(1) Two Shottky diodes Imin = power supply In and Vmin = 50 V

Parallel Connection



Family	Series	Parallel
ABL 8RPS/8RPM/8WPS	2 products max. (1)	2 products max.

Series or parallel connection is only recommended for products with identical references.



For better availability,	the power supplies can als	o be connected in paral	lel using the ABL8RED2	4400 Redundancy mod	ule.

ABL8RPS24100

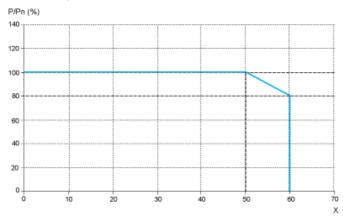
Regulated Switch Mode Power Supplies

Derating

The ambient temperature is a determining factor that limits the power an electronic power supply can deliver continuously. If the temperature around the electronic components is too high, their life will be significantly reduced.

The nominal ambient temperature for the Universal range of Phaseo power supplies is 50°C. Above this temperature, derating is necessary up to a maximum temperature of 60°C.

The graph below shows the power (in relation to the nominal power) that the power supply can deliver continuously, depending on the ambient temperature.



X Maximum operating temperature (°C)

ABL 8RPM, ABL 8RPS, ABL 8WPS mounted vertically

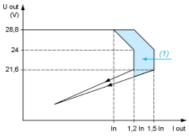
Derating should be considered in extreme operating conditions:

- Intensive operation (output current permanently close to the nominal current, combined with a high ambient temperature)
- Output voltage set above 24 Vdc (to compensate for line voltage drops, for example)
- Parallel connection to increase the total power

Regulated Switch Mode Power Supply

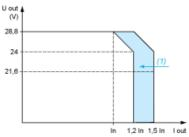
Load Limit

Manual Reset Protection Mode



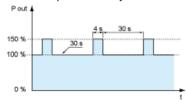
(1) Boost 4s

Automatic Reset Protection Mode



(1) Boost 4s

"Boost" Repeat Accuracy



This type of operation is described in detail in the user manual, which can be downloaded from the website.