Vishay Dale

High Current Through Hole Inductor, High Temperature Series



www.vishay.com

Manufactured under one or more of the following: US Patents; 6,198,375/6,204,744/6,449,829/6,460,244. Several foreign patents, and other patents pending.

STANDARD ELECTRICAL SPECIFICATIONS								
L ₀ INDUCTANCE ± 20 % AT 100 kHz, 0.25 V, 0 A (μH)	DCR TYP. 25 °C (mΩ)	DCR MAX. 25 °C (mΩ)	HEAT RATING CURRENT DC TYP. (A) ⁽³⁾	SATURATION CURRENT DC TYP. (A) ⁽⁴⁾	SRF TYP. (MHz)			
0.47	0.26	0.3	125	112	57.25			
1.0	0.43	0.50	90	65	29.30			
2.2	0.70	0.77	72	64	17.25			
3.3	1.40	1.50	57	62	15.8			
4.7	1.34	1.43	50	52	11.36			
6.8	1.84	1.97	44.5	44	9.35			
8.2	2.82	3.00	34.5	32	9.24			
10	3.20	3.64	33	30	7.76			
15	4.45	4.76	26	20	6.17			
22	6.39	6.83	21.0	23	5.61			
33	10.6	11.3	15.9	18	4.20			
47	13.2	14.6	14.0	16.2	2.99			
68	25.6	27.4	10.5	9.6	2.95			
100	30.7	32.2	8.8	6.0	2.04			
Natao								

Notes

All test data is referenced to 25 °C ambient

(2)

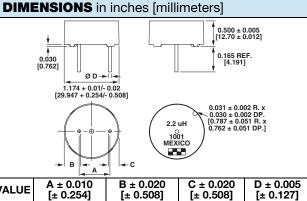
- (3)
- Operating temperature range -55 °C to +155 °C DC current (A) that will cause an approximate ΔT of 40 °C DC current (A) that will cause L₀ to drop approximately 20 % (4)
- The part temperature (ambient + temp. rise) should not exceed 155 °C under worst case operating conditions. Circuit design, component placement, PWB trace size and thickness, airflow (5) and other cooling provisions all affect the part temperature. Part temperature should be verified in the end application.

FEATURES

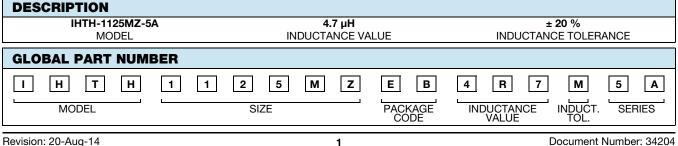
- Shielded construction
 Excellent DC/DC energy storage up to 1 MHz to 2 MHz
- Filter inductor applications up to SRF (see "Standard Electrical Specifications" table)
- · Handles high transient current spikes without saturation
- RoHS Ultra low buzz noise, due to composite construction
- High Temperature, up to 155 °C
 AEC-Q200 qualified
- Material categorization: definitions of compliance please see for www.vishay.com/doc?99912

APPLICATIONS

- Engine and transmission control units
- Diesel injection drivers
- DC/DC converters for entertainment/navigation systems
- Noise suppression for motors
 - Windshield wipers
 - Power seats
 - Power mirrors Heating and ventilation blowers
 - HID lighting
- LED drivers



VALUE	(± 0.254)	E ± 0.020 [± 0.508]	(± 0.020	D ± 0.005 [± 0.127]
0.47 µH	0.579 [14.707]	0.360 [9.144]	0.360 [9.144]	0.125 [3.175]
1.0 µH	0.574 [14.580]	0.407 [10.338]	0.303 [7.696]	0.100 [2.540]
2.2 µH	0.684 [17.373]	0.355 [9.017]	0.250 [6.350]	0.100 [2.540]
3.3 µH	0.660 [16.764]	0.346 [8.788]	0.260 [6.604]	0.079 [2.007]
4.7 μH	0.660 [16.764]	0.346 [8.788]	0.260 [6.604]	0.079 [2.007]
6.8 µH	0.723 [18.364]	0.315 [8.001]	0.228 [5.791]	0.079 [2.007]
8.2 µH	0.703 [17.856]	0.390 [9.906]	0.163 [4.140]	0.071 [1.803]
10 µH	0.703 [17.856]	0.390 [9.906]	0.163 [4.140]	0.071 [1.803]
15 µH	0.649 [16.485]	0.412 [10.465]	0.185 [4.699]	0.071 [1.803]
22 µH	0.696 [17.678]	0.379 [9.627]	0.175 [4.445]	0.063 [1.600]
33 µH	0.702 [17.831]	0.349 [8.865]	0.185 [4.699]	0.050 [1.270]
47 µH	0.702 [17.831]	0.349 [8.865]	0.185 [4.699]	0.050 [1.270]
68 µH	0.657 [16.688]	0.406 [10.312]	0.164 [4.166]	0.044 [1.118]
100 µH	0.657 [16.688]	0.406 [10.312]	0.164 [4.166]	0.044 [1.118]



Revision: 20-Aug-14

Document Number: 34204

THIS DOCUMENT IS SUBJECT TO CHANGE WITHOUT NOTICE. THE PRODUCTS DESCRIBED HEREIN AND THIS DOCUMENT ARE SUBJECT TO SPECIFIC DISCLAIMERS, SET FORTH AT www.vishav.com/doc?91000





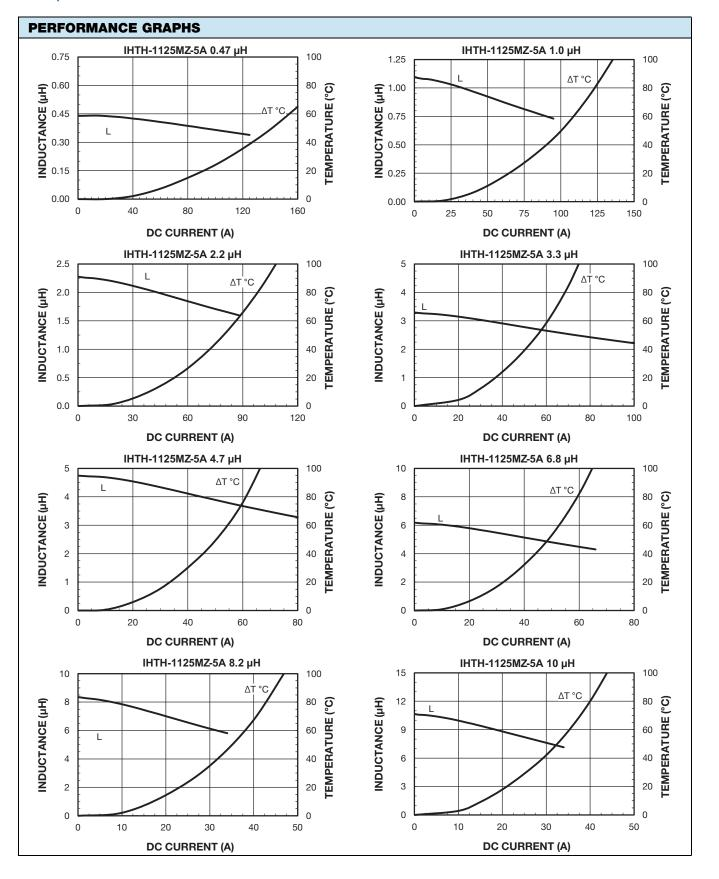
COMPLIANT HALOGEN

FREE GREEN

<u>(5-2008)</u>



Vishay Dale



Revision: 20-Aug-14

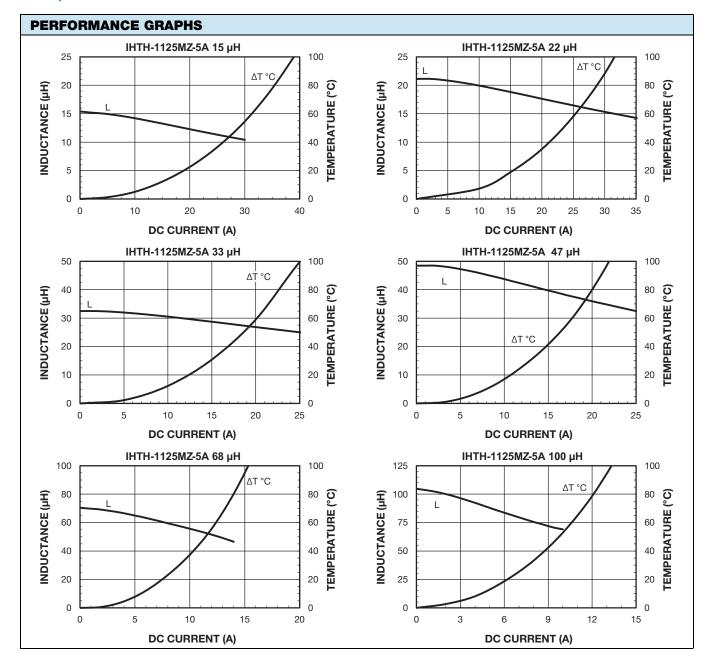
2 For technical questions, contact: <u>magnetics@vishay.com</u> Document Number: 34204

THIS DOCUMENT IS SUBJECT TO CHANGE WITHOUT NOTICE. THE PRODUCTS DESCRIBED HEREIN AND THIS DOCUMENT ARE SUBJECT TO SPECIFIC DISCLAIMERS, SET FORTH AT <u>www.vishay.com/doc?91000</u>



www.vishay.com

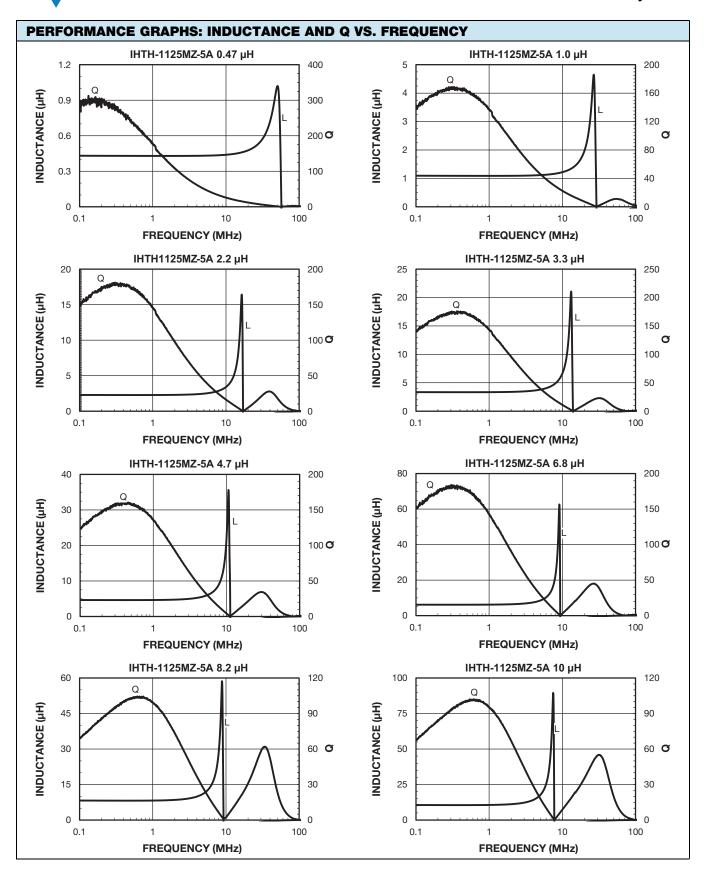
Vishay Dale



www.vishay.com

ΊSHAY

Vishay Dale



Revision: 20-Aug-14

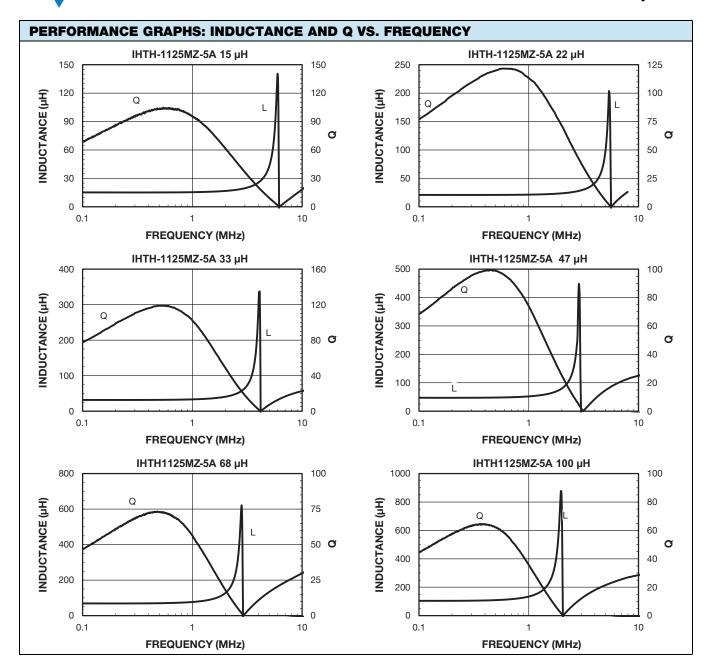
4 For technical questions, contact: <u>magnetics@vishay.com</u> Document Number: 34204

THIS DOCUMENT IS SUBJECT TO CHANGE WITHOUT NOTICE. THE PRODUCTS DESCRIBED HEREIN AND THIS DOCUMENT ARE SUBJECT TO SPECIFIC DISCLAIMERS, SET FORTH AT <u>www.vishay.com/doc?91000</u>

www.vishay.com

'ISHAY

Vishay Dale



5



Vishay

Disclaimer

ALL PRODUCT, PRODUCT SPECIFICATIONS AND DATA ARE SUBJECT TO CHANGE WITHOUT NOTICE TO IMPROVE RELIABILITY, FUNCTION OR DESIGN OR OTHERWISE.

Vishay Intertechnology, Inc., its affiliates, agents, and employees, and all persons acting on its or their behalf (collectively, "Vishay"), disclaim any and all liability for any errors, inaccuracies or incompleteness contained in any datasheet or in any other disclosure relating to any product.

Vishay makes no warranty, representation or guarantee regarding the suitability of the products for any particular purpose or the continuing production of any product. To the maximum extent permitted by applicable law, Vishay disclaims (i) any and all liability arising out of the application or use of any product, (ii) any and all liability, including without limitation special, consequential or incidental damages, and (iii) any and all implied warranties, including warranties of fitness for particular purpose, non-infringement and merchantability.

Statements regarding the suitability of products for certain types of applications are based on Vishay's knowledge of typical requirements that are often placed on Vishay products in generic applications. Such statements are not binding statements about the suitability of products for a particular application. It is the customer's responsibility to validate that a particular product with the properties described in the product specification is suitable for use in a particular application. Parameters provided in datasheets and/or specifications may vary in different applications and performance may vary over time. All operating parameters, including typical parameters, must be validated for each customer application by the customer's technical experts. Product specifications do not expand or otherwise modify Vishay's terms and conditions of purchase, including but not limited to the warranty expressed therein.

Except as expressly indicated in writing, Vishay products are not designed for use in medical, life-saving, or life-sustaining applications or for any other application in which the failure of the Vishay product could result in personal injury or death. Customers using or selling Vishay products not expressly indicated for use in such applications do so at their own risk. Please contact authorized Vishay personnel to obtain written terms and conditions regarding products designed for such applications.

No license, express or implied, by estoppel or otherwise, to any intellectual property rights is granted by this document or by any conduct of Vishay. Product names and markings noted herein may be trademarks of their respective owners.

Material Category Policy

Vishay Intertechnology, Inc. hereby certifies that all its products that are identified as RoHS-Compliant fulfill the definitions and restrictions defined under Directive 2011/65/EU of The European Parliament and of the Council of June 8, 2011 on the restriction of the use of certain hazardous substances in electrical and electronic equipment (EEE) - recast, unless otherwise specified as non-compliant.

Please note that some Vishay documentation may still make reference to RoHS Directive 2002/95/EC. We confirm that all the products identified as being compliant to Directive 2002/95/EC conform to Directive 2011/65/EU.

Vishay Intertechnology, Inc. hereby certifies that all its products that are identified as Halogen-Free follow Halogen-Free requirements as per JEDEC JS709A standards. Please note that some Vishay documentation may still make reference to the IEC 61249-2-21 definition. We confirm that all the products identified as being compliant to IEC 61249-2-21 conform to JEDEC JS709A standards.