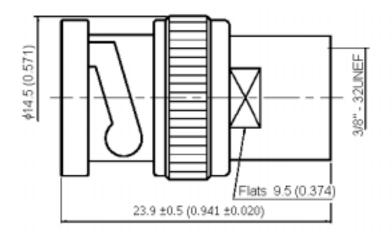
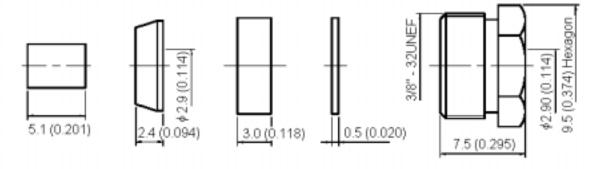


PART NO.

13-01-3 TGZ RG174U

REVISIONS								
ECN #	REV	DESCRIPTION	DRAWN	DATE	CHECKD	DATE	APPRVD	DATE
-	Α	RELEASED	Nirosha	05/9/07	Suresh	05/9/07	G. C	20/9/07



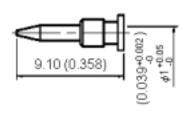


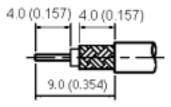
Specifications:

Bodies : Brass per JIS-C3604. Centre Contact : Brass per JIS-C3604.

Insulation : Teflon per ASTM D1457 and ASTM D1710.

Connector interface per MIL-STD-348A. Part to be clean and free of burrs.





Stripping Dimension

Dimensions: Millimetres (Inches)

This data sheet and its contents (the "Information") belong to the Premier Farnell Group (the "Group") or are licensed to it. No licence is granted for the use of it other than for information purposes in connection with the products to which it details. No licence of any intellectual property rights is granted. The Information is subject to change without notice and replaces all data sheets previously supplied. The Information supplied is believed to be accurate but the Group assumes no responsibility for its accuracy or completeness, any error in or omission from it or for any use made of it. Users of this data sheet should check for themselves the Information and the suitability of the products for their purpose and not make any assumptions based on information included or omitted. Liability for loss or damage resulting from any reliance on the Information or use of it (including liability resulting from negligence or where the Group was aware of the possibility of such loss or damage arising) is excluded. This will not operate to limit or restrict the Group's liability for death or personal injury resulting from its negligence. SPC MULTICOMP is the registered trademark of the Group. © Premier Farnell pic 2007

TOLERANCES:

UNLESS OTHERWISE SPECIFIED, **DIMENSIONS ARE** FOR REFERENCE PURPOSES ONLY.

DRAWN BY:	DATE:
Nirosha	05/09/07
CHECKED BY:	DATE:
Suresh	05/09/07
APPROVED BY:	DATE:
G.Cook	20/09/07

DRAWING TITLE:		13-01-3 TGZ RG174U						
SIZE A	DWG NO.	ſ	V10000568	ELECTRONIC FILE 1169719_DWG				RE'
SCALE: NTS		U.O.M.: mm (Inches)		SHEET:	1	OF	2	

REV



PART NO.

13-01-3 TGZ RG174U

REVISIONS								
ECN #	REV	DESCRIPTION	DRAWN	DATE	CHECKD	DATE	APPRVD	DATE
-	А	RELEASED	Nirosha	05/9/07	Suresh	05/9/07	G. C	20/9/07

Specification Table

Number	Description	Material	Finish	Part Number				
1	Shell	Zinc	Niekal 400" Minimum					
2	Body	Brass	Mickel 100μ" Minimum					
3	Insulation	Teflon	None					
4	Gasket	Rubber	None					
5	Washer	Brass	Nickel 100μ" Minimum	13-01-3 TGZ RG174U				
6	Insulation	Teflon	None					
7	Spring Washer	SK-5						
8	Washer	Dunna	Nickel 100μ" Minimum					
9	Braid Clamp	Brass						
10	Gasket	Rubber	None					
11	Washer		Niekal 400" Minimum					
12	Nut	Brass	Nickel 100μ" Minimum					
13	Centre Contact		Gold					

http://www.farnell.com

http://www.newark.com

http://www.cpc.co.uk

REV

This data sheet and its contents (the "Information") belong to the Premier Farnell Group (the "Group") or are licensed to it. No licence is granted for the use of it other than for information purposes in connection with the products to which it relates. No licence of any intellectual property rights is granted. The Information is subject to change without notice and replaces all data sheets previously supplied. The Information supplied is believed to be accurate but the Group assumes no responsibility for its accuracy or completeness, any error in or omission from it or for any use made of it. Users of this data sheet should check for themselves the Information and the suitability of the proddata sneet should check for themseives the information and in the Sulfability of the products for their purpose and not make any assumptions based on information included or omitted. Liability for loss or damage resulting from any reliance on the Information or use of it (including liability resulting from negligence or where the Group was aware of the possibility of such loss or damage arising) is excluded. This will not operate to limit or restrict the Group's liability for death or personal injury resulting from its negligence. SPC MULTICOMP is the registered trademark of the Group. © Premier Farnell plc 2007.

TOLERANCES: UNLESS OTHERWISE SPECIFIED, **DIMENSIONS ARE** FOR REFERENCE PURPOSES ONLY.

DRAWN BY:	DATE:			
Nirosha	05/09/07			
CHECKED BY:	DATE:			
Suresh	05/09/07			
APPROVED BY:	DATE:			
G.Cook	20/09/07			

DRAWING TITLE:		13-01-3 TGZ RG174U					
size A	DWG NO.	M10000568	ELECTRONIC FILE 1169719_DWG			RE'	
SCALE: NTS		U.O.M.: mm (Inches)		SHEET:	2	OF	2