

### Connection Validation™ Soldering Station



The intermetallic compound thickness is critical in the formation of a solder joint. Connection Validation (CV) evaluates the quality of the solder joint by calculating the intermetallic compound formation and provides closed loop feedback to the operator.

CV provides feedback to the operator via the LED light ring integrated in the hand-piece. It takes the risk associated with the variables involved in the soldering activity and removes the success and failure determination of a good solder joint out of the hands of the operator.


CV complements the skill of the operator to judge the quality of a solder joint by introducing an objective method of evaluating solder joint quality. This systemic and objective approach provides repeatability and a measureable standard to the soldering process.

#### Features and Benefits

- SmartHeat Power on Demand Technology
- Patented Connection Validation IMC Formation Technology
- 2.8" color touchscreen with bold graphics
- Communications Port for process traceability data and firmware graphics
- Integrated Net Power Meter and power graph
  - With optional precise tip temperature display
- Patented Chip-in-Cartridge technology
  - ° Closed loop bi-directional communication
  - Stores and records cartridge attributes
  - Provides traceability information
  - Protects power supply from non-conforming cartridges
  - Backwards compatible with MX series power supplies
- Password protection



LED equipped hand piece signals to operator when a good solder joint is formed.



Tip temperature displayed on large color screen.

### System Configuration

The CV-5210 soldering station includes:

- CV Power supply
- CV-H1-AV: Advanced hand-piece switch with integrated LED light\*
- MX-W1AV: TipSaver Workstand\*

Additional system configurations will be available soon.

\*Can be ordered separately.

### **Technical Specifications**

CV-5200 Connection Validation	Power Supply
Ambient Operating Temp.	10 to 40 °C
Max. Enclosure Temp.	55°C
Input Line Voltage	100 - 240 VAC, grounded circuit
Input Line Frequency	50/60 Hz
Rated Power Consumption	125W
Output Power	80W max.
Output Frequency	13.56 MHz
Heating Method	Induction
Display	2.8" Color TFT LCD Display
Resolution	320*240 RGB
Size	2.8" Diagonal
Active Area	43.20 x 57.60 mm
Connections	Single Port
Communications	USB
Power Supply Dim. w x d x h (mm)	121 x 130 x 235
Power Supply Weight (kg)	3.35
Certification / Marking	CE TUV
Tip-to- Ground Potential	<2mV
Tip-to-Ground Resistance	<2ohms
Idle Temperature Stability	1.1°C in still air
Tip Temperature Accuracy	Meets or exceeds IPC J-STD-001 Standard
Hand-piece cable length	L=183cm (72"), burn proof, ESD safe
Hand-piece connectors	
RF Connector	F type power connector
LED Power Connector	6 pin DIN
Operation	2 single port or dynamic dual simultaneous
Firmware upgrade	Via USB port and appropriate software with compatible computer and cables.

# **New Connection Validation Monitoring Software**



### **Introducing the All-New**

### **CV** Monitoring Software

Improve your solder process traceability and create a performance baseline using CV's intelligent cartridges plus CV-5000 Monitor software. Using our Connection Validation patented technology, CV Monitor software allows you to capture solder process information over time for each joint when attached to the communication port.

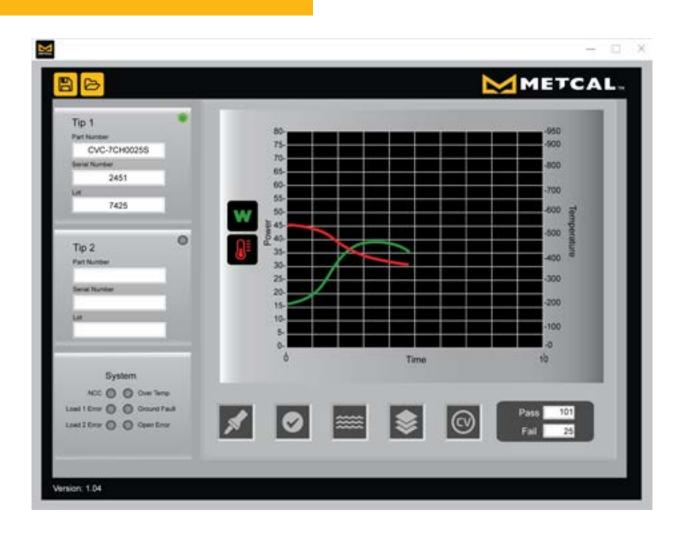
Now that you have a baseline, you can quickly analyze your soldering performance, identify changes in your solder conditions, and make changes to your process. Download the free CV-5000 Monitor software and start monitoring your process.

\*Metcal Exclusive

#### You'll get:

- Power demand
- Tip temperature
- Solder time
- Intermetallic Compound Formation (IMC Formation)\*

Download the free software to get started. www. Metcal.com

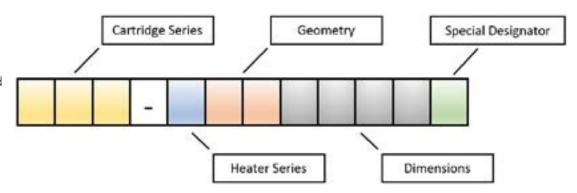


### **Connection Validation™ Soldering Station**



### **New Cartridge Smart Numbering Scheme**

With the introduction of Connection Validation, Metcal is migrating to a new smart numbering convention that is designed to assist the operator or the process engineer in the selection of the correct cartridge for the application.



### **Cartridge & Heater Series Legend**

### Cartridge Series

- CVC Connection Validation Cartridges, Connection Validation enabled
- SMC Surface Mount Cartridges
- New cartridge series to be added soon

Heater Series – represented by the x in the part number.

- 5-500 series heaters
- 6-600 series heaters
- 7-700 series heaters
- 8-800 series heaters
- 9-900 series heaters

#### Geometry

BL	Blade	KN	Knife
BV	Bevel	МН	Mini-Hoof
СН	Chisel	QD	Quad
CN	Conical	sc	Slotted Cylindrical
СР	Hollow Cup	SH	Shield
TN	Tunnel	SL	Slot
HF	Hoof	wv	Wave
НК	Hook	FB	Flat Blade
НР	Hot Plate	vc	V-Groove Chisel
HS	Heat Stake	PC	Pin Connector
LG	Long Groove	SK	Socket

Note: STTC/SMTC cartridges will not work on CV-5200 series systems.

#### **Dimensions**

Four digit numerical value, which represents the key dimension of the geometry.

#### Special Designator

Provides an additional level of identification to the cartridge to better identify any unique attributes

Α	Access	additional length in one axis, >10mm
D	Deep Taper	
Н	High Mass	Similar in design to another tip geometry with increased thermal mass
J	Reach with Taper	additional length >10mm with a change in axis, Taper
L	Long Life	increased tip plating
N	Non-Wetting	1 or more surfaces that are non-wetting
Р	Power	reduced length in one-axis, <6.5mm
Q	Square	Square end feature for Flat Blade geometry
R	Reach	additional length >10mm with a change in axis
S	Standard	
Т	Taper	Taper with Step
U	Round	Round end feature for Flat Blade geometry
V	Concave	
W	Enlarged Wetting Area	
Х	Power & Long Life	reduced length in one-axis, <6.5mm, increased tip plating

Connection Validation™ Soldering Station



# **Cartridge Part Number Cross Reference Table**

Current Part Number	New Part Number	Description
STTC-x46	CVC-xBV6005A	CARTRIDGE, BEVEL, 0.5MM X 14MM LG, 60DEG
STTC-x47P	CVC-xBV6018P	CARTRIDGE, BEVEL, 1.8MM X 6MM LG, 60DEG
STTC-x47	CVC-xBV6018R	CARTRIDGE, BEVEL, 1.8MM X 14MM LG, 70DEG
STTC-x25P	CVC-xCH0010P	CARTRIDGE, CHISEL, 1MM X 6MM LG, 35DEG
STTC-x25	CVC-xCH0010S	CARTRIDGE, CHISEL, 1MM, 30DEG
STTC-x38P	CVC-xCH0014P	CARTRIDGE, CHISEL, 1.4MM X 6MM LG, 35DEG
STTC-x99	CVC-xCH0015R	CARTRIDGE, CHISEL, REACH, 1.4MM X 12MM LG, 30DEG
STTC-x38	CVC-xCH0014S	CARTRIDGE, CHISEL, 1.4MM X 10MM LG, 30DEG
STTC-x42	CVC-xCH0018A	CARTRIDGE, CHISEL, ACCESS, 1.8MM X 15MM LG, 60DEG
STTC-x37LL	CVC-xCH0018L	CARTRIDGE, CHISEL, 1.8MM X 10MM LG, 30DEG, LL
STTC-x37P	CVC-xCH0018P	CARTRIDGE, CHISEL, 1.8MM X 6MM LG, 35DEG
STTC-x98	CVC-xCH0018R	CARTRIDGE, CHISEL, REACH, 1.8MM X 10MM LG, 30DEG
STTC-x37	CVC-xCH0018S	CARTRIDGE, CHISEL, 1.8MM X 10MM LG, 30DEG
STTC-x36P	CVC-xCH0025P	CARTRIDGE, CHISEL, 2.5MM X 6MM LG, 30DEG
STTC-x36	CVC-xCH0025S	CARTRIDGE, CHISEL, 2.5MM X 10MM LG, 30DEG
STTC-x13	CVC-xCH0030S	CARTRIDGE, CHISEL, 3MM X 5MM LG, 90DEG
STTC-x03	CVC-xCH0034S	CARTRIDGE, CHISEL 3MM X 9MM LG
STTC-x65	CVC-xCH0050A	CARTRIDGE, CHISEL, 5MM X 12MM LG, 22DEG
STTC-x17	CVC-xCH0050S	CARTRIDGE, CHISEL, LARGE, 5MM X 8MM LG, 30DEG
STTC-x20	CVC-xCH2238A	CARTRIDGE, CHISEL, 3.8MM X 22MM LG, 12DEG
STTC-x90	CVC-xCN0003A	CARTRIDGE, CONICAL, 0.25MM X 13.5MM LG
STTC-x45P	CVC-xCN0004P	CARTRIDGE, CONICAL, 0.4MM X 9MM LG
STTC-x26	CVC-xCN0004R	CARTRIDGE, CONICAL, REACH, 0.6MM X 8MM LG, 35DEG
STTC-x22	CVC-xCN1404S	CARTRIDGE, CONICAL, 0.4MM X 9MM LG
STTC-x43	CVC-xCN0005A	CARTRIDGE, CONICAL, 0.5MM X 15MM LG
STTC-x44	CVC-xCN0005R	CARTRIDGE, CONICAL, REACH, 0.5MM X 15MM LG, 30DEG
STTC-x11	CVC-xCN0005S	CARTRIDGE, CONICAL, 0.5MM X 5MM LG
STTC-x01	CVC-xCN0010A	CARTRIDGE, CONICAL, 1MM X 13MM LG
STTC-x01P	CVC-xCN0010P	CARTRIDGE, CONICAL, 1MM X 6.5MM LG
STTC-x41	CVC-xCN0013R	CARTRIDGE, CONICAL, REACH, 1.3MM X 22MM LG,30DEG
STTC-x06	CVC-xCN1304A	CARTRIDGE, CONICAL, 1.78MM (0.07 IN)
STTC-x45	CVC-xCN1504A	CARTRIDGE, CONICAL, 0.4MM X 15MM LG
STTC-x40	CVC-xCN1604R	CARTRIDGE, CONICAL, REACH, 0.8MM X 16MM LG, 30DEG
STTC-x07	CVC-xCN1710A	CARTRIDGE, CONICAL, ACCESS, 1MM X 17MM LG
SMTC-x167	SMC-xHF6015S	CARTRIDGE, HOOF, 1.5MM X 16.5MM LG, 60 DEG
SMTC-x147	SMC-xHF6033S	CARTRIDGE, HOOF, 3.3MM X 17MM LG, 60 DEG
SMTC-x172	SMC-xHK0005S	CARTRIDGE, HOOK, LONG, 0.5MM

Note: STTC/SMTC cartridges will not work on CV-5200 series systems.





# **Cartridge Part Number Cross Reference Table**

Old Part Number	New Part Number	Description
STTC-x05	CVC-xBV3018S	CARTRIDGE, BEVEL, 1.78MM, 30DEG
STTC-x15	CVC-xBV3018P	CARTRIDGE, BEVEL, 1.27MM, 30DEG
STTC-x24	CVC-xBV4001S	CARTRIDGE, BEVEL, 1MM, 30DEG
STTC-x35	CVC-xBV6018S	CARTRIDGE, BEVEL, 1.78MM, 30DEG
STTC-x14	CVC-xCH0020S	CARTRIDGE, BEVEL, 2MM, 45DEG
STTC-x31	CVC-xCN0010S	CARTRIDGE, CONICAL, 1MM
STTC-x32	CVC-xCN1002S	CARTRIDGE, CONICAL, 1.78MM
STTC-x02	CVC-xCN1208S	CARTRIDGE, CONICAL, 1.78MM
STTC-x12	CVC-xCN4302S	CARTRIDGE, CONICAL, 2MM
STTC-x16	CVC-xCN4805S	CARTRIDGE, CONICAL, 0.5MM
STTC-x83	CVC-xLG1802A	CARTRIDGE, CONICAL, 2MM
SMTC-x60	SMC-xBL0010S	CARTRIDGE, BLADE, 10MM
SMTC-xBL150	SMC-xBL0015H	CARTRIDGE, HIGH MASS, BLADE 15MM
SMTC-x61	SMC-xBL0016S	CARTRIDGE, BLADE, 15.75MM
SMTC-x62	SMC-xBL0022S	CARTRIDGE, BLADE, 22MM
SMTC-xBL250	SMC-xBL0025H	CARTRIDGE, HIGH MASS, BLADE 25MM
SMTC-xBL350	SMC-xBL0035H	CARTRIDGE, HIGH MASS, BLADE 35MM
SMTC-x184	SMC-xHF0015V	CARTRIDGE, CONCAVE HOOF, 1.5MM
SMTC-x185	SMC-xHF0020V	CARTRIDGE, CONCAVE HOOF, 2MM
SMTC-x186	SMC-xHF0030V	CARTRIDGE, CONCAVE HOOF, 3MM
SMTC-x183	SMC-xHF3025S	CARTRIDGE, HOOF, CONCAVE, 2.5MM, BENT, 30 DEG
SMTC-x175	SMC-xHF6009S	CARTRIDGE, HOOF, 0.89MM, 60 DEG
SMTC-x174	SMC-xHF6011S	CARTRIDGE, HOOF, LONG, 1.1MM, 60 DEG
SMTC-x169	SMC-xHF6020S	CARTRIDGE, HOOF, LONG, 2MM, 60 DEG
SMTC-x170	SMC-xHF6030S	CARTRIDGE, HOOF, LONG, 3MM, 60 DEG
SMTC-x171	SMC-xHK0008S	CARTRIDGE, CONICAL, BENT, 0.76MM
SMTC-x165	SMC-xKN0025S	CARTRIDGE, KNIFE, 2.5MM
SMTC-x161	SMC-xKN0048S	CARTRIDGE, KNIFE, THIN TIN LENGTH, 4.8MM
SMTC-x173	SMC-xKN0048W	CARTRIDGE, KNIFE, WIDE TIN LENGTH, 4.8MM
SMTC-x173P	SMC-xKN0050P	CARTRIDGE, KNIFE, POWER, 5MM
SMTC-x173PLL	SMC-xKN0050X	CARTRIDGE, KNIFE, 5MM

©2017 Metcal, metcal.com 170630-1200-JS