4900-5875 MHz Single Band Antenna

(IEEE 802.11 a/g/n/ac, includes frequencies of Wi-Fi products)



Part Number: 2118326-1

Product Facts

- Small and lightweight PCB antenna assembly.
- RoHS compliant.

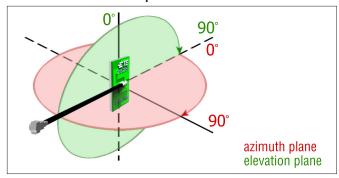
Recommendations

 For best performance follow Mounting Guide and Keep Out Area on next page.

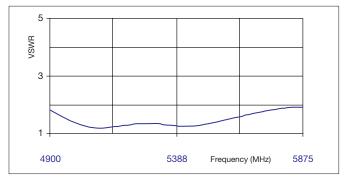
Specifications

Frequency Range (MHz)	4900–5875
Peak Gain	+2.4 dBi
VSWR	< 2.5:1
Polarization	Linear
Azimuth Beamwidth	Omni-directional
Power Handling	3 Watt cw
Feed Point Impedance	50 Ohms unbalanced
Size	15.0 mm x 10.0 mm x 1.0 mm
Weight	1.0 g.
Mounting	Adhesive. See diagram on page 2.
Keep Out Area	See diagram on page 2.
Cable / Connector	120 mm length. 1.13 mm dia. with U.FL connector

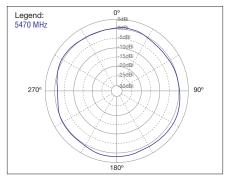
Test Orientation in Free Space



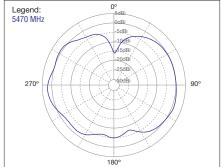
VSWR



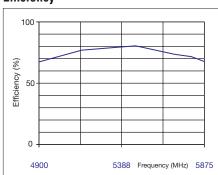
Azimuth



Elevation



Efficiency



www.antenna.te.com

www.te.com

USA: 1-800-522-6752 Canada: 1-905-475-6222 Germany: +49 (0) 6251-133-1999 UK: +44 (0) 800-267666 Netherlands: +31 (0) 73-6246-999 China: +86 (0) 400-820-6015

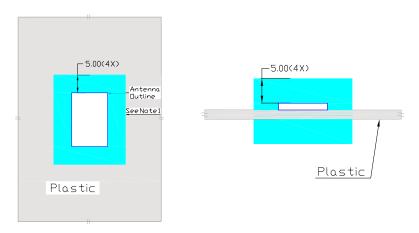


4900-5875 MHz Single Band Antenna

(IEEE 802.11 a/g/n/ac, includes frequencies of Wi-Fi products)

Part Number: 2118326-1

Mounting Guide and Keep Out Area

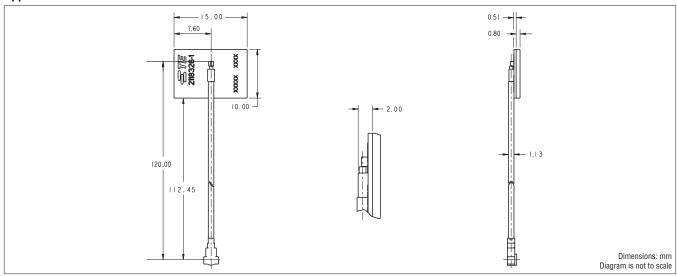


Dimensions: mm Diagram is not to scale

NOTES:

- 1. Antenna designed to be mounted on plastic cover.
- 2. Area in blue above indicates Keep Out Area.
- 3. For more information please call TE.

Approx. Dimensions



© 2014 TE Connectivity family of companies. All Rights Reserved.

1-1773726-7-CSD-PDF-02-14

TE (logo) and TE Connectivity are trademarks.

Wi-Fi is trademark. Other logos, products and company names mentioned herein may be trademarks of their respective owners.

While TE has made every reasonable effort to ensure the accuracy of the information in this catalog, TE does not guarantee that it is error-free, nor does TE make any other representation, warranty or guarantee that the information is accurate, correct, reliable or current. TE reserves the right to make any adjustments to the information contained herein at any time without notice. TE expressly disclaims all implied warranties regarding the information contained herein, including, but not limited to, any implied warranties of merchantability or fitness for a particular purpose. The dimensions in this catalog are for reference purposes only and are subject to change without notice. Specifications are subject to change without notice.

Consult TE for the latest dimensions and design specifications.

9565 Soquel Drive Aptos, CA 95003 (+ 831) 662-1174 www.antenna.te.com

www.antenna.te.com

www.te.com